

IMBOUR GAZIATIE

VOL. LII

No. 9

MAY 1973

SINGLE COPY Rs. 1-25
ANNUAL SUBSCRIPTION Rs. 12

ISSUED MONTHLY BY
THE OFFICE OF THE COMMISSIONER OF LABOUR
AND DIRECTOR OF EMPLOYMENT
GOVERNMENT OF MAHARASHTRA

LABOUR GAZETTE

Started in 1921, the Labour Gazette, issued monthly, is a journal for the use of all interested in obtaining prompt and accurate information on matters specially affecting labour in India and abroad. It contains statistical and other information on consumer price index numbers for working class, industrial disputes, absenteeism, trade unions, industrial relations, cases under labour laws, glimpses of industrial awards, labour legislation, etc. Special articles embodying results of enquiries and research relating to wages, hours of work, unemployment, family budgets, etc., are published from time to time.

Annual subscription for the year Sept. 1972—Aug. 1973 is being accepted at Rs. 12.

THE

THE

An Pro

T.

Pu

AI

All amounts are payable in advance in Bombay, in full, either by M. O. or Cheques/Drafts drawn on Bombay Banks.

ALL CORRESPONDENCE AND REMITTANCES SHOULD BE ADDRESSED TO:

The Commissioner of Labour and Director of Employment, "Commerce Centre", Tardeo, Bombay-34: WB (India).

LABOUR GAZETTE

Advertisement Rates

				•						
Position -			Full	Page	Half Page*					
t osmon		sition		Per one insertion	Per twelve insertions	Per one insertion	Per twelve insertions			
		······································		Rs. P.	Rs. P.	Rs. P.	Rs. P.			
Inside page	• •		••	50.00	540.00	30.00	324.00			
2nd Cover	••	• •	• •	65.00	702.00	•	•			
3rd Cover		• •		60.00	648.00	g	•			
4th Cover	• •	• •	••	75.00	810.00	•	•			

^{*}Advertisements for 1/2 pages in the 2nd, 3rd and 4th covers are not accepted.

Advertisements, which are restricted to commercial and business products and services, banking, printing, publishing, etc., are accepted direct or through

LABOUR S GAZETTE

The "Labour Gazette" is a Journal for the use of all interested in obtaining prompt and accurate information on matters specially affecting labour

180

ors ad user al rs

ıt

vol. LII]	BOMBA	AY, MAY	1973			[No. !
		CONTENT	ΓS			
						Page
THE MONTH IN B	RIEF					1283
THE CURRENT NO	TES					•
Animal Feed Manu	facturing industry-	declared as P	Public Utili	ity Service	• •	1284
Presiding officers of		• •	• •	• •	• •	1284
•	or work-charged E		ts	• •	• •	1284
	ce declared for the			of petroleur	m and	
Petroleum produc		•••	••	•••	• •	1284
Garments for Droug	ght-hit Industrial T	raince's Ges	tur	• •	• •	1284
Labour Camps at R	•	• •	• •	• •		1285
Expert Panel for ne		• •	• •	• •		1285
•	th in the Eastern a	nd Western	Regions	• •	• •	1286
Workless Millions			••	• •	• •	1287
	ays lost, Statc-wise,	due to strik	es and lock	-cuts during	1971	
and 1972.	.,,,,,,,,,,,,,,,,,,,,,,,,,,,,,,,,,,,,,,	• •	• •	• •	•	1288
Strikes in the Public	c Sectors	•••	• •	• •	• •	12 89
ESI Medical Benefi	it ceiling Raised	• •	• •	• •	• •	1289
Public Utility Serv	ice declared in the	month of M	Sarch 1973	• •	••	1289
All India Average	Consumer Price I	ndex Numb	er for Indu	strial Worke	r (on	
) for February 197		• •	• •	• •	1290
•	_			,		
ARTICLES, REPO	RTS, ENQUIRI	ES, ETC		. 1.1		4004
I 130m: Policy and	l Industrial Relation	on by Y. B.	Chavan	• •	• •	1291
NOTIFICATIONS I	UNDER LABOUR	LAWS	L	. ••	• •	1295
IMPORTANCE CIR	RCULARS ORDE	RS ISSUED	BY COM	MISSIONE	R OF	1301
LABOUR	•••	• •	• •	• •	• • •	1301
CONSUMER PRIC	TO TAILDEN ATTRACT	DED FOR V	VORKING	CLASS	•	•
	E INDEX NUM	SER FOR	OREITIC			1302
Bombay	• •	• •	• •			1308
Sholapi.r	• •	• •	• •	••	• •	1314
Nagpur	• •	• •	• •	• • ,		1320
Aurangabad	• •	• •	•••	• •		1328
Nanded	• •	• • .	• •	• •	• •	1337
Jalgaon	• •	• •	. • •	• •		1346
Poona	• •	• •	• •		• •	
R-4123—1						

Consumer Price Index Number for Working Class for certain Industrial Centres in India for February and March 1973.

Index Numbers for Bombay, Sholapur, Jalgaon and Ahmedabad on base shifted to 1944=100.

1	AROUR	INTEL	LIGENCE
			アバクアバイア

Industrial Relation in Maharashtra for the month of February 1973
Industrial Disputes in Maharashtra State for January 1973
Progress of Important Industrial Disputes in Maharashtra during January 197
Absenteeism statistics for the month of February 1973, (Cotton Textile).
Night shifts in Cotton Mills in Bombay City for March 1973
Labour turnover in Cotton Mills in Bombay City for February 1973 .
Working of Workmen's Compensations Act, 1923 in Maharashtra for quarte ending September 1972.
Working of the Trade Unions Act, 1926 in Maharashtra during March 1973.
Working of Employees' State Insurance Scheme during March 1973 (Non Medical side).
Fatal Industrial Accident and Industrial Diseases in Maharashtra during Marc 1973.
Employment Situation in Maharashtra for the month of February 1973
Textile Employment (Decasualisation) Scheme for the month of March 1973

LABOUR LITERATURE

STATISTICS

Employment through Employment Exchange Employment through (Decasualisation) Scheme

Industrial Disputes in Progress in the State during January 1973

Consumer Price Index Number for low paid Employees in Different. Mosussil Centres in Andhra and Madras States for the month of February 1973.

Dearness Allowances for Bombay, Sholapur, Jalgaon, Nagpur and Nanded payable as per Consumers Price Index Number for Working Class.

Statement of Agriculture Wages in Urban Areas during February 1973

Statement of Agriculture Wages in Rural Areas during February 1973

Editor

Shri A. D. DIVEKAR, B.A. (H. Deputy Commissioner of L. Maharashtra, Bombay (Ex-O.)



The Month in Brief

Consumer Price Index Number for Working Class

The Bombay, Sholapur and Nagpur Consumer Price Index Numbers Working Class for the month of March 1973 with the average prices for year 1960 equal to 100 were 212, 240 and 207 respectively. The Jalg Nanded, Poona and Aurangabad Consumer Price Index Numbers for Wor Class for the month of March 1973 with the base year 1961 equal to 100 223, 257, 204 and 250 respectively.

Industrial Disputes

PAOE

1355

1356

1357

1362

1363

1364

1365 1365

1369

1373

1376

1377

1378 1383

1385

1386

1387

1388

1396

1396

1397

cntres

hifted

1973

:)..

rler

ch

During January 1973, there were 80 strikes involving 10,932 work and a time loss of 1,23,371 working days, as compared to 94 disputes December 1972 involving 20,952 workers and the loss of 158,513 m days. Further particulars of industrial disputes are given at pages 1362 to 1 and 1388 to 1395 of this issue.

Absenteeism

During January 1973, the average absenteeism in the textile industry seven important textile centres in the State viz. Bombay City, Nagpur, Sholaj Jalgaon, Nanded, Akola and Aurangabad amounted to 16.23 per cas against 15.05 per cent in January 1973. For further particuse pages 1364 of this issue.

Production of Cotton Yarn, spun and manufacture of cloth

During November 1972, Mills in Bombay City produced a total of 1,41,56,6 Kgs. of yarn, 1,75,000 Kgs. of miscellaneous goods such as blankets, hosi goods and knitted fabrics and packed 25,58,000 metres of cotton goods mix with silk, wool, terene, etc. and packed 9,35,74,000 metres wearable and no wearable cloth and those in Rest of Maharashtra produced 48,80,000 Kgs. yarn, 96,000 Kgs. of miscellaneous goods such as blankets, hosiery and knitt fabrics and packed 2,54,93,000 metres of wearable and non-wearable cloth total production of cotton yarn, miscellaneous goods and mixed with si wool, terene, etc. packing of wearable and non-wearable cloth for the who State of Maharashtra amounted to 1,90,36,000 Kgs., 2,71,000 Kgs., 27,27,000 Kgs., 27,27,27,000 Kgs., 27,27,000 Kgs.

metres and 11,90,67,000 metres respectively. R 4123—1a

1. (Hons.), of Labour, x-Officio).

Current Notes

Animal feed manufacturing Industry declared as Public Utility Servi

The Government of Maharashtra has declared the industry of animal feed manufacturing wherein 20 or more workers are employ a public utility service for the purpose of the Industrial Disputes Act a period of six months.

Presiding officers of Labour courts

The Government of Maharashtra has appointed eight presiding of labour courts to hear and decide all the claims arising out of deduct the wages or delay in the payment of the wages and all matters incouch claims.

The names of areas and officers are: Greater Bombay Shri S. R. Shri S. N. Pathuk, Shri T. S. Bhole, Shri D. V. Shastri and Shri S. D. Judges, Labour Courts, 1st, 2nd, 3rd, 4th and 5th respectively; district Shri P. D. Kulkarni and Shri S. R. Pathak, Judges of Labou 1st and 2nd; and Poona and Haveli talukas of Poona district S Rale, Judge of Labour Court, 2nd.

T.B. concession for work-charged establishments

The Government of Maharashtra has, in supersession of its earlidirected that the rules regarding grant of concessions to the Governvants suffering from tuberculosis should also be made applicable to the employed on work-charged establishments except those who are paid wages and who are employed on a part-time basis.

Public utility service declared for the supplying and distribution of and Petroleun Products

The Government of Maharashtra has declared the industry engage production, supply and distribution of petroleum and petroleum petroleum

Garments for drought-hit Industrial Trainee's Gesture

Garments worth Rs. 2,000 stitched by the students of the Go Industrial Training Workshop, Kurla, were donated in aid of the de and their families, at a get together function held at Kurla on Mor March 1973.

The consignment of clothes was handed over by Shri B. V. Lad, Lab missioner and Director of Employment Exchange to Shri S. B. Patil of State for Rural Development and Labour, who presided over the

as address, Shri Patil complimented the students on their noble gesture scarcity-affected people and also praised the teachers for maintaining l relations with the students.

pressing satisfaction over the progress of the workshop, the Minister hat as many as 6,500 students had been benefited by the training at the hop and many of them had started their own business. The students ging to the low-income group were given free training and that had them in improving their financial condition. Training imparted at the hop was ideal and it would helpbring stability in the students' life and aise their confidence.

se present on the occasion included Shri B. V. Shah, Director, Khandeldustries Limited, Shri Vilas Savant, M.L.A., Shri R.L. Kulkarni of the er Automobiles, Smt. Nila Shankarrao Patil and Smt. Lad.

r camps at rail work

Labour camps will soon come up alongwith the proposed Wani-Chanakha le to accommodate 25,000 workers engaged at the earth work of the rail-project. This decision was taken at a meeting held at Yeotmal on day, 17th March 1973, under the chairmanship of the Collector, D. M. Naik.

work of putting up of hutments for the camps has been assigned to the ings and Communications Department. The meeting also decided to the all arrangements for supply of foodgrains, drinking water, medicines to labour camps.

t Panel for need-based Wage

national wage policy which will ensure to the workers not only the minimum amption in terms of goods and services but a definite share in the growth profits of industrial enterprises has been urged by an expert committee elements.

is minimum wage is to be worked out on the basis of the Commission's and that in the Fifth Plan, the minimum per capita consumption can be met by Rs. 40 a month at October 1972 prices. This compares with Rs. 20 apita a month visualised in the Fourth Plan.

cording to the interim report of the committee headed by Prof. S. cravarty, member of the Planning Commission, the total wage receivable worker should comprise minimum wage, skill differential, compensation exceptional hazards or disadvantages, growth divided, dearness allowance share in profits.

The committee's report relates only to the wage and salary carned organised sector, accounting for 10.7 million but leaving out governous now covered by the Third Pay Commission.

In its subsequent reports it will deal with the employees in the uncertainty and those engaged in agriculture. The committee, which was February for suggesting a policy frame-work for labour for inclusion Fifth Plan, is still continuing its work.

Employment growth in the Eastern and Western Regions

The following statement laid on the Table of the Rajya Sabha by the Labour Minister, Mr. K. V. Raghunathan Reddy, on March 9, 197 the rate of growth of employment in the States of the Eastern and the Region.

Estimates of the growth of employment in the economy as a whole available. Data are, however, available about the percentage gemployment in the organised sector of the economy covering all the ments in the public sector and non-agricultural establishments in the sector employing 10 or more workers.

This information is as follows:

Region State/Union Torritory		Percentage of growth of employmenduring—				
State/Union Territory		1969	-70*	1970-71*	197	
1		2		3		
Eastern Region—					•	
Assam .	•		 0·2	0·2		
Bihar .	•		-0.9	0·4	-	
Orissa .	•		+0.1	+2.1		
West Bengal			+1.8	-0·2	-	
Manipur .	•		+3.3	—0·8	· -	
Tripura .	•	• •	+1.5	+10.8		
Western Region-						
Gujarat			+3.8	+2.9		
Maharashtra	•	• •	+2.3	+6.1	_	
Goa, Daman and Diu		••	@	@	•	
All India Total	· · · · · · · · · · · · · · · · · · ·	••	. +1.8	+2.5	· · · ·	
(R) — Revised	,					

(R) — Revised.

*- Year ended March of each year.

†— Relates to the composite State of Assam including Megha

Workless Millions

"What do you do for a living?" A question to which vast numbers of people in the world cannot find an answer. Tens of millions who have no job now, or who have never had the chance to work. Hundreds of millions more who do some work, but not enough to feed, cloth and house themselves or their families adequately.

The problem of eployment is everywhere, but it is most acute in the large developing regions of the world: Africa, Asia, Latin America. The great majority of the people in these regions live in the countryside where life for vast numbers is a question of bare survival. Many migrate to the cities and town in search of jobs, a better life, but there is not enough work of any kind—even the most unskilled—to go round. They join the slum dwellers, packed into areas they are exposed to every risk of mulnutrition, disease, crime, violence.

The world is faced with the urgent problem of creating productive work for millions in all parts of the world: men and women looking for work on the plains of southern Asia, the savannah of West Africa, the plateau of the Andes in Indian steel mills and Nigerian textile plants.... on highway, housing and construction projects in Egypt, Malaysia, Colombia on the docks of Kingston and Djakarta.

Yet there are enormous obstacles to be overcome. In some countries, peasants remain underemployed and helplessly poor because they have little or no land, while some big proprietors leave vast tracts uncultivated. In other countries, holdings are so small that it is beyond the financial and technical grasp of the farmers to use modern methods of cultivation and so raise production.

In industry the developing countries have often adopted too uncritically the technology of the developed. The result, "modern", "labour-saving" production when in many cases the same work could have been done just as well with less machinery and more labour.

Existing trading systems put some formidable obstacles in the way of creation more jobs in developing countries. If barriers to their exports could be brought down, if world trade mechanisms defended them better against fluctuations of prices for their products, they would more easily reach their employment goals, with new work possibilities as both an aim and instrument of continuing economic and social progress. The creation of work in the developing countries would raise their purchasing power. The resulting enlarged international markets for the products of the developed countries would in turn increase their employment.

To help governments to find the answers to the extraordinary problems they face in the gathering crisis of employment, the International Labour Organisation has launched the World Employment Programme. Since the ILO's foundation over 50 years ago one of its primary responsibilities has been to help prevent unemployment. This has been the focus of much of its work, whether in research, in the setting of international labour standards, or in projects requested by its member governments to help promote training and full employment.

The World Employment Programme gives a new and stronger emphasis to this work bringing direct aid to governments in the development of their

comployment strategies. It is an employment programme because productive work offers the only road to a better life for the vast majority of humankind. It is a world programme because it deals with problems which affect all countries, and because its major thrust in Africa, Asia and Latin America cannot succeed without the help of the economically advanced nations. Their efforts can be channelled through the ILO and other international organisations which give support to the World Employment Programme, or through their own technical assistance programmes and trade policies.

Under the World Employment Programme, the ILO cannot itself provide jobs for people or create the opportunities for self-employment. It can and does trigger and backstop national action. It gives practical assistance to countries in selecting employment policies designed to lead to more work in industry, rural development, public works and other schemes, to choose the technologies and the training programmes which will use human resources to the full in achieving economic and social programmes.

Number of man-days lost, statewise, due to strikes and Lock-outs during 1971 and 1972

		-		·
Serial No.	State/Union Territory		1971	1972*
1	Andhra Pradesh		383,006	114,947
2	Assam		65,910	27,411
3	Bihar		1,360,508	888,920
4	Gujarat		143,006	298,633
5	Haryana		101,909	78,051
6	Himachal Pradesh		89,987	103
7	Jammu & Kashmir		406	15,881
8	Kerala		3,132,462	2,151,702
9	Madhya Pradesh		399,513	587,055
10	Maharashtra	• •	2,178,314	3,421,154
11	Mysore		678,446	702,739
12	Orissa		137,536	68,301
13	Punjab		159,084	22,955
14	Rajasthan		193,327	202,448
15	Tamil Nadu		1,903,316	3,925,145
16	Uttar Pradesh		799,533	379,120
17	West Bengal		4,445,220	4,594,023
18	Andaman & Nicobar Islands		3,429	468
19	Chandigarh		1,190	••••
20	Goa, Daman & Diu		4,871	14,126
21	Delhi		309,762	60,218
22	Manipur		207,702	• • • • •
23	Pondicherry		• • • •	327,957
24	Тгірига	• •	54,982	39,987.
	Total		16 545 606	17 021 344

Total

6 545 636 17 921.34

Strike in the Public Sector

ctive kind.

tries,

ceed

n be

give

lical

vide

and

to

in

the

to

Answering a question in the Lak Sabha on March 15, 1973, the Union Labour Minister, Mr. K. V. Raghunathan Reddy, stated that the number of strikes in the public sector was 382 in 1969, 440 in 1970, 382 in 1971 and 476 in 1972. The number of man-days lost thereby was 1.3 million in 1969, 1.9 million in 1970, 2.0 million in 1971 and 2.5 million in 1972.

ESI Medical Benefit Ceiling Raised

Speaking at the meeting of the Employees' State Insurance Corporation at New Delhi on March 17, 1973, the Union Labour Minister, Mr. K. V. Ragunathan Reddy, announced an increase in the ceiling on annual expenditure on medical benefits to workers under the ESI Scheme. He said that with effect from April 1, 1973, the ceiling would go up from Rs. 56 to Rs. 63 in the case of "restricted" medical care, from Rs. 60 to Rs. 67 in the case of "expanded" medical care, and from Rs. 70 to Rs. 80 per capita for "full" medical care including hospitalisation. This increase he said, would help to improve the quality of medical care under the ESI Scheme.

PUBLIC UTILITY SERVICE DECLARED IN THE MONTH OF MARCH 1973

The following undertakings have been declared as the Public Utility Services under the provisions of the Industrial Disputes Act 1947 for the period indicated against them.

Serial No.	Name of the Undertaking	Period	No. and date of the notification of M. G. G. in which published.		
1	(i) Concerns manufacturing bread and biscuits and employing 20 or more workmen.	Six months from 20th March 1973.			
	(ii) Dairies employing 20 or mere workmen.	Do.	Do.		
2	The Industry engaged in the fresh yeast manufacturing wherein 20 or more workmen are employed.	from the date	LAB-II dat d 27th February 1973 published		

All India Average Consumer Price Index Number for Industrial Workers (on base: 1960=100) for February 1973.

The all India Average Consumer Price Index Number for Industrial Workers (General) on base: 1960=100 for February 1973 is 213...... (Two hundred and thirteen) as compared to 210 in January 1973. The Index Number for February 1973 on base: 1949=100 derived from the 1960 based index works out to 259

Articles, Reports, Enquiries, etc

(The views expressed in signed Articles appearing in this section carry weight in an much as they are expressed by the persons who know their subjects well. They, however, do not necessarily reflect the views of Government.

All rights concerning these Articles are reserved.

INCOME POLICY AND INDUSTRIAL RELATIONS

RY

Y. B. CHAWAN*

All over the world it has long since been recognised that the determination of income distribution cannot be left entirely to the free play of market forces. Thus every modern State has tried to influence the pattern of income distribution through fiscal measures. There is, however, a growing feeling all over the world that these traditional measures are inadequate and must be supplemented by the pursuit of an active incomes policy. An incomes policy represents an attempt on the part of the State to ensure that the growth of money incomes of various sections of society is in conformity with wider national priorities.

In socialist economies of Eastern Europe incomes policies form an integral part of the overall development strategy to influence the rate of savings and investment. Even in countries traditionally wedded to private enterprise' there have recently been major attempts to formulate and implement incomes policies. Indeed it seems to have become a part of new orthodoxy in economic thinking in Western countries that a viable incomes policy is an essential instrument for reconciling full employment, a high rate of economic growth, a stable price level and a viable balance of payments. It has been realised that a free for-all in income determination, whereby those who are strong enough to bargain for higher incomes get the largest size of the national cake, will result in a pattern of income distribution which is neither equitable nor conducive to maintaining economic stability. If money incomes continue to rise persistently at rates unrelated to the growth of real national product, there will be a strong built-in pressure towards inflation, which in turn is likely to bring about arbitrary shifts in income distribution. An incomes policy is thus regarded as an important means of bringing an element of rationality in determining the share of various sections in the national product.

In our own country an equitable distribution of incomes and wealth is an essential objective of our social and economic policy. In the last 25 years we have tried to achieve this objective, through fiscal measures, price controls, as well as through institutional reforms like ceilings on ownership of land, fixation of fair rents as well as through fixation of minimum wages. The growth of public sector which is designed to socialise surpluses available with individual enterprises also forms part of an overall strategy in combine growth

*Shri V D Ci Pines Minister Government of India, New Delhi.

with greater social justice. I believe these measures have helped to reduce harslyness of poverty that prevails in our country. However, it would be not pretend that we have found an adequate solution to the problem of reducing allities in income and wealth. One can hardly deny that in some inequalities in income and wealth have grown over time. The rich have to become richer while the proc have remained poor. In part, this is due to fact that because of historic inequities, growth potentialities in our ecor are highly unevenly distributed and this has affected the ability of the we sections of our society to benefit fully from the fruits of economic development.

It is obvious that the twin problems of poverty and inequalities requesherent overall comomic strategy. An incomes policy has necessarifit into this overall strategy. To be meaningful, an incomes policy must enus to readmeile similaneously the requirements of accelerated growth a fairer distribution of income and wealth. Both of these objectives are estal because it is only in the context of an expanding economy that meaning solutions to the problem of India's poverty can be found. At the same it is no less obvious that if the fruits of economic growth are not evenly douted the social and political stability of our federal polity will be serie threatened.

While the concept of an incomes policy has lot of attractions, we have many precedents to guide us. It is an extremely complex subject and nature shall have to move rather cautiously after a careful examination of relevant factors. The remarks that I am going to make on this subject essentially in the nature of loud thinking on my part and they are mean raise certain issues which I hope will be discussed at this Seminar.

In formulating an incomes policy, it is essential to remember the characters of our economy. As is wellknown, wage employment constitutes a small part of total incomes generated in this country. One has also to note of very considerable differences in productivity in the small indusector and in the rest of the economy. We must also not lose sight of widespread prevalence of unemployment and under-employment in the countries means that an incomes policy which a ims at a fair distribution of income in the industrial sector, between wages and profits, must also pay attention the task of raising incomes to a minimum level in the non-industrial sector, the economy. Thus in determining the fairness of distribution of incomes to a minimum level in the non-industrial sector the economy. Thus in determining the fairness of distribution of incomes wage earners and profit earners in the industrial sector, whether in private sector or in the public sector, we must not forget those milliounderemployed and unemployed, who are making out a miserable exist Given the dimensions of poverty in this country, the entire benefits of increase.

duce the be futile educing ne ways e tended e to the conomy

weaker

pment.

quite a arily to enable th and e essenningful e time,

/ distri-

riously

ive not turally cf all ect are eant to

looked stitute is well ections

acteris only o take ustrial of the

untry. comes ion to tor of ncome in the. ons of Lance.

productivity in the industrial sector must not be distributed only among those directly participating in the industrial activity. We cannot hope to remove poverty if at least a part of the benefits of high productivity in the industrial sector are not available for the benefit of the entire community. Thus in assessing claims for higher incomes whether in the form of higher wages higher salaries or higher profits, we must not lose sight of the basic realities of the Indian situation.

It goes without saying that industrial wage earners are entitled to a minimum level of income which is necessary to maintain reasonable standards of efficiency It is also obvious that the workers of an industry must share in the fruits o progress. A wage rate which remains fixed for ever cannot evoke adequat response or provide adequate incentive for increased productive effort. How ever, in an economy where there is large scale unemployment and the necessit to raise the rate of investment is paramount, organised industry must lear to share the fruits of progress with the rest of the society either in th form of lower prices or in a form of contributing to higher rates of investment.

While there is a good case for the State to laydown broad guideliness for the regulation of wages and profits, an incomes policy is not a substitute fo collective bargaining. Within the broad guideliness that are acceptable all sections of the community, there must be adequate scope for the process of collective bargaining to influence the workers' emoluments and conditions work. I am convinced that a healthy trade union movement is essential for the survival of a democratic society. However, a healthy trade union moveme cannot flourish if trade unions cannot influence the conditions of work or t emoluments that workers must receive. An incomes policy must thus not looked upon as an attempt to supplant trade unions. By its very nature, incomes policy cannot succeed if it does not have the willing support of t organised working class. Workers and their representatives must have a fi say in laying down the norms for an incomes policy. Thus an incomes policy must be so conceived as to enable trade unions to continue to perform the essential functions, though they must do so in the full awareness of the wice implications of their wage claims for the rest of the economy. While it wou not be fair to say that wage claims have been a major cause of inflations pressures in this economy, it is no doubt true that demand for higher was unrelated to the economy's capacity to pay them can neither benefit i

same time facilitates in the stabilisation of the price level. There is often a tendency to look upon incomes policy in terms of men a wages policy. I am convinced that unless an incomes policy is formula in terms of a policy for all major categories of incomes, including profits a rents, its success will be in doubt. The fairness of a wages policy is not like

economy nor the workers. It can only strengthen the vicious circle of way

in the implementation of an incomes policy which is both equitable and at

Thus the organised working class has no less a vested inter

LABOUR GAZETTE-MAY 1973

level of non-wage incomes in also sought to be kept at a realevel.

1294

It is obvious that for the success of an incomes policy, the State, the emand the workers must make due contribution. It would be wrong to t incomes policy exclusively in terms of wage policy or a wages policy in of a cut in real wage rate. What is involved however is a certain mean regulation of the rate of growth of consumption of those who are fully emwhether they be workers or profit earner, in the interest of those who are employed or unemployed. Interpretted this way an incomes policy an important element or overall development strategy.

While the basic idea of an incomes policy is now widely accepted, the still vital difference of opinion among employers, trade unions and scientist about the mode of operating a viable incomes policy. I am, the very happy that the Sri Ram Centre for Industrial Relations has organis Seminar. The problems that you are discussing have great practical relations sure that the results of your deliberations will be highly useful in clathe many basic issues which remain to be resolved before we can heffective incomes policy. I have, therefore, great pleasure in inaugurat Seminar. I wish you all success in your deliberations."

(Courtesy: Indian work

5 --- BM2---

Notifications Under Labour Laws

Factories Act, 1948.

I

The Government of Maharashtra has, in respect of the Fish Canning Factories Freezing and Fish Canning Factories in the state of Maharashtra, varied the Limits laid down in clause (6) of the sub-section (1). So that no woman shall be employed in any such factory expect between the hours of 6-00 p.m. and 10-00 p.m. during the period of six months from 20th March 1973.

(Government notification, Industries and Labour Department No. FAC. 1666/155218-Lab-III-B, dated 20th March 1973 published in *Maharashtra Government Gazette*, Part I-L, dated 29th March 1973 at page No. 2681).

II

The Government of Maharashtra has, appointed the Inspectors for the purpose of the Act for the local areas, specified the authority to which the inspectors shall be officially, sub-ordinate and declared to whom prescribed notices in respect of the factories situated in their areas shall be sent respectively mentioned against them as follows:—

Schedule

Name of the Inspector	Local area	The authority to which the Inspector shall be officially sub-ordinate.	To whom prescribed notices in respect of the factories situated in their areas shall be sent.								
Shri K. N. Parekh	Greater Bombay and districts of Thana and Kolaba.	Factories, Bombay.	Chief Inspector of Eactories, Bombay.								
Shri B. L. Bokil	Do.	Do.	Dy. Chief Inspector of Factories, Bombay.								
Shri D. S. Chavan	Do.	Dy. Chief Inspector of Factories, Bombay.	••••								
Shri N. N. Pupalwar	Poona, Satara, Ahm e d n a g a r, Nasik, Dhulia, Jalgaon, Sangli, Kolhapur, Shola- pur and Ratna- giri districts.	Dy. Chief Inspector of Factories, Poona.	••••								
Shri V. K. Shrivastav	Do.	Do.	• • •								
Shri V. U. Modne		Do.									

[Government notifications Industries and Labour Department No. FDE. 1272/160707(i) to (vi)-Lab-III-B, dated 26th March 1973 published in Maharashtra Government Gazette, Part I-L, dated 12th April 1973 at pages Nos. 3196 to 3199].

Workmen's compensation Act, 1923.

The Government of Maharashtra has, appointed Shri S. N. Pathak, Judge, Labour Court, Akola, to be the Commissioner for workmen's compensation, for the Akola Disrict in the place of the Civil Judge (Senior Division), Akola and for that purpose the Government has amended the notification Labour and Social Welfare Department No. SRO.1057/5329-(v)-III, dated the 24th March 1959 by substituting for entry No. 4 in the schedule to the notification as follows, namely:—

In the Schedule to the said notification, for entry 4, the following shall be substituted, namely:—

- "4. Shri S. N. Pathak, Judge, Labour The Akola District." Court, Akola.
- 2. Nothing in this notification shall affect any part-heard cases pending immediately before issue of this notification on the file of the Commissioner forWorkmen's Compensation namely, the Civil Judge, Senior Division, Akola and those part-heard cases shall be disposed of by that Commissioner as if this notification had not been issued.

(Government notification, Industries and Labour Department No. MWA. 1571/159339. Lab-III-B, dated 16th March 1973 published in *Maharashtra Government Gazette*, Part I-I dated 29th March 1972 at pages 2685-86).

Minimum Wages Act, 1948.

Government of Maharashtra, after giving notice of its intention so to do as required to the section 27 of the Act, has added the employments (1) "37 Employment in Cloth dyein and/or cloth printing" and (2) "39 Employment in the establishment of Attorney of the High Court of Judicature of Bombay to Part I of the Schedule to the Act for in respect which it is of the opinion that minimum rates of wages should be fixed under the Act.

(Government notification, Industries and Labour Department Nos. MWA. 6271/12638 Lab-III-A and MWA. 6271/135812/Lab-III-A, dated 7th March 1973 published in Maharasht Government Gazette, Part I-L, dated 29 March 1973 at page No. 2727).

Employee's Provident Funds and Family Pensions Fund Act, 1952 (19 of 1952)

The Government of India, has appointed Shri C. S. Bhagwani to be an Inspector for the whole of the state of Maharashtra for the purpose of the Act and of any scheme fram thereunder in relation to any establishment belonging to, or under control of the Central Government or in relation to any establishment connected with a Railway Company, major Port, a Mine or any oilfield or a controlled industry or in relation to an establishment having Departments or Branches in more than one state.

(Government Notification, Industries and Labour Department No.EPF. 1673/157938-Lab dated 13th March 1973 published in *Maharashtra Government Gazette*, Part I. L., dated 2 March 1973 at page 2674).

Industrial Employment (Standing Orders) Act, 1946,

T

The Government of Maharashtra has appointed the Deputy Commissioner of Labour Nagpur in place of the Assistant Commissioner of Labour, Aurangabad to perform all functions of a certifying officer under the Act, on the Nagpur and Aurangabad Division and for that purpose the Government has amended the notification Industrial and Lab Department No. IEA.1067/97211-Lab-I, dated 28th July 1967 by substituting for clause the notification as follows:—

"(b) the Deputy Commissioner of Labour, Nagpur in the Nagpur and Auranga Division (Government notification, Industries and Labour Department No. IEA. 10 126874-Lab-I, dated 2nd March 1973, published in Maharashtra Government Gazette Part dated 29th March 1973 at page 2677).

Industrial Employment (Standing orders) Act, 1946.

II

The Government of Maharashtra has appointed Shri G. K. Dhutia, Dy. Commissioner of Labour, Bombay, to perform all the functions of a certifying officer under the Act.

(Government notification, Industries and Labour Department No.IEA. 2173/161837-Lab-I, dated 15th March 1973 published in Majara:htra Government Gazette, Part I-L., dated 29th March 1973 at page 2749).

Bombay Industrial Relations Act, 1946.

]

The Government of Maharashtra under section 9 of the Act has constituted a Labour Court at Sholapur, having Jurisdiction in the said Local areas and also appointed Shri A. R. Walawalkar (having the prescribed qualifications) to preside over the said Labour Court, Sholapur, and for that purpose amended the notifications as follows, namely:—

- (1) Constitutes a Labour Court at Sholapur, having jurisdiction in the said local areas, and
- (2) Appoints Shri A. R. Walawalkar (having the prescribed qualifications) to preside over the said Labour Court, Sholapur, and for that purpose amends the said Notification as follows, namely:—

In the schedule to the Notification—

- (1) in column 1, after entry "(viii) Second Labour Court, Poona", the following entry shall be added, namely:—
 - "(ix) Labour Court, Sholapur" and
- (2) in column 3, after entry "(viii) Shri B. M. Rale," the following entry shall be added, namely:—
 - "(ix) Shri A. R. Walawalkar".

(Government notification, Industries and Labour Department No. BIR. 2733/161315-Lab-I, dated 8th March 1973 published in *Maharashtra Government Gazette*, Part I-L., dated 29th March 1973 at page 2738).

T

The Government of Maharashtra has conferred and imposed on Shri G. K. Dhutia, Deputy Commissioner of Labour, Bombay all the powers and duties of the Commissioner of Labour, under chapter VII of the Act generally for the whole of the State of Maharashtra.

(Government notification, Industries and Labour Department No. BIR. 1073/161837-Lab-I, dated 15th March 1973 published in *Maharashtra Government Gazette*, Part I. L., dated 29th March 1973 at pages 2749).

Industrial Disputes Act, 1947.

T

The Government of Maharashtra has specified for the purposes of the sub-section (2) the Labour Court, Sholapur, in the areas within the limits of Sholapur, Bhir, Osmanabad, Nanded and Parbhani Districts and has also appointed Shri A. R. Walawalkar, Civil Judge, Senior Division, Sangli as the presiding Officer thereof being a person who is qualified for appointment as Presiding Officer of a Labour Court.

(Government notification, Industries and labour department No. IDA. 1173-Lab-II, dated 8th March 1973, published in *Maharashtra Government Gazette*, Part I-L., dated 29th March 1973 at page No. 2737).

4123-2

ediately isation, isposed

ur Count, ict in the

ment has 29-(v)-III, tification

stituted

59339. rt I-L.

ed by lyeing of the ect of

5388shtra

the med tral , a ent

9:I, 9th

ir, he ns ur in

d 2/ Industrial Disputes Act, 1947—contd.

II

The Government of Maharashtra has amended the First schedule to the Act as for namely:—

- "In the First Schedule to the said Act," the following shall be added at the end name
- "Animal feed manufacturing."

(Government notification, Industries and Labour Department No. IDA. 1773-Lab-l dated 21st March 1973 published in *Maharashtra Government Gazette*, Part I-L., dated March 1973 at page 2765).

Trade Unions Act, 1926.

The Government of Maharashtra has appointed Shri G. K. Dhutia, Deputy Commissi of Labour (Administration), Bombay, as the Registrar of Trade Unions for the Stat Maharashtra.

(Government notification, Industries and Labour Department No. TUA. 1172/163986-III(B), dated 21st March 1973 published in Maharashtra Government Gazette, Part I-L., c 29th March 1973 at page 2765.)

Bombay Shops and Establishments Act, 1948.

Pravisions of the Act

.

Government of Maharashtra has suspended in respect of the Shops selling Books operation of the Provisions of the Act and subject to conditions specified in the follo Schedule in the State of Maharashtra from 20th June to 20th July 1973 both days included.

Schedule

Condition

Frovisions of the Act		Condition				
1		2				
Section 11(1)(a) and section 14		No shop shall on any day be closed later than I p.m. If any employee is required to in excess of the limit of hours of work specific section 63 of the said Act, he shall be ent in respect of overtime work (which shall be in the prescribed register) to wages at the prescribed in sub-section (1) of the said section				
Section 16	••	The spread over shall not exceed fourteen how any day.				
Section 18	••	Every employee shall on account of the loss prescribed weekly holidays be granted (i) enumber of holidays in exchange after 20th 1973 and (ii) wages for the work done on holidays at the rate not less than the rate wages prescribed for overtime work in sub-sec (1) of section 63 of the said Act.				

[Government notification, Industries and Labour Department No. P. 7373/152206-(Lab-III-A, dated 13th March 1973 published in *Maharashtra Government Gazette*, Part dated 29th March 1973 at pages Nos. 2678-79.]



Bombay Shops and Establishments Act, 1948—contd.

П

Government of Maharashtra has amended schedule II to the Act and added after entry No. 168 the following namely:—

"169. Punching Section of Massrs. Houchst Pharmaceuticals Limited, Bombay.

- of Section 13 (1), subject to the conditions that—

 (i) the Computer shall be used only as a management-aid to help decision making in the areas
 which cannot properly be serviced by manual
 method. It should not be used for information oriented jobs such as pay-roll, financial
 accounting, share accounting, billing, etc.
 - (ii) there shall be no displacement of any employee whatsoever in any section or offices of the Company on account of utilisation of the Computer system; and
 - (iii) the working of the Punching Section and utilisation of computer shall be open to the inspection of officers of the Commissioner of Labour, who will have the right to scrutinise and satisfy themselves from time to time, whether the above conditions are adhered to by the Company."

(Government notification, Industries and Labour Department No. BSE. 1471/158918-Lab-III-A dated 16th March 1973 published in M. G. G., Part I-L. dated 29th March 1973 at page 2680).

III -

The Government of Maharashtra has suspended the operations of the provision of section 18 of the Act in respect of the employees employed in Messrs. Uni-Distributors Pvt. Ltd., Jogeshwari (west), Bombay, for the period and subject to the condition that every employees shall on account of the loss of the fixed weekly holidays be granted holidays on the day specified in the following schedule.

SCHEDULE

Period Occasion
1 2

- 1. Week en ling 7th April 1973
- .. Gudi Padva (4th April, 1973).
- 2. Week en ling 18th August 1973
- .. Independence Day (15th August 1973).
- 3. Week ending 13th October 1973
- .. Dassara (6th October 1973).
- 4. Week ending 3rd November 1973
- .. Diwali (25th, 26th and 27th October 1973).

(Government notification, Industries and Labour Department No. BSE. 2073/154905-Lab-III-A dated 21st March 1973 published in Maharashtra Government Gazette, Part I-L., dated 29th March 1973 at page No. 2687).

R 4123-20

nely:_

tollo_{M2}

-III(i), d 29th

sioner ite of

-Labdated

, the wing sive.

)-00 ork

ted ted ato 63.

in

fied

he ual

oly ch of

i)-.., 1300

LABOUR GAZETTE-MAY 1973

Bombay Shops and Establishments Act, 1948-cond

IV

The Government of Maharashtra has directed (1) that all the provisions of the Acts come into force in the Islampur Municipal area with effect from 1st day of April, 1973 and that the Provisions of the Payment of Wages Act, 1936 (IV of 1936) shall, subject to the Pasions of sub-section (2) of the section 38 and with effect from the 1st April, 1973, also a to all the establishments in Islampur Municipal area in the Sangli District to which the Act shall apply with effect from 1st day of April 1973. (Government notification, Indus and Labour Department No. BSE, 2172/160908/Lab-III-A, dated 16th March 1973 publi in Maharashtra Government Gazette, Part I-L., dated 29th March 1973 at page 2750).

ν

The Government of Maharashtra has amended Schedule II to the Act, and added to it more entry after entry No. 169 namely: --

"170 Exchange Bureau of the State Bank of India at Taj Intercontimenta Hotel, Bombay.

Section

(Government notification, Industries and Labour Department No. BSE, 1472/159 Lab-III-A, dated 23rd March 1973 published in Maharushtra Government Gazette, Part dated 12th April 1973 at page 3203).



of the Actshal ril, 1973 and (2) ect to the Provi 973, also appy which the said tion, Industria 1973 published 2750).

added to it ore

Section 13"

i 472/159667/ este, Part I-L,

Important Circulars, Orders, issued by the Commissioner of Labour, Bombay

Order

Office of the Commissioner of Labour and Director of Employment, Commerce Centre, Tardeo. Bombay-400034, No. CL/EST/1072/2660/E, 17th March 1973¹—Shri.T. R. Bhagwat, Deputy Commissioner of Labour (Administration), Bombay, is deputed to the Cotton Markets and Shops Board for Greater Bombay and Cloth Markets and Shops Board for Greater Bombay for appointment as Chairman of the two Boards on full time basis, with effect from 8th Marh 1973 (F.N.). The terms and conditions of his deputation are those mentioned in the Annexure to Government Resolution, Industries and Labour Department, No. UWA.1769/C-1187/LAB-IV, dated 8th March 1973.

2. Shri G. K. Dhutia has been posted as Deputy Commissioner of Labour (Administration), Bombay, with effect from 8th March 1973 (F.N.) vice Shri T. R. Bhagwat.

BOMBAY INDUSTRIAL RELATIONS ACT, 1946

Office of the Commissioner of Labour and Director of Employment, Bombay No. CL/BIR/J/ENF/56/73, 20th March 1973²—In exercise of the powers conferred by sub-section (1) of section 6 of the Bombay Industrial Relations Act, 1946 (Bom. XI of 1947), read with Goverment Notification, Industries and Labour Department, No. BIR-1055(a)/106349-Lab-I, dated 13th September 1965 and in supersession of all previous notifications issued in this behalf, the Commissioner of Labour hereby appoints Shri G. K. Dhutia, Deputy Commissioner of Labour, Bombay, to be the Chief Conciliator under the Act, for the whole of the State of Maharashtra.

^{1.2} M.G.G., Part I-L, dated 29th March 1973 at Page No. 2691.

Consumer Price Index Number for Working Class for March 1973

BOMBAY*

212-A rise of 4 points

In March 1973, the Consumer Price Index Numbers for Working Class (New Series) for the Bombay Centre with base: January to December 1960 equal to 100 was 212 being 4 points higher than that in the preceding month. The index relates to the standard of life ascertained during the year 1958-59, family living survey at the Bombay Centre.

(a

The index number for the food group increased by 6 points to 233 due to a rise in the average prices of rice, bajra, arhardal, gramdal, moongdal, masurdal, coconut oil, groundnut oil, milk, curd, ghee, turmeric, chillies, green garlic, coconut, kalimiri, zeera, sugar, tealeaf, bhajia, jalebi, cold drinks, and a rise in the sub-group of vegetables and fruits.

The index number for the pan, supari, tobacco, etc. group increased by 3 points to 228 due to a rise in the average prices of panleaf, katha and cigarettes.

The index number for the clothing, bedding and footwear group increased by 2 points to 198 due to a rise in the average prices of dhoti, saree, shirting, longcloth, trouser cloth, mulmul, markin, bush-shirt, fullpant and vest.

The index numbers for the fuel and light, the miscellaneous groups and housing remained stationary at 208, 173 and 118 respectively.

CONSUMER PRICE INDEX NUMBERS (NEW SERIES) FOR WORKING CLASS FOR BOMBAY CITY

(Average price for the calendar year 1960=100)

		Weight	Group Index Number		
	Group	to the total expenditure	February 1973	March 1973	
I-A. I-B. II. III. IV. V.	Food Pan, Supari, Tobacco, etc. Fuel and Light Housing Clothing, Bedding and Footwear Miscellaneous	•••	57·1 4·9 5·0 4·6 9·4 19·0	227 225 208 118 196 173	233 228 208 118 198 173
	Total		100.0		
	Consumer Price Index Number	• •		208	212

*Details regarding the scope and method of compilation of the index will be found on

LABOUR GAZETTE-MAY 1973

Articles	Unit of quantity	Weight propor- ti onal to	Price pe	r unit of q	uantity	Index	number
Aniesz	quantity	total ex-	Year ended December 1960	Feb. 1973	March 1973	Feb. 1973	March. 1973
1	2	3	4	5	6	7	8
I-A. Food—			Rs. P.	Rs. P.	Rs. P.		
(a) Cereals and Cereal Products—							
(1) Rice (2) Wheat (3) Jawar	kg	59·23 25·05 9·42	0·70 0·41	1·29 0·90	1·32 0·90	184 220	189 220
(4) Bajra		3.22	0.53	1.47	1.67	267	304
(6) Grinding charges	125 g 3 kg	0·92 2·16	0·12 0·09	0·33 0·21	0·33 0·21	275 233	275 233
Total	 	100.00					
Sub-group Index I-A (a)						205	213
(b) Pulses and pulse Pro- ducts—							
(1) Arbar dal (2) Gram dal	kg	63.78	0.78	2.41	2.64	309	338
(3) Moong dal	"	12·99 12·21	0.50	1·95 3·31	2·10 3·43	325 368	350 381
(4) Masur dal (5) Urid dal	••	7·87 3·15	0·78 0·88	2·02 3·26	2·03 3·23	259 370	260 367
Total .		100.00					
Sub-const. In T. 102				Ì	}	216	240
Sub-group Index I-A (b)						316	340
(c) Oils and Fats—					_		
(1) Coconut oil (2) Groundnut Oil		9·55 7 1·05	1·36 1·00	3·77 2·96	3·97 3·10	277 296	292 310
(3) Vanaspati (loose)	500 g.	19.40	1 · 75	3•73	3.73	213	213
Total		100.00					
Sub-group Index I-A (c)				•	ŀ	278	289
					ľ		
(d) Meat, Fish and Eggs-		:			2.50	251	242
(1) Gont's Ment (2) Fish fresh—	500 g	52-54	1.48	3.71	3 · 59	251	243
(I) Bun:blows	Dozen	38-41	0·44 1·23	3·12}	3.22}	254	262
(3) Fish dry Bombil (4) Eggs	Each Dozen	3·97	0·25 1·93	0·62 4·16	0.63 3.71	248 216	252 192
(1) 4861	••	5·0 8					İ
İ						j	

		Unit of	Weight	Pri	ice per unit of	of	Index	number
Articlos 1		Unit of quantity		Year ended December 1960 4		March 1973 6	Feb. 1973 7	March 1973 8
(e) Milk and Milk	Pro-			Rs. P.	Rs. P.	Rs. P.		
(1) Milk— (1) Milk— (1) Puro (1) Antoy (2) Curd (3) Gheo	•••	L kg	86-87 1-31 11-82	1·15 1·03 1·57 7·50	2·39 1·70(R) 3·46 15·42	2·64 } 1·70(R) } 3·63 15·49	186 220 206	197 232 207
Tota Sub-group Index I-A (e)			100-00			-	189	199
(f) Condiments Spices—	and							
(1) Salt (2) Turmeric (3) Chillies (dry) (4) Chillies (green) (5) Onion (6) Garlic (7) Coconut		kg. 500 g.	5-40 5-40 28-42 6-83 19-42 4-67 12-95	0·13 0·72 1·35 0·41 0·15 0·60 0·33	0·26 2·08 2·51 1·01 0·31 0·80 0·94	0.26 2.25 2.46 1.05 0.30 0.85	200 289 186 246 207 133 285	200 312 182 256 200 142 303
Other Spices— (8) Pepper (9) Jeera (10) Lavanz	• •	(500 g.) 500 g	16-91	3·69 1·80 0·31	4·67 3·43	4·73 } 3·45 }	288	287
Tota	١	G	100.00		1 · 70 ∫	1.63		
Sub-group Index I-A(f)						[-	228	230
(g) Vegetables Fruits—	and					[-	::	
(1) Potatoes (2) Muli (3) Brinjals (4) Cauliflower (5) Cabbage (6) Bhenni (7) Tomatoes ripe (8) Tomatoes raw (9) Pumpkin red (10) Palak (11) Methi (12) Tondli (13) Alu-leaves		kg Judi kg y y Judi Judi Judi Judi. Judi.	21·31 2·11 8·90 4·68 6·56 4·68 10·54 2·34 1·41 3·28 7·96	0·25 0·06 0·26 0·35 0·26 0·42 0·38 0·25 0·20 0·06 0·06		0.50 0.25 0.58 0.67 0.55 1.22 0.88 0.56 0.57		200 417 223 191 212 290 228 285 217 250 267

LABOUR GAZETTE-MAY 1973

	FOR	BUMBAI	CENTRE	-conta			
	Unit of	Weight propor-	Price pe	r unit of qua	ntity	Index nun	aber
Anicles	quantity	tional to total ex- penditure	Year ended	Feb. 1973	March 1973	Feb. 1973	March 1973
1	2	3	Doc, 1960	5	6	7	8
(h) Other Food—			Ra. P.	Rs. P.	Rs. P.		
(1) Sugar (Crystal) (2) Tea Leaf (3) Snacks (Bhajiya)	500 g 50 g Plate of 8	29·57 12·52 15·01	0·60 0·39 0·11	1·22 0·62 0·30	1·23 0·61 0·31	203 159 273	205 156 282
(4) Snacks (Jalebi) (5) Tea Readymade (6) Cold Drink	pieces kg Cup Bottle of 340 ml.	7·11 34·55 1·24	1·90 0·07 0·12	5·90 0·18 0·53	6-00 0-18 0-54	311 257 442	316 257 450
Total		100-00					
Sub-group Index I-A(li)						237	239
I-A, Food Group-	İ						243
(a) Cereals and cereals Products.	l	35-29				205 316	213 340
(b) Pulses and Pulse Products.	••••	4·79 5·78				278	289
(c) Oils and Fats (d) Meat, Fish and Eggs (e) Milks and Milk Pro-	• • • •	10·62 9·53				250 189	248 199
ducts. (f) Condiments and Spices.		6.76				228	230
(g) Vegetables and Fruits (h) Other Food		8·24 13·99				221 237	231 239
Total	(100.00				227	233
Food-group Index I-A							
I-B. Pan, Supari, Tobacco, etc.					4 80	257	363
(1) Pan (leaf) (2) Pan (finished) (3) Supari (4) Katha (5) Bidi (6) Cigarette (7) Chewing Tobacco	500 g	18·55 9·89 19·44 3·53 28·80 6·54 13·25	0·52 0·04 3·42 4·76 0·16 0·14 4·16	1.83 0.11 4.97 12.88 0.30 0.42 6.60	1.89 0.11 4.94 12.96 0.30 0.44 6.60	352 275 145 271 188 300 159	275 144 272 188 314 159
Total		100.00					
Sub-group Index I-B						225	228
II. Puel and Lighting— (I) Firewood (2) Kerosene Oil (3) Electricity charges (4) Charcoal (5) Match box	. 40 kg Each	9.81	3·39 0·28 0·22 ·7·36 0·05	7·19 0·61 0·34 16·04 0·09	7·19 0·61 0·34 16·04 0·09	212 218 155 218 180	212 218 155 218 180
Total .	(50 sticks)	100.00	_				
						208	208

	Unit of	Weight propor-	Priœ pe	r unit of qui	ntity	Index	Number
Articles	quantity	tional to total ex- penditure	Year ended December 1960	Feb. 1973	March 1973	Feb. 1973	March 1973
1	2	3	4	5	6	7	8
iii. Housing—			Rs. P.	Rs. P.	Rs. P.		
(1) Residential House		100.00				118	118
Total		100.00	-				
III. Group Index						118	118
IV. Clothing, Bedding and Footwear:							
Dhoti blenched Dhoti unblenched	Pair	1	9.97	24·33 16·95	24·19 17·51	217	220
Sarce Inchalkaranji	Each	70 44	11.74	18.78	19.05	159	162
Saree Malegaon Shirting Sharrock	Meire	24.87	10·72 1·68	16·92 { 3·46 {	17·29 / 3·47	210	211
Shirting Mafatlal Long Cloth	Do	5.95	1.65	3·52] 3·63	3·56 5 3·68	227	230
Trouser Cloth	Do	2 · 76 8 · 54	1.80	4·32 4·73)	4·38 4·80)	240	243
Markin Bushshiri	Do	3.94	1.09	2.86	2.87 }	237 180	239 182
Full Pant	Do	3.77	5.45	7·55 13·85	7.66 14·07	254	258
Vest Shoes Gents	Do Pair	2·18 3·10	1.18	29.65	2·70 29·65	226 177	229 17
Chappal Ladies	Do	6.03	6.57	9.40	9.40	143	143
Total		100.00					
Index Number for Group 1V				1	-	196	198
V. Miscellancous-]		
(a) Medical Care—							
(1) Doctor Fees (2) Medicine	Per. Visit 4 Doses.	19·78 32·46	2·58 0·76	4·46 1·00	4·46 1·00	173 132	173 132
(3) E. S. I. Premium.	••	47.76	0.69	0.70	0.70	101	101
Total		100.00					: - • • •
Sub-group Index-V (a)	į				<u> </u> -	125	12:
-					-	125	
(b) Education Recreation and amusement—	j						
(1) School Fee (2) School Book (3) Stationery—	Per Student Each	22·54 7·64	6·75 2·47	6·78 3·00	6·78 3·00	100 121	100 121
(I) Ex. Book (II) Pencil	1	4.73	0·12 0·12	0·20 0·25}	0·20 0·25}	188	188
(4) Newspaper (5) Cinema	Per Copy Adult	7·64 57·45	0·07 0·48	0·17 1·35	0·17 1·35	243 281	243 281
Total		100.00		}		į	
Sub-group Index V (b)						221	
	1			1	1	441	

						i -	
Articles	Unit of quantity	Weight propor- tional to	Price per	unit of qua	intity	Index	Number
MIMICS	dagani	total ex-	Year ended December 1960	Feb. 1973	March 1973	Feb. 1973	March 1973
1	2	3	4	5	6	7	8
(c) Transport and Com- munications—			Rs. P.	Rs. P.	Rs. P.		
(1) Railway fare for		51 · 13	1.61	2 · 35	2.35	146	146
80 Km. (2) Bus fare (3) Postage	Passenger. Per Adult Per Card	38·60 10·27	0·15 0·05	0·20 0·10	0·20 · 0·10	133 200	133 200
Total	1	100.00					
Sub-group Index V(c)						147	147
(d) Personal Care and Effect—		26.00	1.26	2 63	2.00	208	206
(1) Hair Oil	Bottle (114 ml.)	26.92	1.36	2·83 1·76	2·80 1·76	187	206 187
(2) Barber Charges (3) Toilet Soap (4) Tooth Powder	Per head Cake Small Bot-	44·23· 14·91 7·21	0.44	0·74 0·77	0·74 0·78	168 154	168 156
(5) Blade (6) Umbrella	tle No. 3. Pkt. of 5 Each	0·96 5·77	0·27 5·55	0·42 13·19	0·42 13·19	156 238	156 238
Total		100-00	-				
Sub-group Index V(d)						190	190
(e) Others—							
 (1) Durrie (2) Trunk (3) Utensils (Brass) (4) Bucket (Balti) (5) Laundry charges (6) Washing Soap (7) Tailoring charges of Shrit. (8) Tailoring charges of Blouse, 	Bar Each	2.66 2.66 7.99 2.16 25.29 35.28 23.96	4.93 5.82 2.84 2.96 0.15 1.28 1.19 0.89	10·10 15·76 10·75 6·90 0·32 2·02 2·61	10·11 15·76 10·71 7·06 0·32 2·02 2·61 1·66	205 271 379 233 213 158	205 271 377 239 213 158 203
Total		100.00	1				
Sub-group Index V(e)						206	206
V. Miscellaneous Group—							
(a) Medical Care (b) Education, Recrea-		28·27 11·94	::	••	::	125 221	125 221
(c) Transport and Com-	ļ	14.81		• •		147	147
munication. (d) Personal Care and	}	18.89		••	••	190	190
Effect. (c) Others		26.09	_	• •	••	206	206
Total	1	100.00	1		J 		

SHOLAPUR*

240—A rise of 8 points

In March 1973, the Consumer Price Index Number for Working Class (New Series) for the Sholapur Centre with base January to December 1960 equal to 100 was 240 being 8 points higher than that in the preceding month. The index relates to the standard of life ascertained during the year 1958-59, family living survey in Sholapur City.

The index number for the food group increased by 13 points to 274 due to a rise in the average prices of jowar, arhardal, gramdal, groundnut oil, vanaspati, milk, ghee, gur, bhajia and a rise in the sub-group index number for vegetables and fruits.

The index number for the pan, supari, tobacco etc. group decreased by 5 points to 178 due to a fall in the average prices of supari and cigarettes.

The index number for the fuel and light group increased by 1 point to 183 due to a rise in the average price of kerosene oil.

The index numbers for the clothing, bedding and footwear and the miscellaneous groups and housing remained steady at 208, 178 and 152 respectively.

CONSUMER PRICE INDEX NUMBER (NEW SERIES) FOR WORKING CLASS FOR SHOLAPUR CITY

(Average prices for the calendar year 1960 = 100)

Groupe	Weight proportional	Group Index Numbers		
Groups	to total expenditure	February 1973	March 1973	
I-A. Food I-B. Pan, Supari, Tobacco, etc. II. Fuel and Light III. Housing IV. Clothing, Bedding and Footwear V. Miscellaneous	3·4 7·1 5·2 9·0	261 183 182 152 208 178	274 178 183 152 208 178	
Total .	. 100.0			
Consumer Price Index Number .		232	240	

^{*}Details regarding scope and method of compilation of the index may be seen of pages 607 to 612 of December 1965 issue of Labour Constant For France can page 897 of

LABOUR GAZETTE—MAY 1973

CONSUMER PRICE INDEX NUMBER (NEW SERIES) FOR WORKING CLASS FOR SHOLAPUR CENTRE

Articles	Unit of	Weight propor- tional to	Price pe	r unit of qua	nitity	Index ?	Jumber
1	Quantity 2	total ex- penditure	Year ended December 1960	Fch. 1973	Mar. 1973	Feb. 1973	Mar. 1973
•						7	8
A. Food— a) Cercals and Products— (1) Rice (2) Wheat	kg	26·98 13·53	0.55 0.41	Rs. P.	Rs. P.	233	225
(3) Jowar (4) Grinding Charges	3 kg	56·97 2·52	0·46 0·05	0·90 1·49 0·15	0.90 1.68 0.15	324 300	220 365 300
Total		100.00					Ì
ub-group Index I-A (a)						285	306
b) Pulses and Products— (1) Arhar dal (2) Gram dal (3) Masur dal	kg	76·17 18·22 5·61	0·75 0·56 0·73	2·44 1·91 2·00	2·65 1·95 2·00	325 341 274	353 348 274
Total]	100.00					
ub-group Index I-A (b)						325	348
c) Olls and Fats— (1) Ground nut oil (2) Vanaspati (loose)	kg 500 g	1	1·94 1·86	6·60 4·29	6•74 4•57	340 231	347 246
Total		100-00			•		
ub-group Index I-A (c)			-			339	346
(1) Meat, Fish and Eggs— (1) Goat meat (2) Beef (3) Fish (fresh) Rahu (4) Fish (dry) Zinga	,,	23·69 1·50 2·49	2·45 0·66 1·46 2·14	5·00 1·00 3·50 4·00	5·00 1·00 3·50 4·00	204 152 240 187	204 152 240 187
Total		100.00	-			• •	,
Sub-group Index (d)						102	192
e) Milk and Milk Products— (1) Milk (2) Ghoe	. 1.	1 10.71	0·67 6·19	1·74 14·00	1·79 14·80	260 226	26 7 239

		Weight propor-	Price	per unit of	Index N	Index Number		
Articles	Unit of puantity	tional to total ex- penditure	Year ended Dec. 1960	Feb. 1973	Mar. 1973	Feb. Mar. 1973 1973		
1	2	3	4	5	6	7	8	
			Rs. P.	Rs. P.	Rs. P.			
(f) Condiments and Spices—								
(1) Sult	kg	4 - 71	0-09	0-20	0-20	222	222	
(2) Turmeric		3.40	1.11	3 ·06	3 - 50	276	315	
(3) Chillies (green)	300 g	4.93	0.23	0.30	0.30	130	130	
(4) Chillics (dry)		59.43	0.65	1.33	1 - 23	205	189	
(5) Tamarind	kg.	7-59	1 · 20	2.50	2-50	208	208	
(6) Onions		10-73	0.23	0.40	0.39	174	170	
(7) Garlic	300 g	7-85	0.24	0.37	0.37	154	154	
(E) Cocoanut	Each	1 - 31	0.27	0.73	0.71	270	263	
Total		100-00						
Sub-group Index (f)						198	190	
(3) Vegetables and fruits—								
(1) Potatoes (2) Brinjals (3) Tomato (4) Methi (5) Dodka (6) Ambadi (7) Banana	kg. 300 g 200 g 300 g 200 g Doz	12.93 15.95 14.22 6.47 11.64 27.15	0.46 0.11 0.25 0.12 0.13 0.09 0.51	:: :: ::	0.60 0.42 0.42 0.22 0.38 0.20 1.00	 	130 382 168 183 292 222 196	
Total		100-00					·	
Inca Number Sub-group I (g)						226	231	
(h) Other Food—								
(1) Sugar (Crystal)	kg	47.53	1.16	2.15	2-15	185	185	
(2) Gur		7.97	0.64	1.91	1.97	298	308	
(3) Tea (leaf)	Pkt. of 50 g.	21.56	0-39	0.58	0.58	149	149	
(4) Teu (readymade)	Cup	20.74	0.07	0.15	0-15	214	214	
(5) Snack Saltish (Bhajin)	i .	1.10	1.60	5.75	6.00	359	375	
(6) Snack Sweet (Jalebi)		1-10	2.17	5-00	5.00	230	230	
Total ,.		100.00				,	• • • • •	
Eub-group Index (h)						195	196	

LABOUR GAZETTE-MAY 1973

ASS

Mar.

	Unit of	Weight propor-	Price pe	r unit of qua	intity	Index	Number
Articles	quantity	tional to total expen- diture	Year ended Dec. 1960	Feb. 1973	Mar. 1973	Feb. 1973	Mar. 1973
1	2	3	4	5	6	7	8
I-A. Pood—			Rg. P.	Rs. P.	Rs. P.		
(a) Cereals and Products. (b) Pulses and Products. (c) Oils and Fats (d) Meat, Fish and Eggs. (e) Milk and products (f) Condiments and		48·79 7·28 4·99 6·79 7·37 8·25				285 325 339 192 256 198	306 348 346 192 264 190
Spices. (g) Vegetables and		4 • 29				226	231
Fruits. (h) Other Food		12-24				195	196
Total		100-00					
Group Index I-A						261	274
1		}					
1-B. Pan, Supari, Tobac-							
(1) Pan (loaf) (2) Pan finished (3) Supari (4) Katha (5) Bidi (6) Cigarettea (7) Chewing tobacco	300	10·22 6·07 19·49 3·84 37·06 5·43 17·89	0·19 0·04 1·77 0·51 0·19 0·15 0·21	0.60 0.08 1.61 1.25 0.30 0.60 0.37	0.60 0.08 1.50 1.25 0.30 0.50 0.37	316 200 91 245 158 400 176	316 200 85 245 158 333 176
Total		100.00					
Group Index I-B						183	178
						e there e	•
II. Fuel and Light-					•		
(1) Firewood (2) Coal (3) Dung cake	40 kg	62·01 13·81 7·06 4·06	3·57 6·99 0·85 0·05	6·00 16·00 1·44 0·07	6·00 16·00 1·44 0·07	168 229 169 140	168 229 169 140
(5) Kerosene Oil	sticks) 500 ml	13.06	0.15	0.33	0-34	220	227
			.}				
Total		100.00					
Group Indox II		1				182	183
In. Housing-						152	152
(1) House rent	P.M				·		
Total		100.00	. [.		152	152
Group Index III	Ì			j	i		

		Unit of		Unit of propor-		Price per unit of quantity				
Articles		quantity	•	tional to total expen-	Year ended Dec.	Feb. 1973	Mar. 1973	Feb. 1973	M1 197	
1		2		diture 3	1960	5	6	7		
IV. Clothing, Bedd and Footwear—	ing				Rs. P.	Rs. P.	Rs. P.			
Dhoti— (i) Laxmi Mills		Pair		8 · 53	10-69	(i)19.44]	(i)19·44)		:	
(II) Vishnu Mills		••	••		10-47	(ii) 17-68	l ´ }	175	1	
Saree	- 1	Each		29.79	10-05	21.00	21.00	209	2	
Shirt			••	2.92	3.41	5.24	5-24	154		
Long cloth		m.	•	7.48	1.39	3.04	3.04	219	2	
Shirting— (i) Ahmedabad Mills		••		25.70	1.61	2.817	2-81)	\$ •% ÷		
(ii) Century Mills		••		••	1.49	3.09	3.09	191	1	
Markin		••	• •	17-41	1-28	3.43	3-43	268	1	
Trousers cloth		••		2.57	1.47	3-50	3-50	238	2	
Chappal (Lady'-)		Pair		4.67	6-40	9•40	9-40.	147		
Shoes (Gent's)		••		0.93	15.98	28 • 55	28-55	179	1	
Tetal	••			100.00				9 :		
Group inde x 11'						·		208	1	
. Miscellaneous-								. <i>- با</i>		
(a) Medical Care— (1) Doctor's scc		P er Visit		29.23	4-33	5.00	5-6 0	115	1	
(2) Medicine		Phial of doses	3	70-77	0-71	0-92	0.92	130		
Total				100.00						
Sub-group Index V(a)								125		
(b) Education, Recreated and Amusement—	ien					<u>.</u> .				
(1) School fee	!	Per Stud	ent	33-15	6.00	5.70	5.70	95	51 Se	
(2) School Book (3) Stationery—	1	Bach		22.65	2.50	2.96	2.96	118		
(1) Exercise Book		11	••	5-53	0-12	0-207	ر 0٠20	116		
(II) Pencil		,,	••	• •	0.12	0-15	0-15	146		

LABOUR GAZETTE- MAY 1973

CONSUMER PRICE INDEX NUMBER (NEW SERIES) FOR WORKING CLASS FOR SHOLAPUR CENTRE—contd.

		Weight propor-	Price po	r unit of qui	antity	Index N	lumber
' Articles	Unit of quantity	tional to total expenditure	Yoar ended Dec.	Feb. 1973	Mar. 1973	Feb. 1973	Mar. 1973
1	2	3	1960 4	5	6	7	8
			Rs. P.	R. P.	Rs. P.		
(e) Transport and Communication— (1) Railway fare (from	Per Passen-	67-41	5.22	7-20	7.20	138	138
Sholapur to Poona). (2) Bus fare	ger Per Adult	32.59	0.15	0.25	0 ⋅25	167	167
Total		100.00			1		
Sub-group Index V(c).						147	147
(d) Personal care and	1				5.62	281	281
.,	Bottle of 250 g.	39 · 28	2·00 0·62	5·62 1·30	1.30	210	210
	Per adult Bach Per dozen	49·11 8.93 2·68	0.44 0.75	0·75 0·75	0·75 0·75	170 100	170
Total .		100.00					
Sab-group Index V(d)						231	23.
(e) Others— (1) Utensils (Copper)] 1500 e	6.07	3 · 25	20.00	20.00	615	61:
(2) Laundry Charges	Per Pieco.	9.64	0.11	0.22	0.22	200	20
(3) Washing Soap	Bur of 12 Pieces.	44 - 64	1 - 31	2.10	2.10	160	16
(4) Tailoring Charges-				1.447	1.447		
	Each	36.43	0.80	1.12	1.12	170	170
(II) Blouse	1		0·70 3·80	9.52	9.52	251	25
(5) Durrie	•	3 · 22	3.80	, , , ,			
Total		100.00			l.		
Sub-group Index V(e).					-	198	198
V. Miscellancous Group							4.00
(a) Modical care		25·86 15·92				125 185	12: 18:
(b) Education, Recreation and Amusement (c) Transport and	it	12.49				147	14
Communication. (d) Personal care and	d	21.02				231	23
Effects. (s) Others		24.71				198	191
Total .		100.00					
Group Index V .	1		}			178	17

CLASS

Mar.

c 175

185.

NAGPUR*

207—A rise of 1 point

In March 1973, the Consumer Price Index Number for working classeries) for the Nagpur Centre with base January to December 1960 of 100 was 207 being I point higher than that in the preceding month. The relates to the standard of life ascertained during the year 1958-59 family survey in Nagpur City.

The index number for the pan, supari, tobacco etc. group decrease points to 174 due to a fall in the average price of supari.

The index number for the clothing, bedding and footwear group in by 4 points to 226 due to a rise in the average prices of dhoti, shirting, cloth, long cloth, markin and sandle (ladies).

The index number for the miscellaneous group increased by 1 point due to a rise in the average prices of hair oil, trunk, earthenware a utensils.

The index numbers for the food and the fuel and light groups and remained steady at 226, 186 and 138 respectively.

CONSUMER PRICE INDEX NUMBER (NEW SERIES) FOR WORKING CLASS FOR NAGPUR CITY

(Average prices for the calendar year 1960 = 100)

	Canada		Weights	Group Index		
	Groups		proportional to total expenditure	Feb. 1973	in and a second	
I-A. I-B. II. III. IV. V.	Food Pan, Supari, Tobacco, etc. Fuel and Light Housing Clothing, Bedding and Footwear Miscellaneous		57·2 3·8 5·7 6·6 10·9 15·8	226 179 186 138 222 164	៩ ១ ទំនាក់ សារកើ	
	Total	• •	100.0		A Lu	
	Consumer Price Index Number	• •		206		

^{*}Details regarding the scope and method of compilation of the index may pages 771 to 779 of January 1966 issue of Labour Gazette.

Note.—For arriving at the equivalent of the old Index Number (1939 = 100), Index Number should be multiplied by the linking factor of 5.22.

CONSUMER PRICE INDEX NUMBER (NEW SERIES) FOR WORKING CLASS FOR NAGPUR CENTRE—contd.

		Weight	Price po	er unit of qu	antity	Index N	lumber
Articles	Quantity	proportion- al to total expenditure	Basic Price	Feb. 1973	March 1973	Feb. 1973	March 1973
1	2	3	4	5	6	7	8
			Rs. P.	Rs. P.	Rs .P.	}	
I-A. Food—							
(a) Cereals and Cereal Products—					İ	ĺ	
(1) Rico (2) Wheat (0·S.)	kg	53·60 35·69	0·64 0·41	1·29 0·90	1·25 0·90	202 220	195 220
(3) Jowar (4) Grinding charges	3 kg	8·72 1·99	0·41 0·08	1·10 0·16	0·91 0·16	268 200	222 200
Total		100.00					
Sub-group I-A (a) Index]_	214	206
(b) Pulses and Pulse Products—					1		
(1) Arhar dal	kg	68·17 28·12	0·71 0·52	2·29 1·80	2·48 1·86	323 346	349 358
(2) Gram da! (3) Moong dal	••	3.71	0.55	2.52	2.58	458	469
Total		100.00					
Sub-group I-A (b) Index					\ <u>-</u>	334	356
(c) Oils and Fats—					Ì		
_	kg	4.84	2.75	7.08	7.01	257	255
(2) Groundnut Oil (3) Vanaspati (loose)	500 g.	7·91 9·67	1·92 1·79	6·42 3·44	6·88 3·50	334 192 290	358 196 301
(4) Linseed Oil	kg	77.58	1 · 54	4.46	4 · 64	2,0	501
Total		100.00					
Sub-group I-A (c) Index						282	293
(d) Meat, Fish and Eggs—			ĺ		1		
(1) Goat-meat	kg.	90-16	2· 6 8	6.50	6.90	243	257
(2) Fish (fresh)— (1) Rahu		5.32	3·22 3·22	5.88}	6·00 }	198	202
(II) Mangur (3) Eggs		1 4.57 1	2.06	6.88 } 4.25	3.76	206	183
Total		100.00		e.			
lotai .	·				ŀ	239	251
Sub-group I-A (d) Index .					<u>{</u>		
(e) Milk and Mill Products—	(c)						215
(1) Milk	. L	1 3.57	0·80 2·14	1.66 4.00	1 · 72 4 · 00	208 187 185	215 187 185
(2) Curd (3) Ghee	1 -	24.47	8 · 85	16.33	16-33	193	105
Total .		100.00				201	207
Sub-group I-A (e) Index.	•	1	<u> </u>				

CONSUMER PRICE INDEX NUMBER (NEW SERIES) FOR WORKING FOR NAGPUR CENTRE—contd.

		Weight	Pric	e per unit of	quantity	Index N
Articles	Unit of Quantity	proportion- al to total expenditure	Basic Price	Feb. 1973	March 1973	Fcb. 1973
1	2	3	4	5	6	7
(f) Condiments and Spices—			R3. P.	Rs. P.	Rs. P.	
(1) Salt	Kg	5.59	0.13	0.25	0.25	192
(2) Turmeric (3) Chillies (dry)	••	7·69 49·65	1 · 63 2 · 88	4·88 4·00	5·00 4·15	299 .139
(4) Onion	 . ,	18-65 6-53	0·27 1·06	0·67 1·25	0·50 1·30	248 118
(5) Garlic		2 - 33	1.16	2 · 50	2 · 50	216
(7) Ginger	•• · · ·	3·50 6·06	2·96 3·49	6·88 6·25	7·00 6·00	232 179
7	••	100.00	3	0 23	3 00	113
Sub-group I-A(f) Index.						182
(g) Vegetables and Fruits			İ			
(I) Potatoes	kg	39·72 23·74	0·39 0·41	0.68		••
(2) Brinjals (3) Cauliflower	1/2kg	23.74	0 33	0·50 0·54		
(4) Cabbage	kg.	0.46	0:38 0:45	0.58		••
(5) Tomato (6) Gourd		1 1 8 3	0.29	0.62 0.64		
(7) Tondli (8) Palak		4·57 5·22	0·44 0·31	1 · 00 • 44		
(9) Methi sap	::	2.09	0.33	0 · 85		
(10) Ambarsag (11) Banana	Doz.	N.A. 5-02	0·30 0·3 9	N.A. 0-72		
(12) Orange*	D02.	3 65	1.36	2.00	i	
Total		100.00				
Sub-group Index I-A (g)						147
(h) Other Food— (1) Sugar	kg	44-71	1.22	2.5	2.5	.76
(2) Gur	1	2.40	1·22 0·72	2·15 2·25	2·15 2·25	176 312
(3) Ten leaf (4) Bhajia	Pkt.of 25g. kg.	13·2 6 8·46	0·19 2·14	9.28	6 ·32	147
(5) Jalebi	••	1.97	1.61	4·88 5·50	5·00 5·98	228 342
(6) Tea (ready made)	Cup	29 · 20	0.06	0.25	0.25	417
Total		100.00		i		. '
Sub-group I-A(h) Index					ļ	254 ;
I-A. Food— (a) Cereals and Cereal		40.63				
Products.		49.53	••		ŀ	· 214
Products. (c) Oils and Fats		8.83			1	334
(d) Meat, Fish and Eggs		6·05 5·00	::			282 239
(e) Milk and Milk Products.		7.51				201
(f) Condiments and Spices.		6.95				181
(g) Vegetables and Fruits (h) Other Food		6.67				147
Tatal		9.46				254
Total		100.00				1
I-A Food Group Index				1	-	226
			l			, 1,

^{*}Since Ambarsag was not available in any of the selected markets at Nagpur during March 1973 the said item i.e. 0.91 has been proportional alw imputed to those of the other vegetables available during

CONSUMER PRICE INDEX NUMBER (NEW SERIES) FOR WORKING CLASS FOR NAGPUR CENTRE—contd.

		Weight propor-	Pri∞ pe	Unit of q	uantity	Index 1	Yumb or
Articles	Unit of quantity	tional to total ex- penditure	Basic Price	Feb. 1973	March 1973	Feb. 1973	March 1973
1	2	3	4	5	6	7	8
I-B. Pan, Separi, Tebacco,			Rs. P.	Rs. P.	Rs. P.		
etc.— (1) Pan-leaf (2) Pan (ready-made) (3) Supari (4) Katha (5) Ridi (6) Cigarettes (7) Chewing and leafy tobacco.	100 leaves. Bach kg Katta of 25 Pkt. of 10 kg	14·85 13·61 26·60 5·36 21·44 8·04 10·10	0·29 0·03 6·71 1·57 0·16 0·15 5·00	0·60 0·07 9·25 12·00 0·25 0·50 6·00	0·60 0·07 8·00 12·00 0·25 0·50 6·00	207 233 138 140 156 333 120	207 233 119 140 156 333 120
Total		100-00					
l-B.Group Index					-	179	174
II. Fael and Light— (1) Fire-wood (2) Coke (3) Kerozone Oil (4) Electricity Charges (5) Coal (6) Match box	40 kg. Litro Unit 40 kg. Bach (50 sticks)	69·55 5·90 14·13 2·74 2·61 5·07	2-38 2-88 0-34 0-29 6-38 0-05	4·31 7·75 0·69 0·36 12·75 0·07	4·31 7·75 0·69 0·36 13·00 0·07	181 269 203 124 200 140	181 269 203 124 204 140
Total		100.00				-	
Group Il Index for Fuel and Light.					- !-	186	186
III. Housing— Residential House Total		100-00				138	138
Group III Index for Housing.					-	138	138
IV. Clothing, Bodding and Pootwear — (1) Dhoti Emp. Mill (2) ,, Model Mill (3) Saree (4) Shirting Emp. Mill (5) ,, Model Mill	Pair Pair cach m	36·48 18·35	12·10 10·68 8·09 1·21 1·05	26·26 \ 24·03 \ 13·31 \ 2·77 \ 3·11 \}	26·76 } 24·04 } 13·31 2·91 3·25 }	221 165 263	223 165 275
(6) Trousers Cloth (7) Long cloth (8) Markin Emp. Mill (9) " Model Mill	m m m	3·0 6 13·06	1 · 43 1 · 14 1 · 04 1 · 09	3·81 3·56 4·08 3·14	3.99 3.75 4.16 3.19	266 312 340	279 329 346
(10) Paijama (11) Ganji (12) Shirt (13) Bed Sheet (14) Shoes (Gents) (15) Chappal (Gents) (16) Sandal (ladies)	each . oach . oach . Pair . Pair . Pair .	1 · 60 1 · 25 1 · 60 2 · 01 4 · 17 4 · 17	4·25 1·23 3·75 8·50 16·00 4·96 6·40	6.75 1.75 6.50 18.28(i) 28.55 10.45 8.58	6·75 1·75 6·50 18·28(i) 28·55 10·45 9·40	159 142 173 215 178 211 134	159 142 173 215 178 211 147
Total		100.00	-		-	222	226
Groupng, IV Index for Clothing, Bedding and Footwear.						442	

Sub-group V(c) Index

CONSUMER PRICE INDEX NUMBER (NEW SERIES) FOR WORKING CLASS FOR NAGPUR CENTRE—contd.

		OR NAGI					
	yyain af	Weight proportion-	Price p	er Unit of (Quantity	Index N	umber
Articles	Unit of quantity	al to total expenditure	Busic Price	Feb. 1973	Mar. 1973	Feb. 1973	Mar. 1973
1	2	3	4	5	6	7	8
		 	Rs. P.	Rs. P.	Rs. P.		
V. Miscellaneous-	ļ						
(a) Medical care—							1
(1) Doctor's fee	Per visit	22.98	3.00	5.00	5-00	167	167
(2) Medicino	Phial of	45.06	0.75	0.75	0.75	100	100
(3) E.S.I. Premium	3 doses.	31.96	0.70	0.70	0.70	101	101
						1	
Total		100.00			l		
Sub-group V (a) Index						116	116
(b) Personal care and effects—							
(1) Hair oil	Bottle of	24.01	1 · 37	2.55	2.64	186	193
(2) Barber charges	Per Adult	38-30	0.50	1 • 25	1.25	250	250
(3) Toilet sonp	Per Cake	15.80	0-46	0.75	0.75	163	163
(4) Tooth powder (Medium size).	Bottle	2.74	0.87	1.60	1-60	184	184
(5) Ornaments (glass)	Dozen	4-25	0.75	0-81	0.75	108	100
(6) Watch	Each	12.16	65-00	90.00	90-00	138	138
(7) Face powder (small)	Tin	2.74	1.00	2-73	2.75	275	275
Total	ı	100.00			į		
Sub-group V (b) Index						200	201
(c) Education, Recreation and Amusements—							
(1) School fee	Per Student	23 · 53	5 · 50	5.50	5.50	100	100
(2) School Book	Each	17.65	2∙0∪	2.35	2.35	118	118
(3) Toy	,,	1.02	0.24	0.26	0.26	108	108
(4) Stationery (Ex-book)	Hach (40 pages).	1 · 79	0.12	0.20	0.20	167	167
(5) Cinema	Per Adult	56-01	0.42	0.88	0.88	210	210
Total		100.00					
	ļ		1				Ī

166

166

CONSUMER PRICE INDEX NUMBER (NEW SERIES) FOR WORKING CLASS FOR NAGPUR CENTRE—contd.

		Weight	Price pe	r Unit of Qu	antity	Index N	Number :
Articles	Unit of quantity	pro- portional to total expenditure	Basic price	Feb. 1973	March 1973	Feb. 1973	March 1973
1	2	3	4	5′ .	6	7	8
			Rs. P.	Rs. P.	Rs. P.		
(d) Transport and Com-							
(i) Railway fare of 80 km.	Per Pas-	45-49	1.61	2.35	2.35	146	146
(2) Bus fare	Per Adult	29.19	0-15	0-25	0.25	167	167
(3) Post card	Each	3.86	0.05	0-10	0-10	200	200
(4) Rickshaw charges	Per Adult	21-46	0.37	0.62	0.62	168	168
Total		100.00				ı	
Sub-group V (d) Index						159	159
(e) Others—					ĺ		
(1) Cot	Each	5.94	5 · 50	11.00	11-00	200	200
(2) Trunk/Box	.,	2.05	5,01	8 · 50	9.00	170	180
(3) Earthenware		2.05	0-30	1 · 50	1 · 78	500	593
(4) Utonsil Aluminium	Kg	4.79	8 <i>-5</i> 0	15.00	15.00	176	176
(5) Utensil Brass		11-42	7.71	18.00	20.00	233	259
(6) Laundry charges	Per piece	9.59	0.12	0.25	0-25	208	208
(7) Washing Soap	Bar	33-11	1.30	2 · 14	2.14	165	165
(8) Tailoring Shirt	Bach	31-05	0.88	1.62	1.62	192	192
Charges { Blouse	.,		0.75	1.50	1 ⋅ 50 ∫	• •	-52
Total		100.00				· •	
				j		195	200
Sub-group V(e) Index					. .	11. 15	1
Miscellaneous-				}		116	116 ·
(a) Medical care		28.00				200	201
(b) Personal care and effects.	1	18-30			·	166	166
(c) Education, Recreation and Amusements	-	19.55	,				;
(d) Transport and Com	1	12.25				159	159
munication. (a) Others	.)	21.90				195	200
Total .		100.00	-				Hate(A)
Miscellansous group Inde	×		:			164	165

AURANGABAD*

250-A rise of 18 Points

In March, 1973, the Consumer Price Index Number for Working Class the Aurangabad Centre with base year January to December 1961 equal 100 was 250 being 18 points higher than in the preceding month. The in relates to the standard of life ascertained during the year 1958-59 family lives at Aurangabad Centre.

The index number for the food group increased by 28 points to 291 due to increase in the average prices of jowar, grinding charges, turdal, gran moongdal, karad oil, vanaspati, goatmeat, dry fish, turmeric, tamar jeera, potatoes, onions, brinjals, tomatoes, garlic, gur and tea (readymade)

The index number for the clothing and footwear group increased by 5 pc to 205 due to an increase in the prices of cloth for trouser, long cloth a coloured fabric.

The index numbers for the fuel and light and the miscellaneous groups

housing remained stationary at 168, 177 and 194 respectively.

CONSUMER PRICE INDEX NUMBER FOR WORKING CLASS FOR AURANGABAD CITY

(Average prices for the calendar year 1961=100)

					337 :- 1 4	Group Inde	Group Index Number		
	Gro	ups	Weight proportional to total expenditure	Feb. 1 97 3	Marc 1973				
I.	Food	• •	• •		60.72	263	291		
n.	Fuel and Light	• •	• •		7 · 50	168	168		
ın.	Housing	• •	• •		8 · 87	194	194		
IV.	Clothing and Foot	lwear	• •		9·29	199	203		
V.	Miscellaneous	• •	••		13.62	177	177		
			Total		100.00				
	Consumer	Price Index	x Number			232	250		

^{*}Details regarding the scope and method of compilation of the index will be found pages 1130 to 1134 of the March 1966 issue of Labour Gazette.

Note.—To obtain the equivalent old index number on base August 1943 to July 194 the new index number on base 1961 == 100 should be multiplied by linking factor i.e.



CONSUMER PRICE INDEX NUMBER FOR WORKING CLASS FOR AURANGABAD CITY

		Weight propor-	Pri∞ pe	r Unit of Qu	antity	Index N	lumber
Articles	Unit of quantity	tional to total expenditure	Basic Price	Feb. 1973	Mar. 1973	Feb. 1973	Mar. 1973
1	2	3	4	5	6	7	8
I. Feed Group			Rs. P.	Rs. P.	Ra. P.		
(a) Cereals and Cereal Products— (1) Rice (2) Wheat (3) Jowar (4) Grinding charges for eeroals. Total	Kg	5·40 10·12 30·33 2·35	0·69 0·42 0·38 0·02	1·25 0·88 1·27 0·04	1·17 0·88 1·52 0·05	181 210 344 200	170 210 400 250
Index Number sub-group					}-	284	327
I(a). (b) Pulses and Pulse Products— (1) Turdal without husk. (2) Gramdal Katori (3) Moongdal without husk. (4) Masurdal Thick grain,	Kg	2·05 1·11	0·70 0·60 0·71 0·64	2·50 1·71 3·06 1·96	2·84 1·83 3·10 1·95	357 285 431 306	406 305 437 305
Total		7.86			-		274
Index Number sub-group I(b).					-	344	374
(c) Oils and Fats— (1) Groundnut oil Whitish. (2) Karad Oil (3) Vanaspati Dalda	Ltr. Kg. (loose)	2·00° 3·49 0·48	1·07 [·11 1·58	3·00 3·46	3·15 3·54	270 219	284 224
Index Number sub-group		3.97				266	279
(d) Mutton, Fish and Eggs— (l) Mutton, Goat mesi	,	4.70	1.26	2.50	2.80	198	222
(2) Fish (dry)— (a) Bombil (b) Zinga (c) Nathmi	Kg.	0.24	2.90 2.13 1.93	6·33 5·50 5·25	7·07 5·60 6·00	250	273
Total .		4.94	-				i.
Index Number suh-grou I (d).						201	225

[•] The weight of "groundnut oil" is imputed to that of "Karad oil".

CONSUMER PRICE INDEX NUMBER FOR WORKING CLASS FOR AURANGABAD CITY-cond.

Articles	Unit of	Weight propor-	Price p	er unit of qu	uantity	Index 1	Jumber
Articles	Quantity	tional to total expenditure	Basic price	Feb. 1973	Mar. 1973	Feb. 1973	Mar. 1973
1	2	3	4	5	6	7	8
(e) Milk and Milk Pro-			Rs. P.	Rs. P.	Rs. P.		
Milk— (Baffalo Milk)	200 ml	6.65	0.16	0.30	0.30	188	11
Total Index Number sub-group I(e).		0.05				188	18
(f) Condiments and Spiecs—							2 4 1 2 2 2 2 2 2 2 2 2 2 2 2 2 2 2 2 2 2
(1) Salt— White	Kg	0.35	0-11	0.21	0-21	·191	19
(2) Turmeric— White (3) Chillies (dry)—	250 gms	0.31	0.34	0.80	0.81	235	23
Superior quality (4) Tamarind	i Kg	4·62 0·45	0·90 0· 4 9	2·52 1·08	2·52 1·41	280 220	28 28
(5) Mixed spices— Bojwar	250 gms	1.80	0.42	1.15	1.16	274	27
(6) Jira— Thick Blackish (gray).	••	0.30	0.69	1 · 49	1.50	216	21
Total		7.83					
Index Number sub-group I(f).						267	27
(g) Vegetables and Vege- table Products—							
(1) Potatoes— Medium	1 Kg	1 · 35	0.30	0.39	0.42	130	14 16
Red (3) Brinjals—	Kg	1.06	0.25	0.37	0.40	148	20
Medium (4) Tomatoes— (1) Red	ł Kg,	0·48 0·64	0·24 0·28	0•46 0• 5 2 ገ	0·49 0·67 \	192	' '
(1) Red	••	0,04	0-28	0.40	0.67	204	2.5
(5) Garlic— Medium	50 gms	0.68	0.06	0.05	0.08	, 83 ,	13
month of Feb. 1973— (1) Pankobi (ii) Pumkin	⅓ Kg	1.80	0·17 0·21	0·44 0·44		234	
Varieties available in the month of March				_		; ;	(*) (*)
(I) Pankobi (II) Dilpasand	1/2Kg		0.21	}	0.44	÷	2
	••		0.28		0.80		
Total		6.01			-		1
Index Number sub-group I(g).			Ì			172	1

CONSUMER PRICE INDEX NUMBERS FOR WORKING CLASS FOR AURANGABAD CITY— confd.

		Weight	Price p	er unit of qu	iantity	Index N	umber
Articles	Unit of Quantity	propor- tional to total expenditure	Basic Price	Feb. 1973	Mar. 1973	Feb. 1973	Mar. 1973
1	2	3	4	5	6	7	8
			Rs. P.	Rs. P.	Rs. P.		
(h) Fruits and Fruit Products— Banana— Medium	Doz	1.14	0·32 {	0.88	0.88	275	275
Total		1.14					
Index Number sub-group l(h).						275	275
I(i) Sugar, Honey and Related Products— (I) Sugar—	V -	3.45	1 • 17	2 • 15	2-15	184	184
(2) Gur—	Kg	1.81	0.46	2.08	2-11	452	459
Superior] "				}	İ	
Total		5.26	l }		ļ		
Index Number sub-group					ļ	276	278
I(i) (j) Beverages— (l) Tea leaf—	50	1.86	0-41	0.57	0.57	139	139
(2) Prepared Tea— Chalu Chaha	0.5	4.28	0.08	0.18	0.20	225	250
one chang							
Total	1	6.14	<u> </u>				
index Number sub-group I(f).	,					199	· 216
Food Group— (a) Cereals and cereals	_\	48-20			{	284	327
products. (b) Pulses and pulse	1	7.86			ļ	344	374
products. (c) Oils and fats		5-97			}	266	279
(d) Mutton, fish and	_	4.94				201	225
(e) Milk and Mill	1	6-65				188	188
products. (f) Condiments and		7-83				267	272 192
spices. (2) Vegetables and	d	6.01				172	275
vegetable products. (h) Fruits and fru i products.	ι	1-14	1			275	273
(f) Sugar, honey an related products.	d	5.26	}			199	216
(1) Beyslages		6-14					
Total .		100.00	-			,	
Index Number —Food troup I.						263	291
group I.			1	<u> </u>		1	

CONSUMER PRICE INDEX NUMBERS FOR WORKING CLASS FOR AURANGABAD CITY-OUR

A!-1a-	Unit of	Weight propor-	Price 1	per unit of q	uantity	Index	Number
Articles	Quantity	tional to total expenditure	Basic Price	Feb. 1973	Mar. 1973	Feb. 1973	Mai 197
1	2	3	4	5	6	7	8
			Rs. P.	Rs. P.	Ra. P.		
II. Fuel and Light— (1) Pirewood and chips— (1) Mixture	37 Kgs	81 - 82	2.87	4-07 ر	4∙07 إ	450	
(II) Babhool	••		2.80	4-44	4.44	150	1:
(2) Korosene Ordinary.	1	12-44	0.22	0.65	0.65	- 295	29
(3) Match Box Wimco, Horse Brand.	Box of 50 sticks.	5-74	0.06	0.00	0.09	150	15
Total		100.00					
Index Number Group II.					·	168	10
III. Housing—					į		
Rent— House rent for selected tenements.	Р.М	100.00	4.70			194	15
Total		100.00	(Jan. 1971)			• .	11.
Index Number Group III.						194	1
IV. Clothing and Foot- wear—	'						
(a) Clothing— (1) Dhoti 8·2 mts. length and 119 to 121 ems. width.	Per sq.	6.04	1 · 07	2.17	2·16	203	20
(2) Saree 7·3 to \$·2 mts. length and 102 to 152 ccms. width.	••	31.57	1 · 28	2.26	2.26	177	1'
(3) Cloth for trousers 89 to 97 cms. width.	••	2.51	2.36	4.64	4.82	197	2
(4) Long cloth 89 to 97 cms. width.	••	36-63	1.64	3-48	3.65	212	2
(5) Coloured fabric 67 to 69 cms. width.	••	18-17	1.86	4.02	4.05	216	2
Total		94.92					la di La sana
Index Number sub-group			1		.	200	2
IV (a).			1		}-	200	
(b) Footwear— Shoes—	,				}	•	
(I) Bata Co.	Per pair	5.08	15.08	28.55	28.55		. ,
(li) Flex Co	••		19.22	30.75	30.75	175	1
Total		5.08		-			
Inday Number			1			ź.	
Index Number sub-group IV (b).					[175	

CONSUMER PRICE INDEX NUMBERS FOR WORKING CLASS FOR AURANGABAD CITY—contd.

		Weight propor-	Price pe	er unit of qu	antity	Index N	umber
Articles	Unit of Quantity	tional to total expenditure	Basic Price	Feb. 1973	Mar. 1973	Feb. 1973	Mar. 1973
1	2	3	4	5	6	7	8
IV. Clothing and Pootwear—contd. (a) Clothing (b) Footwear		94.92 5.08	Rs. P.	Rs. P.	Rs. P.	200 175	205 175
Index Number Group IV.			!			199	203
V. Missellaneous— (a) Pansupari— (1) Pan leaf— Madras l (2) Pan Finished— With Masala (3) Supari— Manglori (4) Kathu— Kanpur Total	Bundle of 100 leaves Bida 50 gms.	3·84 2·19 4·36 1·78	0·50 0·04 0·41 0·72	0.98 0.08 0.53 1.25	1+07 0+08 0+54 1+25	196 200 129 174	214 200 132 174
Index Number Suh-group V (a).	1					170	176
(b) Tobacco and Tobacco Products— (1) Bidi— Totapuri (2) Jarda— Hazivazir Total	Bundle . Packet of 25 gms.	. 15·38 3·18	0·15 0·19	0.28	0·28 0·20	187 105	187 105
Index Number Sub-group V (b).						173	173
(c) Household Utilities— Utensils Brass— Lota (Poona Market).	.1	2.55	7-18	18-00	18-00	251	i. 251
Index Number Sub-group V (c).						251	251

CONSUMER PRICE INDEX NUMBERS FOR WORKING CLASS FOR AURANGABAD CITY-COL

	1	1					- cont
	Unit of	Weight propor- tional to	Price	per unit of	quantity	Index N	umber
Articles	Quantity	total expenditure	Basic Price	Feb. 1973	March 1973	Feb. 1973	Marc 1973
1	2	3	4	5	6	7	8
(d) Washing Soap— (1) Laundry—			Rs. P.	Rs. P.	Rs P.		
Ordinary washing and ironing of cotton shirt.		4.86	0-11	0 · 20	0.20	182	18
(2) Washing Soap— Sunlight	Cake	9·27	0.42	0.62	0-62	148	14
Total		14.13]	,	
Index Number Sub-group V (d).					-	159	15
(e) Medical care— (1) Patent Medicine, Anscin.	Two tablets.	4.67	0-12	0.14	0-14	117	11
(2) Mixture (Daily)	Per day.	7.61	0.68	1 • 00	1-00	147	14
Total		12.28					
Index Number Sub-group V (e).					ľ	136	1
(f) Personal Care— (1) Hair Oil, Tata Co.	Small bottle.	5-82	1 • 30	2.57	2.57	198	19
(2) Barber charges— (i) Hair cut and shave.	Adult	8 · 70	0.50	1.35)	1-35)		
(li) Haircut (lil) Shave (3) Foilet Soap	··		0·37 0·19	1.00	1-00	250	2:
(I) Life Buoy	Cako	2.74	0.48	ر 0٠75	0 ∙75 ک	156	1:
(II) Hamam (4) Blade Six morning	2 pkts. of 5 blades each.	ö:33	0·48 0·57	0·75 0·89	0·75 0·88	156	1:
Total		17.59					
Index Number Sub-group V(f).				ĺ	-	216	
(g) Education and Reading—					-		
(1) School fees for Std. IX.	Student	1.90	3.01	5.54	5-54	184	1
(2) School Books, Prathamik ganit. (Govt. Publication).	Сору	1.33	0.62	0.95	0-95	204	2
Total		3.23					
Index Number Sub-group V(x).			ļ		-	171	
	<u> </u>		i i	I	- (•

CONSUMER PRICE INDEX NUMBERS FOR WORKING CLASS FOR AURANGABAD CITY—concid.

		Weight	Price p	er unit of qua	antity	Index Nu	mber
Articles	Unit of quantity	propor- tional to total expenditure	Basic Price	Feb. 1973	March 1973	Feb. 1973	March 1973
1	2	3	4	5	6	7	8
		}	Rs. P.	Rg. P.	Rs. P.	j	
(h) Recreation and Amusement— Cinema							
Lowest class	Full ticket.	6.90	0.44	1.05	1.05	239	239
Total		6-90					
Index Number Sub-group V (h).	•					239	239
(f) Transport and Com- munication— (1) Rail—							
Fare for 50km	Full ticket	6.19	1.04	1-45	1 • 45	139	139
(2) Bus— S. T. fare for 30 miles.	••	5.30	1-50	2.20	2.20	147	147
(3) Postag — (1) Post card	Per	1-10	0.05	0.10	ر 00∙0	172	172
(2) Money Order	card Rs. 30		0.45	0.65	0.65		
Total		12.59					
Index Number Sub-group V (1).						145	145
V. Miscellaneous Group—							
(a) Pansupari	• • • • •	12-17				170	176
(b) Tobacco and Tobacco Products.		18-56				173	173
(c) Household utilities		2.55				251	251
(d) Washing Soap		14-13				159	159
(e) Medical care		12-28				136	136
(f) Personal care		17.59	,			216	216
(g) Education and Reading.		3.23				171	171
(h) Recreation and Amu		6.90				239	239
(1) Transport and Communication.		12.59				145	145
Total .		100-00	_				
Index Number for Miscelle neous Group V.)-			± 1		177	177

NANDED*

257—A rise of 17 Points

In March 1973, the Consumer Price Index Number for Working Class for the Nanded Centre with base year January to December 1961 equal to 100 was 257 being 17 points higher than that in the preceding month. The index relates to the standard of life ascertained during the year 1958-59 family living survey at the Nanded Centre.

The index number for the food group increased by 27 points to 301 due to an increase in the average prices of rice, jowar, turdal, gramdal, moongdal, groundnut oil, mutton (beef), ghee, turmeric, chillies (dry), tamarind, and rise in the Sub-group index for mutton, fish and eggs.

The index number for the fuel and light group increased by 1 point to 178 due to an increase in the average price of kerosene oil.

The index number for the housing remained stationary at 141.

The index number for the clothing and footwear group increased by 4 points to 214 due to an increase in the price of saree, and the average prices of shoes (Carona Co.) and Chappals (Carona Co.).

The index number for the miscellaneous group increased by 1 point to 183 due to a rise in the average prices of bidi and cigarettes (Charminar).

CONSUMER PRICE INDEX NUMBER FOR WORKING CLASS FOR NANDED CITY

(Average prices for the calendar year 1961 = 100)

Crowns		İ	Weight	Group Index Number		
Groups			proportional to total expenditure	Feb. 1973	Mar. 1973	
Food	• •	• •	61 • 46	274	301	
II. Fuel and Light	• •	• •	5•88	177	178	
III. Housing	• •	• •	4.62	141	141	
IV. Clothing and Footwear	• •	••	12•22	210	214	
V. Miscellaneous	••	• •	15.82	』 182 . →	1,494 183 4) 1,424 (
	Total		100.00		765 1,25417	
Consumer Price	Index Number	• •		240	257	

^{*}Details regarding the scope and method of compilation of the index will be found on pages 1107 to 1112 of the March 1966 issue of Labour Gazette.

Note.—To obtain the equivalent old index number on base August 1943 to July 1944=100 the new index number on base 1961=100 should be multiplied by the linking factor i.e. 2.45

CONSUMER PRICE INDEX NUMBER FOR WORKING CLASS FOR NANDED CITY

Contraction							·
. 1	Unit of quantity	Weight propor- tional to	Price po	er unit of qu	antity	Index 1	Number
Anicles	quantity	total ex- penditure	Basic price	Feb. 1973	Mar. 1973	Feb. 1973	Mar. 1973
1	2	3	4	5	6	7	8
			Rs. P.	Rs. P.	Rs. P.		
Food Group— Cereals and Cereal ducts—							
Rice	Kg	. 13.02	0.64	1.20	1 · 21	188	189
Wheat	••	6.81	0.42	0 · 88	0-88.	210	210
Jowar	••	. 30-64	. 0.34	1 · 22	1 · 46	359	429
Grinding charges	5 Kgs.	2.82	0-13	0.15	0.15	115	115
Total		53 · 29					
: Number Sub-group						285	326
r Pulses and Pulse ducts—							
Turdal—) Gawran (medium)	Kg.	3.89	0-64	2 · 37	2.55	370	398
Gramdal Punjab nedium)	••	1 - 84	0.57	1 · 82	1.92	319	337
Moongdal— /ithout husk	,,	1 · 55	0.66	2.98	3 · 07	452	465
Uriddal without husk	•••	0.54	. 0.77	3 · 04	3.00	395	390
Masurdal— Big	 	0.82*	0.61	1.96	1 · 95	321	320
) Medium	,.		U·61				
Total		8 · 64					N. S. San Carlo
x Number Sub-group).						37[389)
l and Fats—			·			1.33	
Groundnut Oi leethatel (Redish it olour).	Kg.	4.84	2 • 22	6.32	6.57	285	296
Ťotel		4.84				. :	
ร Number Sub vp (c)						285	296

As no masurdal of medium variety is avaitable in the market full weight is imported to masurdal (big).

CONSUMER PRICE INDEX NUMBERS FOR WORKING CLASS FOR NANDED CITY—conto

Articles	Unit		Weight	Price po	rusit of qua	ntity	Index	Nur
Afficies	quanti	ty	propor- tional to total expen- diture.	Basic price	Feb. 1973	Mar. 1973	Feb. 1973	
1	2		3	4	5	6	7	
(1) Mutton, Fish and Ergs— (1) Mutton—				Rs. P.	Rs. P.	Rs. P.		
() Goat Meat .	. Kg.	• •	5.62	1 • 08	ر 2٠50	2 ·50 ງ		1
(II) Beef	. Kr.			0.96	2.06	2.25	223	
/// 7 :	Kg.		0.61	2·46 2·02	5·00 4·50	5·00 4·50		
(3) Fish (fresh)— Varieties available i Fcb. 1973—	•							
(1) Rahu . (11) Katerna .	Kg.	• •		1 · 48 1 · 32	2·50 3·00		206	
Varieties available in Mar. 1973 —	n							
(1) Rahu .	. ICg.			1.22		2.50		1
(II) Katetna .		• •		1.36		3.08	,	
Total .			6.23					
Index Number Sul group I(d)		İ					221	-
(e) Milk and Milk Products—	>							
(1) (1) (1) (1)	. 200 ml.	• ·	4·54 0·29	0·13 3·01	0·30 7·33	0.30	231	1
Total .	1 -	•	4 · 83	3.01	7.33	7.37	244	
Index Number Sul				1				-
group I (e).				!			232	. _
f) Condiments en Spices—	d				į		i e ii	
(1) Salt white .	. Kg.	• -	0.28	0.12	0.20	0-20	167	
(2) Turmeric Khandaki	50 gms.		0.24	0.06	0.17	0.19	283	
(3) Chillies (dry)— (1) Gawarani (fine)	Kę.	•	4-22	1.30	 4·33	4·80 J	1. 1. 1.	
(ii) Gawarani (med.)	••	• .	• • • •	1.18	3.83	4-30	329	
(4) Tamarind, Kadiwali	•		0.77	0.25	0.43	0.56	172	
(5) Mixed spices, Bojwa			1.61	0.20	n·25	0.25	125	
Total .			7.12				1.1	
Index Number Sut group I (f).				!				_
	1	i	1	í		I	<i>258</i>	1.

CONSUMER PRICE INDEX NUMBERS FOR WORKING CLASS FOR NANDED CITY-contd.

		Weight	Price per	unit of qua	ntity	· Index N	lumber
Articles	Unit of quantity	propor- tional to total ex- penditure	Basic Price	Feb. 1973	Mar. 1973	Feb. 1973	Mar. 1973
1	2	3	4	5	6	7	8
(g) Vegetable and Vegeta- ble Products			Rs. P.	Rs. P.	Rs. P.		
(1) Potatoes— (1) Big size (11) Small size	Kg	0.69	0·30 0·26	0.37	0.39	121	130
(2) Onions— (1) Red (11) White	Kg	0.97	0.31	0.40	0.43	147	148
(3) Brinjals (Kali)	250 gms	0.50	0-11	0.21	0.28	191	255
(4) Tomatoes— (i) Red (ii) Green	250 gms	0.39	0·21 0·13	0·25 0·17}	0.19}	125	147
(5) Garlic Gawathan	50 gms	0-54	0.05	0.06	0.05	120	100
Other vegetables— Varieties available in the month of Feb. 1973— (i) Cauli flower (ii) Cauli Walki Phalli Varieties available in the moath of Mar. 1973— (i) Gawar Phalli (ii) Pan-Kobi Total	250 gms	1 · 20	0.08 0.06 0.11 0.06	0-40	0.25	417	364
Index Number Subgroup I(g).		!			-	218	212
(h) Fruits and Fruits Products— (l) Banana— (l) Big size (ii) Medium (lii) Small Total	Dozen	••••	0·35 0·29 0·22	1.00 0.80 0.60	1.00 0.80 0.60	278	278
Index Number Sub	· •	1		}	-	278	. 278
group I (h). (i) Sugar, Honey and Related Products— (1) Sugar— (i) D-grade		3.57	1-17	2.15	2.15	184	184
(2) Gur— (1) Gawran 1st quality (11) Gawran 2nd qualit	y)	0.70	0.10	0.38	ız. 0-38	380	380
Total. Index Number Sub Broup I(I).	:	127	-			216	216

CONSUMER PRICE INDEX NUMBERS FOR WORKING CLASS FOR NANDED CITY-contd.

	•••	Weight	Price p	er unit of qu	ıantity	Index N	lumber
Articles	Unit of quantity	propor- tional to total expenditure	Basic price	Feb. 1973	Mar. 1973	Feb. 1973	Mar. 1973
1	2	3	4	5	6	7	8
			Rs. P.	Rs. P.	Rs. P.		
(1) Beverages— (1) Tea leaf— (1) Brooke Bond	Packet of 50 gms.	1.13	0.35	0.55	0-55 ე	15-	
(ii) Lipton (2) Hot drink—	.,		0-35	0.55	0.55	157	157
(I) Chain Chuha	Per Cup	4-49	0.07	0.15 }	ر 0.15	232	222
(ii) Canteen ten	••		0.04	0.10	0.10	232	232
Total		5.62			'	15.0	
-							
Index Number Sub- group I(J).			!			217 :	217
I. Food Group— (a) Cereals and Cereal		53.29				285	326
Products. (b) Pulses and Pulse		\$ ⋅ 64				371	389
Products. (c) Oils and Fats		4-84	•			285	296
(d) Mutton, Fish and Eggs.		6.23				221	231
(e) Milk and Milk Products.		4.83				232	232
(f) Condiments and Spices.		7-12	1		-	258	287
(g) Vegetable and Vege- table Products.		4.29				218	212
(h)-Fruit and Fruit		0.87				278	278
(I)-Sugar,Honey and Related Products.		4 · 27			٠.	216	216
(J) Beverages		5.62				217	217
Total		100.00					Populacy Facilities (i) Populacy
Index Number for Food Group I.	·					274	301
II. Fool and Light—				-			•
(1). Firewood and Chips (1) Dhawds (old)		80.76	1 · 66	2·82]	ر 2٠82	nedan.	7 / 1 1 1 1 1 1 1 1 1 1 1 1 1 1 1 1 1 1
(ii) Gaheri (2) Kerosene—	.,		1 · 57	2.50	2.50	165	165
(i) Rock oil white in colour.	Per litre	13.99	0.26	0.69	0 • 70	26 5	269
(3) Match Box (1) Wimco, Horse Braud.	Per Box (50 sticks).	5.25	0.06	0.08	0.08	j. 133 : -	133
Total		100.00	-			e ve	
Index Number for group II.						177	·): 1:, 178

in this F

CONSUMER PRICE INDEX NUMBERS FOR WORKING CLASS, FOR NANDED CITY—contd.

		Weight	Price I	per unit of q	quantity	Index N	lumber
Articles	Unit of quantity	propor- tional to total expenditure	Basic price	Feb. 1973	Mar. 1973	Feb. 1973	Mnr. 1973
ı	2	3	4	5	6	7	8 .
			Rs. P.	Rs. P.	Rs. P.	•	9817 Z
III. Housing Rent— (1) Rent of selected	P.M.	1 0 0 · 00	5 · 47			141	141
Tenements.		100.00					
Index Number for Group					· .	[41]	141
<i>III.</i>						1.	
IV. Clothing and Foot- wear— (a) Clothing—		11.53	1.09	2 • 3 4	2.34	217.	217,
(1) Dhoti	Per Sq. Metre.	11.53	1 · 08 1 · 24	1.93	2.22	156	179
(2) Saree	••	1 • 58	2.74	5.27	5.17	192	189
(3) Cloth for Trousers	••	27.49	1 · 44	3.45	3.40	240	236
(4) Long cloth(5) Coloured fabrics	••	31 • 21	1 · 81	4.05	4.05	224	224
Total		91.57		·			nn: A (6) Arn. A
Index Number for sub- group IV(a).) :	. 212	216
(b) Footwear—						n are	
(1) Shoes— (1) Bata, Janata	Per Pair	4.89	15.02	28.55}	28.55	173	1 5 5 6 20 5 181,
(ii) Carona Master Junior.			18•34	28·55 ∫	31.35	·:	
(2) Chappals— (1) Bata All wear	Per Pair	3 • 54	4-45	10-45	10.45	i maj <u>v</u> i	17.15.15.
Rubber Sole. (II) Panther Bata (III) Carona Kolhapur (IV) Carona Bahadur	,,		6·18 8·35 8·65	10·45 } 14·65 14·65 }	10·45 (i) 14·65 11·55	· - 187 -	196
Total		8.43	- -			1::	
Index Number for Sub						179,	187
IV. Clothing and Root-			p. *		is to	::::::::::::::::::::::::::::::::::::::	
(a) Clothing (5) Pootwear		91·57 8·43			1.1.20	179	187
Total		100-00		1	•ch	t and value	
Index Number for Group						210	214

¹⁾ Quo tation for February 1973.

CONSUMER PRICE INDEX NUMBERS FOR WORKING CLASS FOR NANDED CITY—could.

Assistan	Mais of	Weight	Price p	er unit of qu	lantity	Index	Numbe
Articles	Unit of quantity	propor- tional to total ex- penditure	Basic price	Feb. 1973	Mar. 1973	Feb. 1973	M 19
1	2		4	5	6	7	
1			Rs. P.	Rs. P.	Rs. P.		ļ
V. Miscellaneous— (a) Pansupari— (1) Pan leaf—							
(1) Local medium	Bundle of 25 leaves.	2.83	0.07	0.50	0.50	330	
(ii) Local inferior	••		0.04	از 15 0	0.15	300	1 .
(2) Pan finished without masala.	Per Vida.	6-61	0.04	0.05	0.05	125	1
(3) Supari Manglori	50 pms.	4.22	0.41	0.44	0.44	107	1
Total		13.66					
Index Number for Sub-							
(b) Tobucco and Tobacco	j		}		}	162	
Products— (1) Bidi Kalilakuli	Bundle of	9.00	0.13	0.21	0.22	162	
(2) Cigarettes—	25 Bidies.	7 00	0 13	0.71	0.27	102	. '
(I) Golkonda	Packet of 10 Ciga-	6-34	0.10	0.32)	0.32)		
	rettes.		ļ	}	}	322	
(ii) Charminar	••		0.13	0.42	0.45		
(3) Jarda Lal Dadhi Brand.	Packet of 25 gms.	1.63	0 14	0.25	0-25	179	
Total		16.97				•	,
Index Number for Sub- group V(b).		İ				223	
(c) Household Utilities—							
(1) Utonsils Brass-		1					
Lota, Poona	Kg	1.90	7.80	18.00	18.00	231	
(2) Utensils Aluminium- Baghuna without chbap.	100 gms.	0.69	0.90	1.13	1.13	126	
			Ì		1	•••	
Total		2.59					
Index Number for Sub- group V (c).					-	203	
(d) H'ashing soap					-		
(1) Laundry ordinary washing and ironing.	Par shirt.	3 · 74	0-12	0-20	0.20	167	
(2) Washing soap Shama	Cake	6.52	Ú·25	0.25	0.25	100	
Total	}	10.26		j	-	Ţ. ·	,
iciai							

CONSUMER PRICE INDEX NUMBERS FOR WORKING CLASS FOR NANDED CITY-contd.

		Weight propor-	Price p	er unit of qu	antity	Index N	lumber
Articles	Unit of quantity	tional to total ex- penditure	Basic Price	Feb. 1973	Mar. 1973	Feb. 1973	Mar. 1973
1	2	3	4	5	6	7	8
(e) Medical Care— (1) Patent Medicine—			Rs. P.	Rs. P.	Rs. P.	·	
(I) Anacin (II) Aspro (III) Zinda Tilasmath	2 Tablets Bottle	9·36 ····	0·13 0·10 0·37	0·13 0·15 0·50	0·13 0·15 0·50	128	128
(2) Mixture, Doctor's daily Mixture.	Per day	5.47	0.62	0.75	0.75	121	121
Total		14-83					
Index Number for Sub- group V (e).]-	126	126
(f) Personal Care—							
(1) Hair Oil— (1) Tata Co. Coconut Oil. (2) Barber charges—	Small bottle,	4-26	1 · 34	2.55	2.55	190	190
(I) Hair cut with shave (II) Hair cut (III) Shave	Adult	7·20 ····	0·41 0·31 0·14	1·00 0·75 0·40	1·00 0·75 0·40	257	257
(3) Toilet soap— (i) Hamam (ii) Lifebuoy	Cake	1.93	0·48 0·48	0·75 }	0.75	156	156
(4) Blades—	Packet of	0.07	0-47	0.90}	0.90	188	187
(ii) 6 Morning			0-54	1.00	1-00		
Total		13.40					
ladex Number for Sub- group V(f).					-	221	221
(g) Education and Read- ing— (i) School fees for VIII		3.30	2-14	4.90	4.90	229	229
Standard. (2) School Books— (1) Marathi Vachan	student.	3.43	0.75	2.00	2٠00 كا	202	202
Mala. (ii) Subodh Ganit			0.69	0.95	0.95	_32	
Total		6.73			Į.		215
Index Number for Sub- group V (g).	•				-	215	
(h) Recreation and Amusement— (1) Cinema— Lowest Class	Full ticket.	6.62	0-30	0.75	0-75	250	250
Total Index Number for Sub- Group V(h).	1	0.02			ŀ	250	250

CONSUMER PRICE INDEX NUMBERS FOR WORKING CLASS FOR NANDED CITY—conc

Articles	Unit of	Weight proportional to	Price p	er unit of qu	antity	Index]	Nur
Viricies	quantity	tctal ex- penditure	Basic Price	Feb. 1973	Mar. 1 97 3	Feb. 1973	
1	2	3	4	5	6	7	
(i) Transport and Com- munications—			Rs. P.	Rs. P.	Rs. P.		
(1) Rail— (1) Fare for III Class	Adult	7.94	1.04	1-45	1 • 45	139	
50 km. (ii) Bus—S. T. Bus fare for 20 miles.	Ticket.	3-14	1-00	1 • 55	1 • 55	155	
(2) Postage— (i) Card	Single	0.57	0.05	ر 0٠١٥	0٠10 ر		
(ii) M.O. Charges	Ra. 30		0.45	0.65	0.65	172	
(3) Rickshaw Fare for 2 miles.	One Passen- ger.	3 · 29	0.22	0.50	0-50	227	
Total		14.94					
Index Number for Sub- group V(i).						163	11
V. Miscellaneous— (a) Pansupari		13.66		••••	•	162	•
(b) Tobacco and Tobacco Products.		16-97			• • • •	223	
(c) Household Utilities	ı	2-59		••••		203	, t: (5.
(d) Washing soap		10-26	• • • •	••••	••••	124 :	(1
(e) Medical care		14.83				126	111
(f) Personal care		13-40	• • • •		••••	221	
(g) Education and Read- ing.		6.73	• • • •			215	
(h) Recreation and Amusement.		6.62	• • • •			250	2, 5
(i) Transport and Com- munication.		14-94	••••	••••	••••	163	
Total		100.00					
Index Number for Group V					٠.٥ أ	1 82 00 1 1236 M	ĺő

JALGAON*

223—A rise of 3 points

In March, 1973 the Consumer Price Index Number for Working class for Jalgaon City with base January to December 1961 equal to 100 was 223 being 3 points higher than that in the preceding month. The index relates to the standard of life ascertained during 1958-59 family living survey at the Jalgaon Centre.

The index number for the food group increased by 3 points to 253 due to a rise of in the average prices of jowar, turdal, gram-dal, moongdal, groundnut oil, vanaspati, milk, turmeric, chilies dry, coriander, lahoti powder and zeera.

The index number for the clothing and footwear group increased by 4 points to 198 due to a rise in the prices of saree, cloth for trouser and coloured poplin.

The index numbers for the fuel and light and the miscellaneous groups and housing remained stationary at 184, 173 and 137 respectively.

CONSUMER PRICE INDEX NUMBER FOR WORKING CLASS FOR JALGAON CITY

(Average price for the calendar year 1961 = 100)

	Weight	Group Ind	ex Numbers
Groups	proportional to total expenditure	Feb. 1973	March 1973
I. Food	. 60.79	250	253
II. Fuel and Light	. 7.20	184	184
III. Housing	6-11	137	137
IV. Clothing and Footwear .	. 10-29	194	198
V. Miscellaneous	. 15.61	173	173
Total .	. 100.00		: +
Consumer Price Index Number .	•	220 .	223

Details regarding the scope and method of compilation of the index will be found on pages 758 to 760 of the January 1966 issue of Labour Gazette.

Vamber

Mar. 1973

-

139 155

172

227

163

162 231

203 (124

126 221

215 250 163

CONSUMER PRICE INDEX NUMBERS FOR WORKING CLASS FOR JALGAON CITY

	,,,		Weight propor-	Price	per unit of o	luantity	Index	Numl
Articles	Unit of Quanti		tional to total ex- penditure	Basic Price	Feb. 1973	March 1973	Feb. 1973	M
1	2		3	4	5	6	7	15
				. D	D- D	De D		
. Food Group—				Rs. P.	Rs. P.	Rs. P.		
(a) Cereals and cereal Products—		;						
(1) Rice	kg.	• •	6.72	0.63	1-28	1-18	203	
(2) Wheat	••	• •	10.89	0.46	0.88	0.88	191	
(3) Jowar	••		21.16	0.35	1 • 12	1-14	320	
(4) Grinding charges— For cereals	7 kg.	••	1-94	0.12	0-35	0.35	292	
Total			40.71					
Index Number for Sub- group I (a).						-	265	
(b) Pulses and Pulse Products—			1					
(1) Turdal—								
(f) Jaina	kg.		3.79	0 · 73	2-40	2.60	329	
(li) Gawran (Bharwa)	••	••		0.66				
(2) Gramdel	11		2.13	0.58	1.72	1.89	297	
(3) Moongdal—								
(1) With husk	kg.		1 · 35	0.70		2.98	244	
(II) Without husk	,,			0.83	2.96	3-14	357	
(4) Uriddal—								
(1) With husk	kg.		0.86	0.65	2.80	2.80	396	
(ii) Without husk	•,	••		0.83	3.00	3.00	330	
Total			8.13	•				
				ļ				
Index Number for Sub- group I (b).						<u> -</u>	332	
(c) Oil and Fats —			1					
(1) Groundnut oil	kg.		7.21	2.28	6.28	6.74	275	ļ
(2) Vanaspati dalda (loose)	łkg.		1.16	1.99	3 · 34	3.39	168	
Total			8 · 37					
Index Number for Sub-						-	261	-
group I (c).							201	ŀ



CONSUMER PRICE INDEX NUMBERS FOR WORKING CLASS FOR JALGAON CITY—contd.

		Weight propor-	Price pe	r unit of qu	antity	Index N	nmpor
Articles	Unit of Quantity	tional to total ex- penditure	Basic Price	Feb. 1973	March 1973	Feb. 1973	March 1973
1	2	3	4	5	6	7	8
			Rs. P.	Rs. P.	Rs. P.		
(d) Mutton, Fish and Egg=							
(1) Mutton— (i) Goat meat (2) Fish (dry)—	½ kg	4-38	1-45	2.75	2.75	190	190
(1) Bombil big (1) Zinga (3) Fish fresh—	k ę.	0.91	2·72 2· 7 0	7·06 6·00	7.00		
Varieties selected for Feb. 1973.—				}			
(I) Rahu (II) Balm (III) Sandkhol	,, ,,		1 · 88 1 · 71 1 · 76	4·00 3·00 3·00		208	207
Varietles selected for March 1973—					11		
(i) Rahu (ii) Balm (iii) Sandkhol	,,		2·01 1·78 1·59		4·00 3·00 3·0 0		
Total		5.29					
Index Number for Sub- group I(d).						193	193
(e) Milk and Milk pro-							
(1) Milk (Buffalo) (2) Gheo (Buffalo)		8-42 1-31	0·77 3·71	1·55 7·50	1·60 7·50	201 202	208 20 2
Total		9.73					
Index Number for Sub- group I (e).						201	207
(f) Condiments and Spices	,						
(1) Salt— (1) White (11) Black		0.29	0·13 0·12	0.22	$0.22 \\ 0.22$	176	176
(2) Turmeric—	3.50	0.30	0.34	9.77	0.81	226	2 38
(i) Asoda (4) Coriander	kg.	1 0.24	1.65	4·92 0·58	5·28 0·61	298 187	320 1 97
(5) Mixed spices— (6) Garam Masali		1.86	4.95	11.22	11-22	161	162
(whole). (ii) Lahoti powder . (6) Jira	. 200 gr	· · · · · · 37	1.79	1.72	1.73	224	228
Total .		7.62	_		1		
Index Number for Sub group I(f).	-					250	264

LABOUR GAZETTE- MAY 1973

CONSUMER PRICE INDEX NUMBERS FOR WORKING CLASS FOR JALGAON CITY-COMM.

		Weight	Price p	er unit of qu	antity	Index 1	Number
Articles	Unit of Quantity	propor- tional to total ex- penditure	Basic Price	Feb. 1973	March 1973	Feb. 1973	March 1973
1	2	3	4	5	6	7	8
(g) Vegetable and Vege- table Products—			Rs. P.	Rs. P.	Rs. P.		.: :: - : :::
(1) Potatoes— (1) Big	∮kg	1-15	0 · 28	0٠33]	ر 0·39 ر		
(II) Small	.,		0 · 24	0.28	0.33	117	138
(2) Onions— (1) Red .	kg.	0.86	0.27	0-43 ر	0·40 ገ		1,1
(II) White			0.27	0.50	0.40	172	148
(3) Garlic (4) Other Vegetables Varieties selected for	250 g	0.54	0 · 20	0.55	0 60	275	300
Feb. 1973— (i) Tamato Ripe (li) Cabbage (ll) Brinjal	250 g	2.92	0 04 0 09 0 05	0·17 0·17 0·12 ∫		285	
Variefles selected for Feb. 1973— (I) Cabbage (II) Ladies Fingers (III) Brinjal	•• •• ••		0·06 0·40 0·06		0·16 0·28 0·17	:: :::::::::::::::::::::::::::::::::::	207
Total Index Number for Sab-		5-47				231 s	. 192
group I (g), (h) Fruits and Fruit products—	1	1				1. 2. 2. 2	## (P) ## (P)
(1) Banana— (1) Big	dozen	1.61	0.29	υ· 75)	0.75	2.04	258
(II) Small	.,		0.23	0.60	0.59	260	人工结节。
Total		1.61				र्ग १. १९५४ च्याचे छन्	opera Georgia
Index Number for Sub- group! (h).						260 at	258
(I) Sugar, Honey and related products—						ئەتلىك ئىللاردادى ئىللاردادى	
(1) Sugar	kg.	5.60	1 - 23	2.35	2.35	191	191
(2) Gur— (1) Kopargaon 1st Quality.		1-63	0-57	2.00	1 • 99	351	(a) 349
Total		7 · 23				2131	,
Index Number for Sub- group I(I).						10 (227 W	A 1: 227

COMO

mber

March 1973

· 8 · . .

is:148 ∆vit

300

207

192

258

49 ()

CONSUMER PRICE INDEX NUMBERS FOR WORKING CLASS FOR JALGAON CITY—contd.

		Weight	Price pe	r unit of qua	ntity	Index N	Number
Articles	Unit of Quantity	Weight proportional to total expenditure	Basic Price	Feb. 1973	March 1973	l eb. 1973	March 1973
1	2	3	4	5	6	7	8
			Rs. P.	Rs. P.	Rs. P.		
Putli Brand	Pkt. of 50g.	2.11	0·40 0·41	0.60	0.60	148	148
(ii) Lipton Laojee haliet (2) Hot drink		• • • • •				•	
Prepared tea	Cup of 31 ozs.	3.73	0.12	0.25	0.25	208	208
Total		5.84					
Index Number for Sub-		1			-	187	187
1. Food— (a) Cereals and Cereal Products.		40-71	••			265	265
(b) Pulses and Pulse Products.		8 · 13				332	360
(c) Oils and Fats		8.37	••		•	261	27
(d) Mutton, Fish and		5.29	••			193	193
Eggs. (e) Milk and Milk Pro-		9.73	• •			201	20
ducts. (f) Condiments and	• • • •	7.62	• •			250	26
Spices. (g) Vegetables and Vege-	• • • •	5.47	••			231	19
table Products. (h) Fruits and Fruit Pro-		1.61	••			260	25
ducts. (1) Sugar, Honey and		7.23	••			227	22
related Products. (1) Beverages		5 · 84	••			187	18
Total		100.00		.3			
Index Number for all Food groups.	,					250	25,
II. Puel and Tight.		1	 				
(1) Firewood and chips— (1) Khair	37 kgs	78 - 50	3.39	6-50 }	6.50		
(li) Dhawda	. ,,	1	3 · 15	6.50 }	6 50 }	199 ·	19
(ili) Adjator Mixed .	. ,,		2.71	ر 5٠40 کا	5·40)		,
(2) Kerosene— (1) Chakkar Brand .	1	11-40	0.45	0.65	0.65	144	14
(3) Electricity observed	L	6.28	0-50	0.36	0.36	72	73
(4) Match Box— Horse head branch Box of 50 sticks.			0.06	0.10	0.10	167	167
Total ,		100.00		l i			·_• · ·
Index No. 1				1		184	184

CONSUMER PRICE INDEX NUMBERS FOR WORKING CLASS FOR JALGAON

		Wei-ht	Price (er unit of qu	iantity
Article,	Unit of Quantity	propor- tional to To al. x-	Pasic Price	Feb. 1973	% arc'i 1973
1	2	pentiture 3	4	5	6
			Rs. P.	Rs. P.	Rs. P.
II. Housing (1) Rent— (1) Rent for selected tenements.	p.m	100-00			
Total		100-00	į		
ndex Number for III Group—					
V. Clothing and Foot-					
(1) Clothing— (1) Dhoti (2) Saree (3) Cloth for trouger (4) Long cloth (5) Coloured coplin	• • • • • • • • • • • • • • • • • • • •	0-51 32-06	1 · 23 1 · 24 2 · 15 1 · 61 2 · 13	2·44 1· \$ 7 5·00 3·81	2·44 2·02 5·11 3·80
Tenal	•	91.98	2.13	4-12	4 · 23
ndez number für Sub- group IV (u)— h) fo wear— (1) hoev— (li ala Co. (li) Carona Co.	perpair	3-53	17-20	29.65	29·65 \
(2) Chappen (1) Bata Co.		4-57	18.78	28·55 } 10·45	28·55 } 10·45
Total	•	8-10	0.23	10-45	10.42
ndex number for Sub- fr in IV (b).— V. Clo hing and Pool-					
1 Clothing (2) From wear		91·90 8·10			·
ctal		100-00			
rdex Numb for Gran,		}		1	
/. : Uscellane-us	Bundle - C	3.5:			
(2) Pan finished—	Bundle of 100	2.01	0.55	0.80	0.80
(1) With Musula (3) Super (Manglori) (4) Katha —	Vida 250 .	5·39 2·81	0·04 2·08	0·05 2·30	0.05 2.10
(I) Kanpar	5(g	0-85	9-73	1-18	1.18
(f) l'elenum	• • •		0-36	0.69	0.68

dies Funie

un Unit

MS

CONSUMER PEICE INDIT NUMBERS FOR WORKING CLASS FOR JALGAON CITY—contd.

		Weight	Price per	unit of qua	ntity	Index N	lumber
Articies	Unit of Quantity	propor- tional to total ex- cenditure	Basic price	Feb. 1973	March 1973	Feb. 1973	March 1973
1	2	3	4	5	6	7	8
41. T. h. a			Rs. P.	Rs. P.	Rs. P.		
(b) Tobacco and Lobacco Products— (1) Bidis— (I) Carrel brand (II) Shiledar	Bundle of 25	5.80	0·19 0·19	0·35 0·30	0·35 0·30	171	•7
'2) Jarda—	-	2.04	0.24	0.557	0.557		
(i) Gangaram Brand.	Pkt. of 50p.	3 · 54	0·24 0·23	0.55	14	234	23
(ii) Chandrakant brand Total	•	···	0.72				
Index Number for Sub-						195	19.
(c) Household utilides— 1) Utensils— (l) Lota (Poena)	∳ kr	5-28	3 - 55	9.007	ار ۱۹۰۵	257	25
(ii) Lota (Nasik			1-45	9.00∫	ر 000 €	• • •	
[oral		5.29					
Index Number for Sub-	!			,		257	25
C Rather Jam				;			
(1) i sandry — (1) () () () () () () () () ()	or riece	54	:-1	1 - 70	r·20	201	20
C Washington -	ray		1 • 4		~ '	1. 2	15
 2 Ehabrik Co. 		· · · · · · · · · · · · · · · · · · ·	(-20	·7. }	0.70		
- .		-9,	1		· 		
Info - N.			:	İ		172	
Intez Muniter for Sub- urun Italia	-		; ·	,			
(er Med al Car —	ı. Seall hettle	3-30	1-50	2.00	2.00	133	13
·	, per day .	00	-58	r • 62	0-62	107	10
ī un!		1< 7:	.' !				
•••••			;	!	: 1	113	11.

CONSUMER PRICE INDEX NUMBERS FOR WORKING CLASS FOR JALGAON CITY-con

		Weight	Price pe	er unit of qua	antity	Index	Num
Articles	Unit of quantity	propor- tional to total expenditure	Basic Price	Feb. 1973	March 1973	Feb. 1973	N 1
1	2	3	4	5	б	7	
(f) Personal care— (1) Hair oil — Tata Co	Small bottle	4.89	Rs. P.	Rs. P.	Rs. P.	205	10
(2) Barber charges—							
(i) Hair cut with shave	Adult	7.32	6 · 50	1 · 25 }	1.25		
(II) Hair cut	••	•••	0 · 40	1.00 }	1.00	217	
(III) Shave (3) Toilet Soap—	••	• • •	0-20	0.30	0.30		
(1) Life Buoy	Cake	3.02	0.48	0.75	0.75	155	1
(ii) Hamain cake (4) Blades—	• •		0.49	0.75 ∫	0.75 ∫		
(i) Bharat Blade	Pkt. of 10 blades.	0-11	0.44	0 ⋅ 82	0.82 €	181 -	١.
(li) Six Morning	2 Pkts. of 5 blades each		0.57	1.00 ∫	1.60	10.	
Total	123-3-2011	15.34					
Index Number for Sub- group V(j), (g) Education and Read- ing—						201	_
(1) Books— Balbharati Chauthe Pustak.	Copy	5-42	0.75	2-00	2.00	267	
(2) School fees— For VIII Std.	Perstudent per month	3.46	5.00	5.00	5.00	100	
Total	per month	3.83				• .	
Index Number for Sub- group V(g). (h) Recreation and Amuse-						202	11.5
ment— (1) Cinema (Lower class)	Adult	6.69	0.32	0.78	0 ٠78	244	
Total		6.69			5 ,5		
Index Number for Sub-							
group V(h) (i) Transport and Communication—							
(1) Rail— Railway fare 50 km	Per Passen- ger.	12-48	0.48	1.45	1.45	148	
 (2) Bus fare— S. T. Bus 32 km. (Full ticket). (3) Postage— 	,,	4-09	1.00	1.55	1 · 55	155	77
(i) Single card (ii) M. O. charges, Rs. 30.	Per card	1 · 08	0·05 0·45	0·10 0·65}	0·10 0·65}	172	
				1	1		l

LABOUR GAZETTE-MAY 1973

CONSUMER PRICE INDEX NUMBERS FOR WORKING CLASS FOR JALGAON CITY-CO

		Weight	Price pe	intit y	Index t	Vumt	
Articles	Unit of Quantity	propor- tional to total ex- penditure	Basic price	Feb. 1973	Ma rch 1973	Feb. 1973	M
1	2	3	4	5	6	7	
V. Miscellancous—			Rs. P.	Rs. P.	Rs. P.		
(a) Pan-Supari	• • • •	11.06		••	••	129	
(b) Tobacco and Tobacco	• • • •	9-34		••	•••	195	}
Products. (c) Household Utilities	••••	5.28	••			257	
(d) Washing Soap	• • • •	9.98	••	••	••	172	
(e) Medical Care	• • • •	15.78	••	••		113	
(f) Personal Care	• • • •	15.34	••	••	••	201	•
(g) Education and Read-	• • • •	8.88		••	••	202	
ing. (h) Recreation and	• • • •	6.69		••		244	
Amusement. (1) Transport and Communications.	••••	17-65	••			151	
Total		100·C0					
Index Numwerfor Group V.						173	

N CITY-conid.

LABOUR GAZETTE -- MAY 1973

1346

POONA*

204—A rise of 3 points

In March 1973, the Consumer Price Index Number for Working Class Poona City with base January to December 1961 equal to 100 was 204 3 points higher than that in the preceding month. The index relates t standard of life ascertained during the year 1958-59 family living survey a Poona Centre.

The index number for the food group increased by 3 points to 228 d a rise in the average prices of bajari, turdal, gramdal, moongdal, groundn gheo, dry chillies, tamarind and gur.

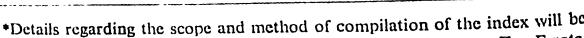
The index numbers for the fuel and light and the miscellaneous and he groups remained stationary at 191, 170 and 124 respectively.

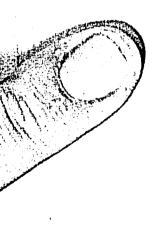
The index number for the clothing and footwear group increased by 10 to 198, due to a rise in the prices of saree, cloth for trouser and long clot

CONSUMER PRICE INDEX NUMBERS FOR WORKING GLASS FOR POONA CITY

(Average prices for the calendar year 1961 = 100)

•	•					
Groups	Groups					
I. Food			55.85	225		
II. Fuel and Light			6.89	191		
			6.65	124		
III. Housing IV. Clothing and Footwear		•	10.31	188		
V. Miscellaneous		•	20.30	170		
	Total		. 100.00	_		
Consumer Price 1	ndex Numbe r	•		201		





LABOUR GAZETTE-MAY 1973

ONSUMER PRICE INDEX NUMBERS FOR WORKING CLASS FOR POONA CITY

									
	Unit of	Weight propor-	Price p	er unit of qu	antity	Index	Number		
/ujclce	quantity	tional to total expendi- ture	Basic price	Feb. 1973	March 1973	Feb. 1973	March 1973		
1	2	3	4 l	5	6	7	8		
			Rs. P.	Rs. P.	Rs. P.	}			
d Group —									
als and Cereal		·							
• -	kg.	13-81	0.76	1 - 29	1 - 25	170	164		
at		11.28	U·53	D ·90	0.90	170	170		
ır		8-39	0.45	1 - 24	1 • 24	276	276		
гі		3.08	0.51	1-36	1 · 51	267	2 96		
ding Charges—					- 22	. 229	229		
ereals	4 kg	1.42	0.14	0.32	0.32	229	229		
To:al		37.98							
Number for Sub- I (a).						203	204		
es and Puls cts—	=						,		
Ohhap or Suri	1 .	3-80	0.80	2.56	2.73	320	341		
. اد		1.81	0.60	1.76	1.89	293	315		
al—									
out Husk (edium) .	,.	0.68	0.82	3.20	3 • 31	390	404		
Total .	•	6.29							
Number for Sub-						320	340		

CONSUMER PRICE INDEX NUMBERS FOR WORKING CLASS FOR POONA CITY-contd.

			Price p	er unit of au	antity	Index N	lumber
Articles	Unit of quantity	Weight proportional to total expenditure	Basic Price	Feb. 1973	March 1973 6	Feb. 1973	March 1973
			Rs. P.	Rs. P.	Rs. P.		
(c) Olls and Fats— Groundnut Oil Karadai Oil Vanaspati (Dalda) (Loose)	kg. i kg.	1·94 3·94 1·22	© 2.32 1.20 1.66	6·47 3·0 9	6·8 5 3·09	279 186	295 186
Total		7.10					
Index Number for Sub- group I (c).						263	277
(d) Mutton, Fish and Egg:— Mutton— Goal Meat	ł kg.	3.68	1 · 51	3.00)	3.007		
Sheep Meat	_		1.52	3.00	3.00	198	198
Flsh (Dry)— Bombil (Big) Bombil (Small) Zinga	kg.	1-01	2·60 2·46 2·57	5.68 5.68 4.96	5·81 7 5·81 5·00		
Fresh Fish— Varieties selected in the month of Feb. 1973— (I) Butter fish (II) Khawala	- '		1·61 1·31	4.05	3.00	266	239
(iii) Rawas Varieties selected in the month of March	••	••••••	2.25	5·00 5.75	} 	255	239
1973— (f) Butter fish (li) Khawala (lil) Rawas Eggs (Hen's)	kg.	·· ···· ·· ····	1 · 87 1 · 50 2 · 37 0 · 17	0-35	3.67 5.00 5.89	206	206
Total		5.26					
Index Number for Sub- group I (d).						210	207
(e) Milk and Milk Products— Milk buffnlo Ghee Amul (tinned)	200 ml. kg·	10.66	0-15 7-88	0·32 16·14	0·32 16·67	213 205	213 208
Index Number for Sub-		11-59					
group I (e).						213	213



CONSUMER PRICE INDEX NUMBER FOR WORKING CLASS FOR POONA CITY -comid.

Articles	Unit of	Weight propor-	Price (per unit of qu	iantity	Index N	lumber
,	Quantity	tional to total expenditure	Basic price	Feb. 1973	March 1973	Feb. 1973	March 1973
1	2	3	4	5	6	7	8
(f) Condiments and			Rs. P.	Rs. P.	R3. P.		
Species— Salt White (Medium) Chillies (Dry) Gawran	Kg 250 g	0·16 2·04	0·11 0·47	0·23 1·30	0·23 1·32	209 277	209 281
Medium. Turmeric, Sangli and	• •	0-15	0.33	0.92	0.92	279	279
Akhi (Medium). Tamarind Old Chinch No. 1.	Kg	0 · 24	1 · 08	2.48	2.58	230	239
Mixed Species— Garam Masala	50 g	3 · 27	0.84	2.48	2.48	295	295
Total		5 · 86					
						283	285
Index Number for Sub- group I(f).							
(g) Vegetables and Vege- table Products—							
Potatoes— Big Size SmallSize	1 kg	1 · 87	0·29 0·23	0·44 0·34	0·46 0·38}	150	162
Onions— Big Size Small Size	kg	0·92	0·31 0·24	0·56 } 0·40 }	0·50) 0·35)	174	154
Brinjals—Big Size	••	0.56	0.49	1.08	1.10	220	224
Tomatoes-Medium Red	••	0.77	0.79	1 · 4 · 4	1.45	182	184
No. 2. Other vegetables Varieties selected for			••		••	••	••
Feb 1973— (i) Cabbage (ii) Cauli Flower (iii) Gawar	kg	4·42 	0·51 0·56 0·43	0.90 1.21 1.49		246	••
Varieties selected for March 1973— (i) Dodki (ii) Gawar (iii) Cabbage	kg	8 · 54	0·51 0·75 0 44		1·52 1·70 0·91	• •	244
Total					1.	210	209
Index Number for Sub- group I(g).	- - -				{ .	. 210	
(h) Fruits and Fruit Pro- ducts— Benana— Big Size Small Size	doz	1.23	0·49 0·39	0·91 0·77	0.98	192	197
Total		1.23					197
Index Number for Sub- group I (h).						192	197

d.

farch

CONSUMER PRICE INDEX NUMBERS FOR WORKING CLASS FOR POONA CITY-contd.

Anicles	Unit of	Weight propur-	Price po	r unit of qua	ntity	Index N	lumber
Anicies	quantity	tional to total expenditure	Basic price	Feb. 1973	March 1973	Feb. 1973	March 1973
1	2	3	4	5	6	7	8
I) Sugar, Honey and Related Products—			Rs. P.	Rs. P.	R ₈ . P.		·
Sugar	kç	6.29	1-18	2.63	2.63	223	223
Gur	,, ···	1.50	0·5s	2 14	2.17	369	374
Total		7.49					
Index Number Sub-group 1 (1).						246	247
(j) Beverages— Tea leu!— Brooke Bond (Medium). Lipton (Medium).	Packet of 50 gs.	3-43	0·38 0·39	0.60	0·60 }	156	156
Hot drinks— Prepared Tea	Cur of 3 1/2 ozs.	5-23	0.06	0.15	0.15	250	250
Total		8.66					
Index Number Sub-group						213	213
l Pood Sub-groups— (a) Cereals and Cereal products.	••••	37.98	••			203	204
(b) Pulses and Pulse products. (c) Oils and Fats	••••	6.29				320	340
Eggs.	• • • •	7·10 5·26		::	::	263 210	277 207
(e) Milk and Milk Products. (f) Condiments and	••••	11.59				213	213
Spices.	••••	5.86]	••	283	285
(h) Fruits and Estimate	••••	8.54				210	209
products.	••••	1·23 7·49	{	••	••	192	197
Related Products.	• • • •	8.66	••	••	••	246	247 213
			•••	••	•••	213	. 419
Total	}	100.00		į			
Index Number Group 1						·	
]	225	228

CONSUMER PRICE INDEX NUMBERS FOR WORKING CLASS FOR POONA CITY—contd.

		Weight	Price p	er unit of qu	antity	Index	Number
Articles	Unit of quantity	proportion- al to total expenditure	Basic Price	Feb. 1973	March 1973	Feb. 1973	March 1973
1	2	3	4	5	6	7	8
	•		Rs. P	Rs. P.	Rs. P.		
II. Fuel and Light— (1) Firewood and chips (Rawal medium).	37 kg	30.63	3.08	6.07	6.07	197	197
(2) Kerosene, Chavi	5 litres	24.03	1.54	3.15	3.15	205	205
Brand. (3) Electricity charges	Per unit	6.45	0.19	0.28	0.28	147	147
(4) Charcoal— (1) Big Size	37 kg.	35.36	7-47	13-60	13.56	185	185
(II) Patti or Rawal			5-63	10.53	10.56		-5
(5) Match box (Tekka 50 sticks).	Во≖	3 · 53	0.05	0-10	0.10	200	200
Total		100.00					
Index Number Group II						191	191
III. Housing— (2) Rent for selected tenements.	Per month	100.00				124	124
Total		100.00	,				
Index Number Group III						124	124
IV. Clothing and Poot-							
wear— (a) Clothing— (1) Dhoti	Per sq	3 · 57	1 - 28	2.42	2.42	189	189
(2) Sarea	metre.	20.86	1 · 28	2.10	2.48	164	194
(3) Cloth for trousers	,,	5.25	2.62	5-14	5.57	196	213
(4) Long cloth		11.76	1.64	3.62	3.67	221	224
(5) Coloured Poplin	,,	10.14	2.25	4.42	4-42	196	196
Total .		90.88					
						189	200
Index Number Sub-group IV (a))						
(b) Footwear— (l) Shoes— (l) Buta Co.	Per Pair	4.27	17-14	29.65	29·65	174	174
(# Flex Co.			19-30	33.95	33.95		
(2) Chappals— (1) Bat, Co.	-	. 4.85	6-18	10.00	10.00	183	183
(ii) Flex Co.	,,		8.40	17-10	17.10		
Total		9.12		1			179
Index Number Sub-group IV (b).	,					179	1/9

CONSUMER PRICE INDEX NUMBERS FOR WORKING CLASS FOR POONA CITY—contd.

		Weight propor-	Priœ ç	per unit of q	uantity	Index N	lumber
Articlos	Unit of quantity	tional to total ex- ccd tu c	Basic Price	Feb. 1973	March 1973	Feb. 1973	March 1973
1	2	3	4		<u></u>	7	8
IV. Clothing and Foot- wear-confd.			Rs. P.	Rs. P.	R4. P.		
(1) Clothine		90.88				189	200
(2) Foot-wear .		9-12		i		179	179
Total							
Index Number Group IV		100.00				188	198
V. Miscellancous— (a) Fan-Supari— (1) Pan-leaf— (f) Gastan Kachhi.	100	1.08	0.33	1 · 0 0	0.99	303	300
(2) Pan Finished— (1) Poona Marala	1	1.82	0.04	0.10			250
(3) Supari— 1) Manglori	1 _	1	0.45		0.10	250	
	, ,	1 '3'	0.43	0.56	0.55	124	122
Total							1
Index Number Sub-group V(a).		4.47				219	217
(b) Tebacco and Tobacco Products— (1) Bidies—							·
(i) Charbhai	Pundle of 25 bidies.	2.56	0.15	ი•30 ე	ر 0٠30		,
(II) Pawar	•• •• ••		0.15	0.30	0.30	200	200
(2) Cigarettes— (i) Charminar	Pkt. of 10 Cigarcites	1.94	0.15	0٠50 ر	0.50		
(ii) Pila Hathi	••		0.20	0.50	0.50	292	292
(3) Chewing Tobacco— (f) Akoli Jarda No. 1 (if) Akoli Jarda No. 2 (lif) Satara Jarda Total	50 g.	1.92	0-37 0-28 0-31	0·50 0·45 0·50	0·50 0·45 0·50	152	152
Index Yumber Sub-group V(b).		6.42				<u> </u>	213
(a) Ho-se-hold Utilities							
Utensils Brass — (1) Lot	kg.	4.76	7-1-1	16 00	16.00	224	224
Total							

LABOUR GAZETTE-MAY 1973

CONSUMER PRICE INDEX NUMBERS FOR WORKING CLASS FOR POONA CITY—contd.

CONSCRIENT		Weight	Price per	unit of quar	ntity	Index N	lumber
Articles	Unit of quantity	propor- tional to total expenditure	Basic Price	Feb. 1973	March 1973	Eeb. 1973	March 1973
1	2	3	4	5	6	7	8
(d) Washing Soap— (1) I aundry charges	Per Picoo	4 - 23	Rs. P. 0·13	Rs. P. 0-25	Rs. P. 0·25	192	192
(Ordinary Washing and Ironing). (2) Washing Soap BB Chhap.	Cal.e	7.37	0.40	0-72	0.72	180	180
Total .		11-60					
Index Number Sub-Group V(d).						184	184
(e) Medical Care— (1) Patent Medicine— (1) Glycodina Terp	Bottle of 70	17.37	1.89	2.64	2.64	124	124
Vasala (II) Anacin (2) Mixture, Daily Mix-	ml. 2 Tablets	1 - 35	0·12 0·57	0·13 ∫ c·78	0·13 ∫ 0·78	137	137
ture Total		18.72				125	125
Index Number Sub-Group V(e)							
(f) Personal Care— (l) Hair oil, Tata etc.	Small Bottle	3 · 37	1-34	2.69	2.69	201	201
(2) Barber charges — (a) Haircut with shave (b) Haircut	Per Adult	6.52	0·75 0·65 0·20	1·42 1·08 0·33	1·42 1·03 0·33	173	173
(c) Shave (3) Toile: Soap— (a) Lifebuoy (b) Lux		1	0·49 0·49	0.75	υ·75 0·78 }	156	156
(a) Byteo (Family size) (b) Byteo (Small size)	Bottle .	1.98	1·87 0·46	3·25 0·89	3·25 0·89	184	184
(5) Blades— (2) Bharat (b) 6 Morning	Packet of 10 2 Packet of		0.43 0.60	0.90	0.90	180	180
Total .	5 each.	14.20					
Index Number Sub-groun						179	179
(R) Edication and Reading—	/-	g·86	4.85	5-17	5-17	107	107
(1) School Fees for Std VIII. (2) School Books—Std VIII—	1		2.42	3.00)	3.00)		
(t) Sahitya Sarita	Per Copy .	2.55	1.75	2·50 { 1·95 }	2·50 1·95	124	124
(iii) Apala Bhulok (3) News Papers (i) Sakal Daily	Per Copy	2.50	0.07	0.15	0·15 L u·17 }	229	229
Total	. Per Copy	13.91	<u>-</u>				
Index Number Sub-grou						132	132

LABOUR GAZETTE-MAY 1973

1354

CONSUMER PRICE INDEX NUMBERS FOR WORKING CLASS FOR POONA CITY—concld.

			Weight	Price pe	r unit of qu	ntity	Index N	umb
	Article\$	Unit of quantity	proportio- nal to total expenditure	Basic Price	Feb. 1973	March 1973	Eeb. 1973	M:
	1	2	3	4	5	6	7	
}	th) Recreation and Amuse-			Rs. P.	Rs. P.	Rs. P.	•	
	ment— Cinema— Lowest Ciass	licket	6.74	0.52	1 - 25	1.25	240	
	Total .		6 · 7 :			-		
	Index Number Sub-group V(h)						240	
	(I) Transport and Com- nunication— (1, Railway—		1					
	(1) Railway Fare for	Per Passenger	6.46	0.98	1-45	1-45	148	
	(2) Bus Fare— (1) P.M T. Bus fare 3·22 k.m. (11) S. T. Fare 48 k.m.	••	}	$\left. \begin{array}{c} 0 \cdot 10 \\ 1 \cdot 50 \end{array} \right\}$	0·20 2·20	0·20 2·20	173	
	(3) Postage— (1) Single Card	Per card	. 20	0.057	0.107	0.10]		
	(II) M. O. Charges	Rs. 25		0.45	0.65	0.65	172	
	Total .		19.18					
	Index Number Sub-group V(1).						165	
	V. Miscellaneous-			1				
	(a) Pan Supari		4 · 47				219	
	(b) Tobacco and Tobacco Products.	1	6.42				213	
	(c) House-hold Utilities (d) Washing Soap	••••	4.76				224	
	(e) Medical Care	• • • •	11.60				184	
į	(Personal Core		18.72	• • • • •			125	
- {	(x) Education and Read	1	14.20				179	
	(h) Recreation	}	13.91	• • • •			132	
	Amusement (i) Transport and Communication.		19.18	••••			240 165	
	Total		100.00					

CONSUMER PRICE INDEX NUMBERS FOR WORKING CLASS FOR CERTAIN INDUSTRIAL CENTRES IN INDIA

The following table gives the Consumer Price Index Number for Working Class for Bombay, Sholapur, Jalgaon, Nagpur Nanded, Aurangabad, Poona, Madras and Kanpur during February 1973 and March 1973:—

Consumer Price Index Numbers for Working Class of certain Industrial Centres in India for the months of February 1973 and March 1973.

	Bomb	ıy (a)	Sholap	ய (a)	Nagpi	ır (a)
Groups .	February 1973	March 1973	February 1973	March 1973	February 1973	March 1973
Food	227	213	261	274	226	226
Pan, Supari, Tobacco, etc.	225	228	183	178	179	174
Fuel and Light	208	208	182	183	186	186
Housing	118	118	152	152	138	138
Clothing, bedding, footwear	196	198	208	208	222	226
Miscellaneous	173	173	178	178	164	165
Consumer Price Index Number	208	212	232	240	206	207
	Jalgaon		Nanded		Aurangabad	
Groups	February 1973	March 1973	February 1973	March 1973	February 1973	March 1973
Food Fuel and Light Clothing House Rent Miscellaneous Consumer Price Index Number	137	253 184 198 137 173 223	274 177 210 141 182 240	301 178 214 141 183 257	263 168 199 194 177 232	291 168 203 194 177 250
	<u> </u>		l Ma	dras	Kanpur	
Groups	February 1973	March 1973	February 1973	March 1973	February 1973	March 1973
Food	225	228				••
Pan, Supari, Tabacco, Intoxicants.	• 1			••		• •
Fuel and Tiobs	191	191				• •
Clothing	188	198				••
House Rent	124	124				••
Miscellaneous	170	170		•••	••	••
Consumer Daise V	201	204			•••	

BASE (a) Average prices for January to December 1960 = 100.

(b) Average prices for January to December 1961 = 100.

LABOUR GAZETTE- MAY 1973

The following table shows the Consumer Price Index Numbers for Bombay, Sholapur, Jalgaon, Nagpur, Ahmedabad, Madras and Kanpur on base August 1939 equal to 100:—

Month and Year	Bombay	Ahmeda- bad	Sholapur	Jalgaon	Nagpur	Madras	Kanpur
7.1. 1070	800	803	1.033	1,010	1,013		
	808	!	1,032	:	,	• •	
March "	816	799	1,015	1,037	1,013	••	• ••
April	825	803	1,015	1,037	1,018	• •	
May	829	803	1,004	1,047	1,028	• •	
June	850	812	1.047	1,058	1,049	••	
Iuly	858	825	1.078	1,084	1,060	• •	
August ,	842	834	1,104	1,100	1,065	• •	
September ,,	858	834	1,119	1,106	1,065	••	
October "	858	860	1,141	1,116	1,065	••	
November ,.	854	868	1,173	1,0143	1,070	••	
December ,,	863	899	1,199	1,153	1,070	• •	
January 1973	867	! :	1,199	1,148	1,065	• •	
February	880	· · ·	1,214	1,164	1,075	••	

INDEX NUMBERS FOR BOMBAY, SHOLAPUR, JALGAON AND AHMEDABAD ON BASE SHIFTED TO 1944 EQUAL TO 100

	Mo	nth and Yo	ar		Bombay	Ahmedabad	Sholapur	Jalgaon
February	1972							
Marsh		• •	• •	• •	358	276	375	34
April	••	• •	••	• •	362	272	369	35
May	• 1	• •	• •	• •	365	276	369	35
June	••	٠.	• •	• .	367	276	365	35
July	1.	• •	• •		376	280	380	35
August	**	• •	••	• •	380	284	392	30
September	,,	• •	• •		373	287	401	37
October	* #	• •	• •	• • !	380	287	406	37
November	**	• •	• •	• •	380	292	414	37
December	*,	• •	• •		378	299	426	38



Labour Intelligence

INDUSTRIAL RELATIONS IN MAHARASHTRA REVIEW FOR THE MONTH OF FEBRUARY, 1973

Industrial Courts and Tribunals

Name of the Court	No. of applications etc. received dur the month	Break-up of the applications
1	2	3
Under Bomb	bay Industrial	Relations Act, 1946
 Industrial Courts— (a) Industrial Court, Mah rashtra, Bombay. 	na- 14	No. 7 References.
		 Submissions. Appeals. Revision application. Review applications. Criminal appeals. Miscellaneous application. Miscellaneous application (TR) (IC). Appeals under Chapter VII. (regarding S. Os.).
(b) Industrial Court Mal		14 References.
(b) Industrial Court, Mal rashtra (Nagpur Bench)		 Submissions. 10 Appeals. Revision applications. Review applications. Criminal appeals. Miscellaneous applications. Appeals under Chapter VII (regarding S. Os.)
	Total	
II. (a) Industrial Cou Maharashtra (Nag Bench), Cases under sect 16 of the Central Provin and Berar Industrial I putes Settlement Act, 194	pur ion ces Dis-	•••

Total

Name of the Cour	etc. re	of application of app	durin	
U	Inder Industrial	Dispu	ies A	Act, 1947.
III. (a) Industrial Bombay.	Tribunals,	65	27	References. Adjudications.
			33	Applications. Complaints.
	Tota	il	65	
(b) Industrial Nagpur.	Tribunals,	2	1	References. Adjudication. Application. Complaints.
	Tota		2	
IV. Labour Courts—		• •		
Total No. of	Bre	ak-up c	of the	applications received under
Name of the Applica- Court tions,	Industrial E	Disputes		Bombay Industrial

Now	Total No. of		Break-up o	f the	applications receive	d under
Name of the Court	Applica- Industri		Industrial Disputes Act, 1947.		Bombay Industrial Relations Act, 1946.	Industrial Employment (Standing Orders) Act, 1946.
			.) 		4	5
(1) Labour Cour Bombay.	ts, 277	No. 91	Under Sections 10, 10A, 12(5), 33A and 33B.	No. 10	No Illegal strikes . and lockouts.	O. Under Section 13-A.
				18 18	Illegal change. Miscellaneous	15-74.
				24	Matters. Criminal Complain	ts.
		• •	Under Section 33(2)(b).			•
		124	Under Section 33C(2).	• •	Submissions.	
			Under Soution	٠.	References.	

Name of the	Total No. of		Break up of the applications received under						
Court.	Applica- tions etc. received		Industrial Disputes Act, 1947.		nbay Industrial elations Act, 1946.	Industrial Employment (Standing Orders) Aot, 1946.			
1	2		3		4		5		
		No.		No.		No.			
(2) Labour Courts, Poona.	29	19	Under sections 10, 10A, 12(5), 33A and 33B. Under Section	1	Illegal strikes and lockouts. Illegal change Criminal comp		Under Section 13A.		
		2	33(2) (p). Under Section 33C (2). Under Section 36A.	6	Submissions. References. Miscellaneous applications.				
		1	Miscellaneous application.						
Total		22		7		··-			
(3) Labour Court, Kolhapur.	22	1 12 	Under Sections 10, 10A, 12(5), 33A and 33B. Under Section 33(2)(b) Under Section 33C(2). Under Section 36A. Miscellaneous application.	1 7	Illegal strikes and lockouts. Illegal change. Criminal complaints. Submissions. References. Miscellaneous applications.	•••	Under Section 13-A.		
T	otal	14	-	8					
(4) Labour Courts, Nagpur.	97	20 44 2	Under Section 10, 10A, 12(5), 33A and 33B Under Section 33(2) (b) Under Section 33C (2). Under Section 36A. Miscellaneous	 15 16	Illegal strikes and lockouts Illeal change Criminal complaints. Submissions. References Miscellaneous applications.	••	Under Section 13A.		

	Total	Break-up of	Break-up of the applications received							
Name of the Applica- Court tions, etc. received		Industrial Disputes Act, 1947	Bombay Industrial Relations Act, 1946	In En (S						
1	2	3	4							
(5) Labour Court, Akola.	12	No. 5 Under Sections 10, 10A, 12(5), 33A and 33B. Under Section 33(2) (b) 3 Under Section 33C(2) Under Section 36A Miscellaneous applications.	 o. Illegal Strikes and lockouts Illegal change. Criminal Complaints. Submissions. References. Miscellaneous application. Reinstatments. 	No						
	Total	8	4	• •						

V. Labour Court, Nagpur

Break up of the appreciate the Central and Berar Disputes Settlem 1947.

Tctal

Wage Boards-

Implementation recon-

Only one reference was received by the Wage Board for Sugar during the month under review. Its break up is as under:—

Type of references		Received by the Wage Board for						
1		Cotton Textile Industry 2	Silk Textile Industry 3	Sugar Industry.				
Remanded references Modification applications	• •	• • • •		1				
applications	٠.	• • • •						

nder ection BA.

plication ction 16 rovinces adustrial ent Act,

Industry

Total

5

1

An analysis of disputes handled by the Conciliation Machinery in the State during Conciliation February 1973 under various Acts is given below:

(a) Cause-wise analysis of the cases received during the month:—

(a) Calise-Wise May	133003 / 510	Employment, leave hours of work and Miscellaneous causes	Total
(1) Industrial Disputes Act, 1947	148	255 7 1	403 43 4
(2) Bombay Industrial Relations (Extension and (3) Bombay Industrial Relations (Extension and Amendment) Act, 1964 Total	187	263	450

(b) Result-wise Analysis of the cases dealt with during the month:—

	Pending at the begin-	No. of cases received during	Settled amicably	Ended in failure	With- drawn or not pursued by parties	Clozed	Total handled (3 to 6)	nt the end of the month
Act	ning of the month	the month 2	3	124	5	83	7 406 27	1091 226
I.D. Act, 1947 B.I.R. Act, 1946 B.I.R. (Ext. and	1094 210 17	403 43 4	90 6	10	11		433	1,338
Amdt.) Act,196- Total	1 321	450	96	134	120	ved durin		onth under

Industry-wise and district-wise analysis of the cases received during the month under Bombay Industrial Relations Act, 1946 and Bombay Industrial Relations (Extension and Amendment) Act, 1964, are given below:

Act	Cotton Textile	-	Woollen Textile	Textile Processing	Hosiery 6	Banking 7	Sugar 8	Electri- city Indus- try 9	Irans- port Indus- try 10	11 43
B.I.R. Act, 1946	14	2		6	2	Bidi	Cinema	Local	Other	Total

B.I.R. Act, 1946	14								Other	Total
				·	Shops	Bidi	Cinema	Local Bodies	Other Misc.	10
Act	Textile	Paper	Printing	Press Industry		7	8	9	10	
1	Industry	Paper Industry 3	4	5	6	-			1	4
			·\		T		•••	·	l	ì
B.I.R. (Extension	3					}	}			·
and Amendment			1	1	.\	.	.	.1	•	

District-wise analysis is given below:

District-wise analy	sis is giv	en belo)w :— 	Sholapur	Satara	Sangli	Kolh-	Ahmed- nagar	Total
Act	Bombay	Dhulia	Poona	Snompar	6	7	8	10	43
1	2	3	4	1-2	3		20	l	
B.I.R. Act, 1946	11	2	5	.	.!		Buldhan	To	tal

		_1		4119	Dilling	·
		Wardha	Chanda	Akola		4
Act	Nagpur	Wardia			••••	
B.I.R. (Extension and	4				<u> </u>	<u> </u>
Amendment) Act. 1964.	1		·			u Romi

nor ware registered under the Bomb Awards, etc.



INDUSTRIAL DISPUTES IN MAHARASHTRA STATE DURIN

				• •	81
Disputes in January 1973	• •	• •			10
Work People involved		• •	• •		1
				• •	1
Working days lost			· Ganta	d due	· to

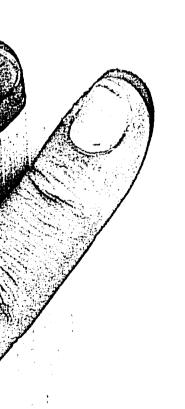
The number of disputes and number of workers affected due to activity in Maharashtra State during the month of January 1973 have in decreased as compared to the previous months, there was rise/fall in lost.

disputes in The figures for the month under review show 80 involving 10.932 workers and a time loss of 1,23,371 man-days as o disputes in December 1972 with 20,952 and time loss of 1,58,513 man-days.

Sixteen of the total disputes in progress during January 1973 w 31 in the Engineering Industry and the remain were in other industries, forty two of the total disputes involving 5,79 were actually recorded during the month while 38 disputes involv workers were carried over from the previous month.

The following table gives an analysis of industrial disputes by industries:—

industries .	Number o	f disputes in p	rogress	Number of Work-	
Industry Group	Started before beginning of January 1973	Started in January 1973	Total	people involved in all disputes in January 1973	
	1				
Textile	7	9	16	1,982	
Engineering .	. 18	13	31	5,107	
Miscellaneous .	. 13	20	33	3,843	
Total, January 1973 .	. 38	42	80	10,932	
Total, December 1972.	. 31	63	94	20,952	



1362

Thirty Nine of the disputes arose over questions of "pay allowances and bonus issues" 38 related to "retrenchment and grievances about personnel two on leave and hours of works and the remaining one were due to other causes.

Out of the 49 disputes that terminated during the course of the month 10 were settled either entirely or partially in favour of the workers 32 in favour of the employers, while the result of the remaining seven disputes were indefinite.

---+[][]----

PROGRESS OF IMPORTANT INDUSTRIAL DISPUTES IN MAHARASHTRA STATE DURING THE MONTH OF JANUARY 1973.

- 1. The Bombay Metal and Alloys Manufacturing Co. Ltd., Bombay and its sister concern at Thana.—The strike in the Bombay Metal and Alloys Manufacturing Co. Ltd., Bombay and sister concern of Thana which commenced from June 10th 1972, affecting 600 workers over their demands for higher Dearness Allowance and Bonus. The strike continued till the end of month.
- 2. Oil Seals Mfg. Co. Pvt. Ltd., and its sister concern, Bombay.—The workers of the Oil Seals Mfg. Co. Pvt. Ltd., and its sister concern at Bombay employing about 455 workers resorted to strike from 23rd October 1972 over their demands for increase in wages. The strike continued till the end of the month.
- 3. Ajay Textile and seven other concerns at Bombay.—The strike of 880 workers employed in Ajay Textile and seven other concerns at Bombay, which commenced from November 13th 1972 over their demand for increase in Wages. The strike ended on 14th January 1973 causing 36,986 mandays lost.
- 4. Ghatge and Patil Industry, Uchgaon, Kolhapur.—The strike in the Ghatge and Patil Industry at Uchgaon (Kolhapur) which commenced from January

LABOUR GAZETTE MAY 1973

1364

ABSENTEEISM STATISTICS FOR THE MONTH OF FEB (COTTON TEXTILE)

The Textile Industry

The statistics of absorteeism in the Textile Industry in the Stanfitra are compiled from the mills at seven important Textile Cviz., Bombay City, Sholapur, Nagpur, Jalguon, Akola, Aus Nanded.

Returns were received from 63 Mills i.e. 79 75 per cont, a during February 1973. The average absenteeism in the Texti those contres amounted to 16.23 per cent as against 15.05 per evidus month.

The following table shows the average percentage of absenteels centres for the month of February 1973 on the basis of information working shifts:

	Contro	Numbe Working 2	shed	Porcon- tage column 3 to column 2	Selio	No. of mana daya abaent	1
	والمرابعة والمتعارض والمتع			,			- asu
	1. Benchay .	5#	47	81 01	11,82,467	 6,01,570	17
	Z. Sholapin	7	5	/1°43	2.99,710	าบ,กสบ	19
	3. Julgaem	3		100 00	91,416	12,787	13
	4. Haupur	. 7	1	50 00	7.06,413		
	2. Akola					,	
	n. Amangalian			100 00			
	To Hambert				n, 544)	993	11
	to and		'	100 00	16,800	13,407	20
	B. Office Conting	, ,		71 44	2,91,697	287/30	13

NIGHT SHIFT IN COTTON MILLS IN BOMBAY

At the beginning of March 1973, there were 48 mills in Bombay City Working Night Shift and the number of men doing night work was 78,978.

---[][]---

LABOUR TURNOVER IN COTTON TEXTILE UNDERTAKINGS FOR FEBRUARY 1973.

In all 61 Cotton Textile undertakings in Maharashtra State employing 2,18,813 workers on an average recorded an average percentage of Labour Turnover of 2·13 for the month of February 1973. The increase in employment of Labour (accession) was reported to be 1·28 per cent. Whereas the extent of decrease in employment (separation) registered in the total labour employed in all undertaking was 0:85.

The following table indicates the correlation of labour turnover with the size of establishments:—

LABOUR TURNOVER FOR MAHARASHTRA STATE FOR FEBRUARY 1973.

		1 LDICO				
Group	No. of workers	Accession	Separa- tion	Flux	Labour Increase	Labour Decrease
Upto 100	98	12: 24	13. 27	25.21	••	1.03
101 to 500			• .•		•	••
501 to 1,000	5,320	1 · 20	0. 62	1.82	0.58	••
1,001 to 2,000	7,178	1 43	0:50	1.93	0 93	••
More than 2,000	2,06,217	1.27	0.87	2 · 14	0.40	• •
All Page 111		1.20	0:85	2. 13	0.43	• •

973

haate ind

ills in he

en all

|**-**|It may be seen that the rate of labour turnover was the highest viz. 25 per cent in establishment engaging upto 100 workers, while it was low viz. 1.82 per cent in undertaking employing upto 501 to 1,000.

Considering the labour turnover according to centres, it may be observed that the highest rate of labour turnover viz. 3.82 per cent was record in Aurangabad Centres, whereas Sholapur area registered smallest rate of 1.76 percent. The following table indicates percentages labour turnover in cotton textile undertakings in different areas of the State

CENTRE-WISE LABOUR TURNOVER FOR FEBRUARY 1973.

Centre		N - 6	Rate per 100 workers							
Centre		No. of workers	Accession	Separation	Flux	Labour	Labour Decrease			
Bombay ké	••	1,82,673	1 · 34	0.82	2.19	0.49				
Sholapur	•.•	15,465	0.48	1 · 28	1: 76		0.8			
Dhulia	••	}								
Jalgaon	-	9,256	2: 33	0·22	2. 55	2· 11	• • • •			
Aurangabad		813	2. 71	1.11	3.82	1. 60				
Nagpur	• •	9,008	0. 78	1.12	1.93		0.3			
Other Centres	• •	1,598	1.88	0.13	2.01	1.75	• • • • •			
All Centres		2,18,813	1:28	0.05						

LABOUR GAZETTE-MAY 1973

As regards labour turnover in Bombay City more or less the some trends are noticeable in the State as a whole could be seen from the following table—

LABOUR TURNOVER FOR BOMBAY CITY FOR FEBRUARY 1973.

Group		No. of		Rate per	100 workers				
		workers.	Accession	Separa- tion	Flux	Labour increase	Labour Decroase		
Upto 100	••	51	23. 53	25·49	49 02	• • •	1 · 96		
101 to 500	••	••••	•••	• • •	•••	••••	••••		
501 to 1,000	••	2,492	0·72	0.26	1.28	0·16	•••		
1,001 to 2,000	•••	4,631	0.80	0. 67	1.47	0·13			
Over 2,000		1,75,499	1.32	0- 85	2·20	0. 20	••••		

LABOUR GAZETTE—MAY 1973

The percentage of labour turnover in establishments engaging up to 100 The percentage of labour turnover in establishments ongaging up to 100 workers was 49.02 whereas it was only 1.28 in concerns engaging up to 501 1168

In Sholapur the highest rate of labour turnover of 1.77 per cent was recorded in mills engaging over 2,000 employees. This can be seen from the to 1,000. following table :-

LABOUR TURNOVER FOR SHOLAPUR FOR FEBRUARY 1973.

			Rate pe	r 100 work	ers	T a bour
Group	Number of workers	Acces- sion	Separa- tion	Flux	Labour Increase	Labour Decrease
Jp to 100						···
						200
101 to 500 501 to 1,000	2,015	1.19	0. 20	1. 69	0.69	
						(1), (1, 1)
1,001 to 2,000	13,450		1 · 40	1.7	7	1:
Over 2,000 All Establishme			_	3 1.7	6	0.777

WOR MA

Durin 281 cas in this Out of wise b

(i)

(ii

WORKING OF THE WORKMEN'S COMPENSATION ACT, 1923 IN MAHARASHTRA FOR THE QUARTER ENDING SEPTEMBER, 1972

During the quarter ending September 1972, in the State of Maharashtra 281 cases of Workmen's Compensation were disposed off. The total disposal in this quarter was more by 48 cases as compared to the previous quarter. Out of these 281 cases, 265 cases were from Greater Bombay. The Industry-wise break-up of 281 cases is as follows:—

Industry				No. of cases
(i) Engineering	• •	• •	• •	49
(ii) Building and Road Con-	struction	• •	• •	50
(iii) Transport Service	· •	; • •	••	106 min
(iv) Miscellaneous	• •	••		76 *****
			Tot	al 281
				geographic breathing
In this quarter 184 cases of Compensation Act. The resu	of proceedi	ings were e proceed	held unde	er the Workmen's
Compensation Act. The resu	ilts of thes	ings were e proceed	held unde	er the Workmen's
In this quarter 184 cases of Compensation Act. The result of the Proceed (i) Compensation awarded	ilts of thes lings	ings were e proceed	held unde	er the Workmen's ven below:
Compensation Act. The result Details of the Proceed	ilts of thes lings	ings were e proceed 	held unde	er the Workmen's ven below: No. of cases. 113
Details of the Proceed (i) Compensation awarded (ii) Dismissal	ilts of thes lings	ings were e proceed 	held unde	er the Workmen's ven below: No. of cases. 113
Details of the Proceed (i) Compensation awarded	ilts of thes lings	ings were e proceed 	held unde	er the Workmen's ven below: No. of cases. 113

.

184

Total ...

LABOUR GAZETTE—MAY 1973

The Statement 'A' showing industry-wise break-up of proceedings and memoranda of agreements is given below:— 1370

					MENT '		Regis'	tration of reements		- Grand Total	
Nature of Industry	Compe sation awards	en- Dismi 1 suls	5- With- draws		y and other miscell- aneous applica tions	•	Agree- ments Re- gistere	refused			
1	2	3	4								1
Group II—											6
Secondary Production		4	2			(·	·	8	49
Textile Industry	• •	29	5	3	3	1 4	ĭ		••	. •	••
Engineering	• •	29		• •	• •	••	•	• •		• •	
Metals	• •	• •	••			• •	1			4	
Chemicals	••	1		• •	1	• •	5	4	• •		••
Food, drink	• •	3	-	••	• •	• •	. •	• •	• •		• •
Tabacco	• •	••	• •		• •		• •	• •	• •	2	3
Wood working, fur	nituro	• •	• •		1		1	2	• •	1	4
Paper and printing	E	• •	• •	• •	• •		3	1	• •	*	2
Stone, Brick and	Glass	2	1 -	• •			2	• •	• •	• •	50
Leather	• •	••	2	••	3	1	50	• •		• •	· · ·
Building and Road tructions.	i Cons-		6	18		1	8	34	••	34	42
Miscellaneous	••	3	2	2	••					48	10
Group III			10	3	2		58	46	2	40	
Services Transport	••	43				1	4	• •	• •	• •	P
Public Administ	ration	ı	1	1	• •		5	• •	• •	131	
Communication		. 5	• •	• •		,		95	2	97	2
Total	,	. 113	30	27	10	4	184				(

The of Rs. the an uere! proce parti

LABOUR GAZETTE-MAY 1973

COMPENSATION PROCEEDINGS

The Commissioner of Workmen's Compensation awarded compensation of Rs. 4,80,267 during the quarter under review. In the preceding quarter the amount of compensation awarded was Rs. 5,80,232. In all 110 proceedings were held in respect of fatal accidents during the same quarter. Out of other proceedings five were of permanent total disablement, 53 were of permanent partial disablement and 16 were of temporary disablement.

The table showing an amount of compensation paid to the workers and sature of injuries is given below:—

STATEMENT 'B'

Nature of Injuries		in	Original (compensation of favour of	ion settl	ed	V	No. of vithdrawal cases	No. of dis- missal cases	cases :	lo. of Reviews Gra covery and other To ases miscell- ancous			
		By lur	np-sums b	y instaln	nents			04303		lications			
		No. of cases	Total amount	No. of cases	Total amount ty instal- ments. (monthly)								
1			3	4	5	6	7	8	9	10	11		
ual		59	3,82,999	4	390	63	18	23	2	4	130		
rmanent disablement.	tota	al 3	9,96	5	••	3	••	1	1	• •	5		
rma nont disablement.	parti	al 41	83,26	1	••	41	4	3	5	••	53		
	isabl e-	6	4,042	2	••	6	5	3	2	••	16		
Total		109	4,80,26	7 4	390	113	27	30	10	4	184		

REGISTRATION OF AGREEMENTS

There was no case of fatal accident. There was no case of perm disablement, but there were 88 cases of permanent partial Disabler cases of temporary disablement. The gross amount of agreed corwas Rs. 1,06,865 as against the compensation of Rs. 97,364 in the quarter.

The following table classifies these agreements according to the injuries and the total amount of agreed compensation.

STATEMENT 'C'

		Manner of Settlement by agreed compensation				Regis tion refus	
Nature of Injuries	-	By lump-sums By instalr			talments	7	
	•	No. of cases	Total amount	No. of cases	Monthly amount	•	
1		2	3	4	5	6	
Fatai	• •	••	••	••	• •	₹. ••	
Permanent disablement	• •	• •	••	• •	••	. •	
Permanent Partial disablemer	ıt	86	1,03,797	••			
Temporary disablement	• •	9	3,068	• •	. • •	••	
Total .	•	95	1,06,865		••		



WORKING OF THE TRADE UNIONS ACT, 1926 IN MAHARASHTRA STATE

REVIEW FOR THE MONTH OF MARCH 1973

On the 28th February 1973 there were 2,872 Trade Unions registered under Trade Unions Act, 1926.

30 Trade Unions were registered under the Trade Unions Act, 1926 by the Deputy Registrar of Trade Unions, Bombay, the Deputy Registrar of Trade Unions, Nagpur, the Deputy Registrar of Trade Unions, Poona and the Deputy Registrar of Trade Unions, Aurangabad during the month of March 1973.

They are as follows:—

otal

d 9 ion

ing

of

3.	Bombay Division Nagpur Division Poona Division Aurangabad Division	••	26 Nil Nil 4
	Total		30

Dissolution of two unions viz:—1. Engineering Consultants Employees Association bearing registration No. 6,360 has been recorded on 22nd day of March 1973, 2. Indian Woollen Mills Federation, Bombay bearing registration No. 4530, has been recorded on 21st March 1973 by the Deputy Registrar of Trade Unions, Bombay.

The total number of registered Trade Unions thus stood at 2,900 at the end of the month of March 1973.

BOMBAY DIVISION

Serial No.	Name of the Union and Addresses	Registration No.	Name of the President	Name of the General Secretary
1	2	3	4	5
1	Bidi Nokar Sangh (INTUC) Sinnar, C/o H. No. 413, Shimpi Ali, Sinnar,	6666, 3rd S March 1973.	Shri S.S. Deshmukh	Shri R. Y. Kankate.
2	District-Nasik. Gumasta Mandal, Malegaon C/o Murli-	6667, 5th Si	nri P. K. More	Shri A. A. Sonawane.
	dhar and Co., Rath Galli, Panch Kandil Malegaon, Dist-Nasik.	March 1973	Shri S. R. Kulkarni	Shri B. Mohan Rao.
3	The Shirping House Canteen Employees Association P. D'Mello Road, Carnac Road, Bombay-1 BR.	6668, 5th S Murch 1973		
4	The Autogenus Welding and Repairs Co.	6669, 5th	Vacant	Shri A. S. Joshi.

Registration No.

3

Name of the President

Name of the General Secretary

5

Shri G. B. Pala

Shri S. P. Ras

Shri B. S. C

Shri S. R. Raut ...

27th Shri P. C. Cherian

28th Shri M. A. Mirzani

Shri R. J. Vyavahare Shri S.G. Ahi

Serial

No.

1

Name of the Union and Addresses

2

15 Strand Hotel Employees' Union C/o Strand Hotel, P. J. Ramchandani Marga, Bombay-1.

16 Shramik Kamgar Union C/o Sumantrao Raut, Karj at (C. Rly.) Dist--Kolaba.

Municipal Workers Sangh, Manmad. Sardar Patel Road, Manmad, District

Bombay Co-operative Employees Congress C/o 198 Belgram Road, Kurla, Bombay-70.

19 All India Godrej Soaps Employees Union, 6684,

5 F	Pophali Power House Workers Union 6670, 6th Shri T. B. Patil Shri D. T. Thorat.
	At and Post- Pophali, District-
	Ratnageri. Gotha Kamgar Union, Nasik 1995, 6671, 7th Shri S. Kalamkar Shri N. Malusate. Somwar Peth, Purusottam Vadanere March 1973. Road, Nasik.
7	Aristo and Blow Plast Employees' Union, 6672, 7th Shri L. R. Nikam Shri Bhai Kansata, Nasik. Aristo and Blow plast Employees March 1973 Union Nasik. (Satpur), House No. 447, Nasik.
•	Bombay Mineral and Allied Industries 6673. 13th Shri S. K. Lone Shri R. S. Yadav. Employees' Union. Sewree Gadi Adda Chawl Committee Office, Sewree, Bombay 15.
	The Central Railway Traffic and Control 6674, 13th Shri M.D. Sarin . Shri J. N. Sharman Direct (Gradute) Supervisors' Association. Block No. RB-IV, 785, Zonal Training School, Central Railway, Bhusawal.
	Kodak Employees Union. C/o National 6675. 13th Mrs. I. Sequeira Shri S. N. Karkets Federation of Commercial Employees. March 1973 31, Wellington Street, Bombay 2.
1	1 Bombay Municipal Corporation Ward 6676, 20th Shri C. L. Mirchandani Shri C. V. Bhatt. Officers Association. C/o C. V. Bhatt. March 1973 Vivekanand Villa, S. V. Road, Andheri, Bombay-58.
1	2 Uran Nagarpalika Kamgar Sanghatana. 6677 21st Shri N. R. Tungekar Shri M. H. Sang Uran Kot, Near Raghoba Mandir, March 1973 Uran, District—Kolaba.
1	 Maharashtra Sahakari Chitnis Federation 6678, 22nd Shri R. B. Lonakar Shri B. D. Thoracher C/o D. R. Gole, At Talegaon Post March 1973 Poyange, Taluka Panvel, Dist—Kolaba.
	4 Grimault Employees Union C o Laborato- 6679, 23rd Shri P. Pinto Shri C.S.K. Muries Grimault Pvt. Ltd., 20, Haines March 1973 Road, Bombay-11, BC.
1	15 Strand Hotel Employees' Union C/o 66°0, 26th Shri S. Jagannathan Shri K. B. Mu Strand Hotel, P. J. Ramchandani March 1973.

6681,

March 1973

March 1973

6682, 27th March 1973

26th

Scriat	•	Registration No.	Name of the President	Name of the General Secretary
	2	3	4	5
20	All Inda L.I.C. Supervisory Staff Association C/o C. R. Naik, Shanta Bhavan,	6685, 30th March 1973.	Shri S. Bhusan	Shri S. Mukarji.
	10, St. Xavier School Street, Vile Parle West, Bombay-56,	Maich 1973.		
21	Mohatta and Heckel Ltd., Workers Union, Shilphata, Khopoli, District Kolaba.	6686, 30th March 1973.	Shri M· R. Agashe	Shri J. L. Ambre.
22	B.B.C. Employees Union. A 'Doshiwadi, Opp. Sarvodaya Hospital, Ghatkopar, Bombay-86.	6687, 30th March 1973.	Shri S. K. Iyengar	Shri K. Y. P. Walavalkar,
23	The Macmillan Co. of India Ltd., Employ- yees Union. Co. The Macmillan Co. of India Ltd., 276, D. N. Road, Near Khadi Bhandar, Fort, Bombay-1.	6688, 31st March 1973.	Shri D. A. Desni	Shri G. S. Rajadhayksha.
24	The Plastic, Rubber, and Engineering workers UnionA/11Matunga Labour Camp, Matunga, Bombay-19.	6689, 31st March 1973.	Shri T.P.C. Nair.	Shri K. Shetty.
25	Koyana Jal Vidyut Karmachari Sangh. Co. QR. No. F-13/4, At & Post Pophali, Taluka Chiplun, District Ratnagiri.	6690, 31st March 1973,	Shri G. R. Desai	Shri V. C. Shinde.
26	The Motwane Manufacturing Co. Employ- yees Union. Motwane Mfg. Co. Pvt. Ltd., Gyan Baug, Nasik Road.	6691, 31st March 1973.	Shri M. C. Jagtap	Shri S. L. Maralkar.
27	Maharashtra Mechanical Employees Association, Nanded, Mazdoor Manzil, Mill Road, Nanded.		Shri K. P. Nair.	Shri V. Jadhav.
28	Rashtriya Tex-com-Shramik Sanghatana, Nanded, Mazdoor Manzil, Mill Road, Nanded.	AWB-247 16th March 1973.	Shti J. S. More	Shri V. Jadhav.
29	Marathwada Rashtriva Bidi Mazdoor Sangh, INTUC Karvalaba, Jaffar Gate, Aurangabad.	AWB-248 16th March 1973.	Shri Mahesh Joshi	Shri V. Jadhav.
30	Marathwada Foot path Union Aurangabad 806, Shah Bazar, Aurangabad.	AWB-249 26th March 1973.	Shri M. A. Sami Bharuka.	Shri N. Sitaram.

de.

the cretary

oret.

usare.

nsara.

dav.

arma.

kera.

ţŧ.

ıgr.

at.

rthy.

ni.

:10.

WORKING OF THE EMPLOYEES' STATE INSURANCE SCHEMI MAHARASHTRA DURING MARCH 1973

Non-Medical Side

The following table shows the registration of employees and pay of cash benefit under the Employees' State Insurance Schome d March 1973 :-

	Registration	During the t	nonth	Sinco 1st April 19		
Serial No.	Kegiwani.	Bombay	Nappur	Bombay	Nag	
	Employment Inquiry Benefit					
1	and the second second	19,925	568			
2	Net No. of IPs entitled to medical care at the end of the month.	9,02,445	28,426			
3	No. of accident reports received	5,834	643	68,725	(
4	No. of Temporary Disabusement Benefit payment.	5,198	835	58,306	7	
5	Amount of Temporary Disabusement Benefit Paid Ra.	2,99, 44-40	29,788+20	32,56,092.50	2,7	
6	No. of cases referred to Medical Board (fresh)	::00		4,565		
7	No. of cases decided (aniditted) (a) Partial permanent disablement (Total permanent disablement)	314		3,359 3,356 3		
8			8,056+31	57,79,558.89	87	
9			• • •	6		
10	No. of dependants Benefit	49	• • • •	257		
11	Amount of D. B. Paid Rs	1,01,131 (50	1,715:45	10,01,302.57	20	
12	,.	57,874	6,485	6,31,089		
13		2,84,552		31,27,088		
14	4 Amount of sickness benefits paid Re.	15,07,779 90	1,54,734.60	1,55,68,870 - 69	15,0	
1					_	
	Maternity Benefitx.		,			
1	6. No of fresh materalty cases admitted	227		2,547		
1	7 No of Maternity Benefits days			1,99,304		
1	B. Amount of Meternity Benefits paid Rs			• •	•	

Decisions of the Court on application filed by the employees State Insurance Corporation, Bot various legal provisions of the Employees State Insurance Act, 1948.

Section under which action taken

FATAL INDUSTRIAL ACCIDENTS AND INDUSTRIAL DISEASES IN MAHARSHTRA DURING MARCH 1973

During March 1973, 6 work people in the state of Maharashtra whose death occurred by the accident in course of their employment were reported during the month of March 1973.

Industrial Accidents

20. Food except beverages

		Industri	al Diseases	3			
		1		· · ·		6	_
<i>(h)</i>	Plastic articles	• •	• •	• •	• •	• • •	
399.	Manufacture indu	istries not	elsewhere c	lassified	• •	1	
39. M	iscellaneous industr		• •	ı .c-q		1	
(<i>d</i>)	Rough castings	. •	• 4 •	• •	• •	• •••	
	Ferrous		• •			. · · · 1 · · · ·	, :
	sic metal industries	3				• • • •	ر
339. else	Manufacture of where classified.	non-meta	llic minera	d product	s not		
and C	ŕ			•		1 1 ,	
	Basic Chemicals i a) Artificial manu		ertilizers	•.•	••	2	•
31. <i>Ch</i>	emical products (an	d chemical) Products		·		٠.
206.	Manufacture of b	akery prod	lucts	• •	•	1	
20. 20	ou encept severage						

NIL



1378

MONTHLY PROGRESS REPORT FOR THE MONTH FEBRUARY 1973

Employment situation in general in Maharashtra State for the February 1973.

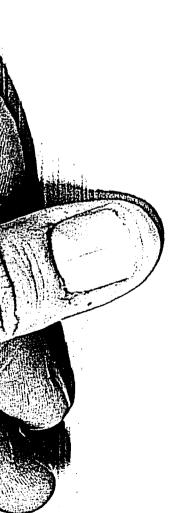
Upward trend in placements was maintained during February 1 number of vacancies notified to Employment Exchanges, however during the month.

The number of applicants placed during February 1973 rose to 3056 in January 1973 and 2932 in December 1972. Placements has marked improvement at District Employment Exchange, Osman as against 26, District Employment Exchange, Buldana 104 as again District Employment Exchange, Kolhapur 152 as against 50. Place District Employment Exchange, Buldana are reported to have increased bulk vacancies of Road Karkoons in Building and Communication December 1973. At the other two Employment Exchanges follow up action on submerovided a boost to the placements.

Total demands notified to Employment Exchanges receded to 7016. Sectorwise comparative position of vacancies notified is given

			•
Central Government	• •	• •	1253
State Government	• •	• •	1710 ::
Quasi Government	• •	• •	1113
Private	• •	• •	2940
	Total	• •	7016

The abovementioned statistics show that there is a marked fall in of vacancies from the Private Sector as compared to the previous metall in the notification of vacancies from Private establishments observed at Regional Employment Exchange, Bombay, 292 in Fagainst 391 in January, Sub-Regional Employment Exchange, Bombay, 292 in Fagainst 706, District Employment Exchange, Satara 5 as against Employment Exchange, Wardha 1 against 166 and the Special Exchange for Colliery, Ballarpur 2 against 78. The fall at Waindicates its normal position as in the previous month bulk seasons were notified by Ginning and Pressing fortuning



LABOUR GAZETTE—MAY 1973

II. Appreciation of Statistics Rendered—

- (a) Registration.—27635 applicants were registered with Employment Exchanges in February 1973 as against 32651 in January 1973.
- (b) Vacancies Notified.—6321 vacancies were notified to the Employment Exchanges in February 1973 as against 7016 in January 1973.
- (c) Submission.—29066 submissions were made by Employment Exchanges in February 1973 as against 31101 in January 1973.
- (d) Placements.—3117 applicants were placed by Employment Exchanges in February 1973 as against 3056 in January 1973.
- (e) Employers using the Exchanges.—1330 employers notified vacancies to Employment Exchanges at the end of February 1973.
- (f) Live Register.—There were 623203 applicants on the Live Register of Employment Exchanges at the end of February 1973 as against 618540 in .January 1973.

IV. Vacancy Clearing—

V. Vacancy Clearing— (a) Fresh vacancies circulated by S. E. C. O	59
(a) Fresh vacancies circulated by	•
(b) Vacancies filled during the month	Nil
(a) Vacancy Exchange	1
(b) Other Exchanges	1729
(c) Vacancies at the end of the month under limited or unlimited	• • • •
(c) vacancies at the end of the size	482
circulation—	. –
(1) Less than 3 months	128
(2) More than 3 months but less than 6 months	1119
(3) More than 6 months	

Interesting Placements—

· mieresiin	g I tacements	Civil Engineering was placed
Akola	(1) One diploma h	older in Civil Engineering was placed Superintending Engineer, Road Project n Rs. 350 per month.
	Circle, Akt la	n locad as Junior

- .. (1) Two B. E. (Civil) candidates were placed as Junior Engineers (Civil) with the Superintending Engineer, Aurangabad Public Health Circle, Aurangabad on Aurangabad Rs. 475 p.m.
- (1) One M. Com. candidate was placed as Cost Accountant with the Dean, Government Ayurvedic Unani Nanded ... Pharmacy, Nanded on Rs. 374 p.m.

iof

The T-d

:om IRC 203 Sud

s et e to eat. has

om

:--

1

1

6. 3

1

ion The nly 25

574 rict ent nly

cies

of ent

LABOUR GAZETTE—MAY 1973 1380 (1) One candidate was placed as Labour Welfare Office R.E.E., Bombay with Khira Steel Works Private Limited, Bombay of Rs. 350 plus Allowances. (2) One candidate was placed as clerk with Indian Over seas Bank, Bombay on Rs. 386 p.m. (3) One candidate was placed as Stenographer with Indian Dairy Corporation, Bombay on Rs. 600 p.r (4) Four candidates were placed as Assistants wi Corporation of India, Bombay Rs. 650 p.m. (1) Two Degree holders in Electrical Engineering we Ycotmal placed as Jr. Engineers with the Superintending En neer, Nagpur Irrigation Circle, Nagpur on Rs. 441 p. (2) One Degree holder in Civil Engineering was placed Ji. Engineer with Superintending Engineer, B. & Circle, Amravati on Rs. 441 p.m. (3) One Agricultural Grade (S/T) was placed as Pla Quarantine Inspector with the Asstt. Plant Patholog Plant Quarantine and Fumigation Station, Bomb on Rs. 381 p.m. (1) Two candidates were placed as overseers (Ci Poona with the Divisional Manager, L.I.C., Jeevan Prakash Poona-5, on Rs. 400 plus allowances. (1) Two M. A. and M.C. on post-gragduates (S/C) v Osmanabad placed as Saving organiser, with the Collector, Osma bad on Rs. 345 p.m. (1) One B. E. (Mech.) candidate was placed as Satara Engineer with the Superintending Engineer, B. Circle, Kolhapur on Rs. 411 p.m. (2) One B. E. (Civil) candidate was placed as Jr. Engi with the Superintending Engineer, Kolhapur Irriga Circle on Rs. 411 p.m. Nasik (1) One candidate holding Diploma in Mecha Engineering was placed as Journeyman with Security Press, Nasik Road, on Rs. 400 p.m. Dhulia (1) One candidate was placed as Asstt. Lecturer in M nical Engineer with the Principal, Government

technic, Dhulia on Rs. 489 p.m.

LABOUR GAZETTE-MAY 1973

Appreciation of work done for Special type of applicants.

			Reg	gistration	Placements .	Live Register
	A. B. Standard Displaced persons Discharged Government Women I. T. I. Trainees Ex. Servicemen	Employees	•••	287 12 32 3,262 378 607	97 1 37 173 141 198	5,551 349 1,460 78,854 12,286 5,913
	Part-time Employment s	eekers:—		·		
	(a) Registered(b) Placed(c) Vacancies notified	••	• • • • •	 5 6		i
•	Recruitment to Arm For	rces :— Army		Navy	Airforce	Total

(a) Ex-servicemen (b) Others Physically Handicapped applicants registered with normal Employment changes (other than the Special Employment Exchange for Physically Indicapped) in the State during February, 1973.

Catogory	No. of Registra- tion affected during the month	No. of place- ments affected during the month	No. of Live Register at the end of the month	
Blind Deaf and Dumb Orthopaedically Handicay Respiratory Disorder	31 3 pped 60	 ii	182 33 1,082	
Total .	. 94	11	1,297	

rese stuff training classes were held at 22 Exchanges.

Staff Training:

Work done by Universities Information and Guidance Bureau dur XII. month of February 1973.

month of February 1973.	the same of the sa				
Name of University	Registration	Vacancies notified	Placements No obtained 'R		
 U.E.I. & G.B., Bombay U.E.I. & G.B., Poona U.E.I. & G.B., Nagpur U.E.I. & G.B., Aurangab U.E.I. & G.B., Kolhapur 	11 20 44 oad 18	353 9 57 2 3	68 8 1 2 10		
5. U.E.I. & G.D.,			Di micelly H		

Work done by Special Employment Exchange for Physically Ha persons, Bombay during the month of February 1973.

101301107 =					
Category	Registration	Vacancies notified	Placements obtained		
 Blind Deaf and Dumb Orthopaedically Handicap 	. 6 . 3 - 30	 3 7	 3 7		
ped. 4. Respiratory Disorder					
Total	39	10	10		

Work done by the Professional and Executive Office during th February 1973.

- No. of X—is on the Live Register at the end of the previous 1. month.
- No. of X—is received during the month
- No. of candidates submitted during the month against-(i) Notified vacancies (secondary)
 - (ii) Central Employment Exchange vacancies (iii) Advertised vacancies

m didates alread during the month

traditional community of the measure regard

Youth Employment Service:

- I. Individual Programme at Employment Exchanges.—(1) During the month of February 1973 in all 1,507 applicants received individual information, of these 1,127 were applicants, 216 were students and 164 were parents and guardians.
- (2) In all 21 postal inquiries in occupational information were received during the month.
- (3) Out of the 622 applicants who received individual guidance 606 were fresh candidates and 16 were review cases.
 - (4) 3,036 applicants were given guidance at the time of registration.
- II. Group programme at Employment Exchanges.—(5) 181 group discussion were conducted during the month of February 1973.
 - (6) 2,119 applicants attended these group discussions.
- III. Programme outside the Employment Exchanges.—(7) During the month 4 Career talks were delivered in schools, one visit was paid by employment officer to school in connection with distribution or utilisation of Career Pamphlets, posters etc.
- (8) 34 visits were paid by Employment Officers to employers and heads of training institutions in connection with collection of information on placements.
- IV. Placement/Admission Activities.—(9) During the month 1,234 applications were forwarded to various training Centres for apprenticeship training.
 - (10) 51 applicants were actually placed in training.
- (11) Placement of 14 guided applicants were received during the month of February 1973.

TEXTILE EMPLOYMENT (DECASUALISATION) SCHEME

During the month of March 1973, the Decasualisation Scheme Bombay registered 3435 workers, Demands for 3425 workers were received from the mills. 5231 submissions were made against these demands. Placements of 2009 workers were obtained against these submissions.

Similarly during March 1973 the Decasualisation Scheme, Sholapur registered 84 workers. Domands for 106 workers were received from the mills. 150

ing the

f Live ister

74 ' 76

85 88 09

capped

of Live gister

248 36 299

4 587

h of

890

277

94 254 110

2

Appreciation of Statistics (Bombay)

- Registrations.—3435 workers were registered under the Erensum Schome as against 2582 in February 1973.
- Demands Notified.—3425 vacancies were notified to the Sectional National against 3458 in February 1973.
- Submissions.—5231 submissions were made by the Decasualisation 802 as against 4372 in February 1973
- Placements.—2009 workers were employed by the mills as against 100 February 1973.
- Live-Register.—1873 workers were on the Live-Register at the and 55M 1973.

Appreciation of Statistics rendered (Sholapur)

- Registrations.—84 workers were registered under the Decemilisation 38 as against 89 in February 1973.
- Demands Notified.—106 vacancies were notified to the Scheme as an 122 in February 1973.
- Submissions.—150 Submissions were made to the mills as anging 27 February 1973.
- Placements.—119 workers were employed by the mills as against 2 February 1973.
- Live Register.—794 workers were on Live Register at the end of March !!

Labour Literature

ARTICLES OF LABOUR INTEREST

Reorganisation of our Trade Union Movement by S. W. Dhabe, Workers ation, Nagpur, January 1973, page 1.

Trade Unions in Maharashtra by Dr. V. G. Mhetras, Workers Education our, January 1973, page 6.

Workers Education in Japan by Vijendra Kabra, Workers Education, our, January 1973, page 21.

Labour Research in India by J. N. Sharma, Workers Education, Nagpur, ary 1973, page 36.

Trade Unions in U.S.S.R. by G. D. Sane, Workers Education, Nagpur, ary 1973, page 60.

Natural Justice in Domestic Enquiry by Shri B. Basavaiah, Assistant our Commissioner, Mysore, Labour General, Bangalore, Vol. VII, No. 1, pary 1973, page 3.

A Better Environment for the Worker by Erik Bolinder and Gideon nardsson, Shri Lanka Labour Gazette, Ceylon, Vol. 24, No. 2, February page 75.

On French Leave by Ramendra Chandra Ganguli, Finance and Comce, Calcutta, Vol. XVI, Part II, February 1973, page 71.

Lessons in Trade Unionism-1 by S. R. Mohandas, Labour Chronicle, about 1973, page 4.

Worker's Education—A New Approach by S. L. Passey, The Indian ker, New Delhi, Vol. XXI, No. 27, April 2, 1973, page 3.

Statistics

EMPLOYMENT THROUGH EMPLOYMENT EXCHANGES

(Maharashtra)

				marasutra)			
Year and Month		Number of applicants on Live Registers at the end of the month/year	Registra- tion	§ Pincements	Number of Employers who used the exchanges	Vacancies notified	Vacancies outstanding at the end of month/year
1		2	3	4	. 5	6	7
_						: •	
1964	• •	2,58,676	3,68,711	72,583	<u> </u>	1,36,667	24,078
1965	••	2,76,852	4,04,490	75,301		1,42,716	23,654
1966	• •	2,82,826	3,96,688	71,336	,	1 32,680	18,208
1967	. !	2,86,676	4,05,063	40,634	· · · · ·	76,018	14,103
1968		2,94,711	4,12,803	39,704	, ,	80,487	18,367
1949		3,00,133	3,92,540	42,104	• • • •	 86,450	23,954
1970		3,28,313	4,02,039	38,662		87,221	27,193
1971		4,29,578	4,75,360	44,184	; • • • •	85 , 253	22,672
1972—	ļ	ļ		<u> </u>	· ·		
March		4,38,035	20,214	3,284	1,331	5,318	22,452
April	1	4 34.177	33,413	3,251	1,531	60,808	22,661
Mny	• • •	4,45,532	29, 723	2,994	1,494		24,400
June	• •	4,62,799	35,774	2,798	1.362	7,476	24,691
July	!	4,91,627	41,399	3,353	1,400	6,397	23,946
August		5,18,093	37,117	2,651	1,406	. 7,149	24,803
September	'	5,39,879	32,398	3,213	Į.	7,268	25,137
October	• •	5,57,729	30,533	2,931	1,445	6,869	25,966 25,966
November	• .	5,75,690	28,735	3,596	1,410	7,532	25, ⁹⁰⁰ 26,796
December	• • ?	5,97,650	33,561	2,932	1,243	7,351	26,730 26,249
1973	,	i : !	, ,	: :	1,280	6.007	20,247
January	; 1	6,18,540	32,651	3			
February		29,065	27,635	3,056	1,413	7,016	•26,249
		· · · · · · · · · · · · · · · · · · ·	~ 7,033	3,117	1,330	6,321	26,619

St

Y

197 —-

197

EMPLOYMENT THROUGH (DECASUALISATION) SCHEME

Statement Showing the numbers of workers registered, Demand, submitted and placed gether with the Live Register

	getner with the 1	Tive Kegister									
	Year Mon	iths	Registra- tions	Demands	Sub- missions	Place- ments	Live Regist				
Vacancies	1971—		35,109	34,649	40,652	20,455	23,678				
at the end of	1972—										
month/year	January	• •	2,587	2,108	2,817	716	2,76				
7	February	••	3,359	4,736	5,831	1,759	1,25				
4	March	••	3,980	3,781	5,495	2,443	1,22				
24,078	April	••	2,760	2,604	3,561	1,601	1,60				
23,654	May	• •	4,121	4,726	5,655	3,560	62				
18,208	June	• •	2,246	2,021	2,718	2,464	81				
	July	• •	1,999	1,980	2,040	1,097	1,00				
14,103	August	(Bombay) (Sholapur)	1,982	1,324 30	1,909 180	1,087 5)	1,45 63				
23,954	September	(Bombay) (Sholapur)	1,978 55	1,458 19	1,800 35	672 15	1,71 66				
27,193	October	(Bombay) (Sholapur)	1,750 40	1,009 26	1,408 51	613 19	1,95 66				
22,672	November	(Bombay) (Sholapur)	2,811 72	1,771 85	2,597 181	690 19	2,44 52				
22,452	December	(Bombay) (Sholapur)	2,296 188	1,321 55	1,927 83	849 83	2,42 83				
22,661 24,400	1972—Grand Total	(Bombay)	31,869	28,839	37,758	17,551	19,26				
24,691	Grand Total	(Sholapur)	424	215	530	195	3,32				
23,946	Grand Total Bomb	pay and	32,293	29,054	38,288	17,746	22,58				
24,80 ³ 25,137	1973—-	Sholapur.				•					
25,137 25,966				. 174	1 000	754	3,43				
26,796	January	(Bombay) (Sholapur)	2,400 75	1,174 20	1,899 11	9	87				
26,249	February	(Bombay) (Sholapur)	2,582	3,458 122	4,372 270	1,104 22	2,35 95				
26,249	March	(Bombay) (Sholapur)	3,435		5,231 150	2,009 119	1,87 79				
/ • 0											

26,619

Seri	al Industry	Name of the	Matter in dispute	Date when	work stoppage	Maxim workers	um No. of		nandays st	Par ti
No.	•	Concern and Locality	Matter in dispute	Began	Ended	Directly	In- directly	During the month	Till the close of month	Result
		3	4	5	6	7	8	9	10	11
		(1) Workstoppages in the	oncerns covered under Ind Productiv	ustrial Disputes e Sector	Act or Bombay	Industrial	Relations	Act in the		
1	Manufacturing Dhoti.	g Ichalk aranji (Kolhap ur) Messrs. Dattatraya Dnyandeo Budave (Pvt.).	Demand for reinstate-	25th December 1972.	20th January 1973.	36		648	864	Unsuccessful.
2	Cloth	Dombivll (Thana)— Padma Textile (K. D. Agarwal Powerloom Shed (Pvt.).	Retrenchment Demand for reinstate- ment of retrenched workers.	30th December 1972.	th J ^a nuary 1973.	60		300	360	Inet.
3	Powerloom	Madhavnagar (Sangli)— 8 Powerloom Factories (Pvt.).	IVages— Demand for wages as per Minimum Wage Act.	7th December 1972.	5th January 1973	94		350	2,124	Unsuccessful.
4	Cotton Textile	Bombay— The Shriniwas Cotton Mills Ltd., (Pvt.).	Personnel— Demand to work one more machine and to make workers permanent.	2nd January 1973.	2nd January 1973.	14		9	9	Unsuccessful.
5		Bombay— The Shriniwas Cotton Mills Ltd., (Pvt.).	Do	5th January 1973.	5th January 1973.	14]	11	11	Do.
6 1		Bombay— V. M. Dyeing and Printing Mills (Pvt.).	Wages— Demand for increase in Wages.	6th January 1973.	9th January 1973.	26		78	78	Unsuccessful.
7	[]		L. H. & W.— Demand to give holiday on 1 day to all the workers.	9th January 1973.	31st January 1973.	75	••	1,500	1,500	Unsuccessful.
8	Art Silk	Bombay— Anant Silk Industries (Pvt.)	Personnel— Demand for reinstatement of a discharged worker.	1st July 1972 (3-30 p.m.).	4th July 1972.	27	. 3	120	4,815	Unsuccessful.

9	Textile Pro- cessing	Bombay— Ajay Textiles and 7 other concerns (Pvt.).	Wages— Demand for increase in Wages.	November 13th 1972	14th January, 1973	880	•••	8,268	36,986	Unsuccessful.
10	Rope and Tape Machine	Bombay Tody and Co. (Pvt.)	Personnel— Protect against for issuin notices to 5 workers for alleged misconduct.	22nd December 1972		384		10,368	13,440	Cond.
11	Hosiery Goods	bay— William Industries (Pvt.)	Wages— Demand for increase in D.A. etc.	12th December 1972	3rd January 1973	162	• •	486	3,240	Unsuccessful.
12	Packin cases	Bombay— Maharashtra Wood Works (Pyt.).	Personnel Demand for reinstate- ment of a suspended worker.			11		11	11	Contd.
13	Wood Working	Bomba)—— Gita Indust (Pvt).	Retrenchment— Protest against retrenchment	1st January 1973	••	12		312	312	Contd.
14	Paper Conversion and Baking Industry.		Personnel— Demand for reinstatement of suspended workers.		25th January 1973	81	11	1,932	2,208	Unsuccessful.
15	Paper Bag	Bombay— Messrs. Jechand Jusraj Vora (Pvt).	Wages- Demand for increase in Wages.	16th January 1973	30th January 1973	30		353	353	Indefinite.
16	Corrugating Boxes	Bombay— Master Packaging Ser- vice (Pvt).	Retrenchment— Protest against retrenchment.	1st January 1973	7th a uary 1973	61	••	335	335	Unsuccessful,
17	P.V.C.leather Cloth.	Bombay- LeatherCloth Processer and Printers (Pvt).	Wages— Demand for Compensation for increased Workload.		9th January 1973	128	••	128	128	Unsuccessful.
18	Rubber goods	Thana & Pombay Akron Rubber Industries (Pvt).	Retrenchment— Demand for reinstatement of a retrenched Worker.	1973	11th January 1973 .	60	••	60	60	Unsuccessful.
19 	Chemicals		Personnel— Protest against lay-off	4th January 1973	••	21	••	476	476	Contd.
20	Hand knitting Machine and Plastic works.	Thana— Simac Group (India) Pvt. Ltd., (Pvt).	Personnel— Protest against lay-off and retrenchment.	:	1973	97		582	5,1	Unsuccessful.



DISPUTES IN PROGRESS IN MAHARASHTRA STATE IN THE STATE SPHERE FOR THE MONTH OF JANUARY 1973—contd.

eria.	l Industry	Name of the	Matter in disputer	Date when w	ork Hoppages		m No. of saffected	No. of	mandays it	
No.	industry	Concern and Locality	Matter in disputes	Began	Ended	Directly	In- directly	During the month	Till the close of the	Result
	2	_ 3	4	5	6	7	8	9	month 10	11
21	Lead and Zinl Oxides	Bombay— Kamani Metallic Oxides Pvt. Ltd., (Pvt).	If ages Demand for Wage Scale and classification etc.	29th January 1973		66		198	193	Contd.
22	Pharmaceutical,	Rombay and Thomp— Duphar Interfran Ltd. (Pvt.).	Retrenchment— Profest against pro- posed retrenchment of workers			450		9,292	12,667	Contd.
23	Pbarmaceutical.	Bombay— Johnson and Johnson Ltd. (Pvt).	Woges— Demand for lampsum payment towards loss ofincentiveconsequent upon alleged change etc.	·	2nd January 1973	314	30	688	728?	Indefinite.
2.4 P	harmaceutical	Bombay— Pharmaceutical Capsules Laboratories (Pvt).	Wages — Demand for increase in wages and D.A.	14th November 1972	14th January 1973	275		3,300	14,575	Successful,
25	Ceramic	Bombay— Eastern Ceramics Ltd., (Pvt).	Bonus—Demand for 20%bonus etc.	17th January 1973	••	287	• •	3,771	3,731	Contd.
26 F	fabrication	Thana and Bombay— Bombay Metal and I Alloys Mfg. Co. Pvt. Ltd., and its sister concern (Pvt.)	Wages— Demandfor higher D.A and bonus.	10th June 1972		380	229	14,924	1,11,284	Contd.
	and Engineers	Poona— Jabie ch Engg. Works (Pvt).	Personnel— Demand for reinstate- ment of a terminated worker.	2nd January 1973	9th January 1973	35		245	245 ·.	Successful.
28 S	teel Porgiry	Bombay— The Malleable Iron and Steel (Castings Co.)	Wages	27th January 1973	27th January 1973	1,100	114	1,214	1,214	Unsuccess ful.

		Steel (Castings Co.) Pvt. Ltd. (Pvt.)	Demand for revision of D.A. and other benefit	1973	1973	1,100	114	1,214	1,214	Unsuccess ful.
	·	,					I	6 - 4 J		$f = a \cdot \cdot \cdot \cdot \cdot \cdot \cdot \int_{a}^{b} f$
29	Steel forgings Parts.	Bhosari, (Poona)— Patheja Foreigns and Auto Parts Mig. (P).	Wages Demand for arrears of wages etc.	12th December 1972	6th January 1973	72		432	1,620	Unsuccessful.
30	Foundry	Ltd., (Pvt). Poona— R. S. Industries Pvt.)	Personel— Protest against the ter- mination of a worker.	2nd January 1973	9th January 1973	38		275	275	Successful.
31	Fabrication	Bombay— Mukand Engineering Works (Pvt.)	Others— Protest against the removing of machinery.	23rd Nov- ember 1972.		40		1,080	2,400	Contd.
32	Ammunition Puckages.	Poona— Hindustan Metal Pressing Works (Pvt.)	Wages— Demand for increase in wages etc.	19th Dec- ember 1972.	2nd January 1973.	25	46	142	923	Unsuccessful.
33	M. S. Bars	Bhor (Dist-Poona)— Jolly Torsteel Pvt. Ltd. (Pvt).	Retrenchment— Demand for reinstate- ment of reprenched workers.	17th Nov- ember 1972	20th January 1973.	95	••	1,140	4,750	Compromise.
34	M. S. Bars	Bhor (Dist. Poona)— Jolly Torsteel Pvt. Ltd., (Pvt.).	L. & H. W.— Protest against change of working hours of a fireman.	19th January 1973.	19th January 1973.	95	••	95	95	Unsuccessful.
35	Aluminium utensils and cassing.	Bombay— Eastern Smelling and Rolling Mills, (Pvt.).	Bonus— Demund for bonus etc.	23rd August 1972.	• • • •	87	9	1,775	10,106	Contd.
36	Aluminium Fabrications	Thana— Alumelight Pvt. Ltd., (Pvt):	Bonus— Demand for Bonus.	12th January 1973.	••••	20	••	320	320	Contd.
37	Stoves	Hadapsar (Poona)— Tarkar Products, (Pvt.)	Wages— Protest against delay in settling the demands reg. wage scale D.A. etc.	mber 1972.	8th January 1973.	20	••	130	140	Indefinite.
38	Brass Utensils	Bombay— Lakhi Trading Co.(Pvt and its sister concern (Pvt).	 Personnel Demand for withdrawal			197		3,940	3,940	Contd.
39	Hydraulic Valves	Nasik— Indian Valve Pvt. Ltd. (Pvt.).	Personnel— Demand for reinstatement of terminated		11th January 1973.	39	•••	333	372	Unsuccessful.
	-		employee.	<u> </u>			!	<u> </u>	1	

LABOUR GAZETTE—MAY 1973

1391



INDUSTRIAL DISPUTES IN PROGRESS IN MAHARASHTRA STATE IN THE STATE SPHERE FOR THE MONTH OF JANUARY 1973—contd.

Seria	I Industry	Name of the	Matter in disputes	Date when W	ork-Stoppages	Maximus worker	m No. of a affected		nandays est	
No.		Concern and Locality		Began	Ended	Diretly	In- directly	During the month	Till the close the month	Result
1	2	3	4	5	6	7	8	9	10	11
40	Mach. Work- shop.	; Bombay Kamlesh Engineering Works and its sister concern, (Pvt.)	Personnel— Demand for reinstate- ment of suspended workers.	st December 1972.	12th January 1973.	46		394	1,590	Unsuccessful
41	Engineering	Bombay— Mirex Heat Transfer (Pvt). Ltd., (Pvt.)	Personnel Protest against suspen- sion of 2 workers.	16th December 1972.	• • • • • • • • • • • • • • • • • • • •	44		1,188	1,760	Contd.
42	Cranes	<i>Bombay</i> ⊆ - Bardai (Pvt. Ltd., (Pvt.)	Retrenchment Demand for reinstate- ment of retrenched Workers.	15th July 1972		56		1,512	0,632	Contd,
43	Dimand tools	Bombayees, Bhukhanvala and Sons (Pvt.)	Wages Demand for increase in pay scales etc.	31st December 1972.	17th January 1973	34		578	612	Successful.
44	Oil Engines. Pumps	Uchagaon (Kolhapur)—; Ghatge Patil Industries Pvt. Ltd., (Pvt.)	Wages- Demand for implemen- tation of the Award	13th January 1973.	Contd.	1,005	72	18672	18672	Contd.
45	Chemical equipment	Bombay— Chemco Engineering Corporation (Pvt.)	Personnel— Protest against dismiss of one worker.	22nd Decem- ber 1972	2nd January 1973.	13		26	130	Unsuccessful.
46 E	lectric Motors	Bombay— Moon Winding Works (Pvt.)	Personnel— Demand for reinstatement of a terminated worker.	18th October 1972.		28	••	729	2,511	Contd.
47 S	pare parts of Diesel Engine		Personel— Protest against suspen-	5th January 1973.	10th January 1973.	100		500	500	Successful.

1972.

1973.

1973.

1973

1973.

31st January

25th January

27th January

2nd January

Personnel—

workers.

Personnel—

kers.

Wages-

Bonus-

Demand for reinstate-

ment of terminated

Protest against charge-

sheet issued to 4 wor-

Demand for increase in

Demand for bonus for

Demand for reinstate-

ment of retrenched

wages bonus etc.

the year 1971-72

Retrenchment-

workers.

10th December 23rd January

1973.

1973.

31st January

29th January

20th January

1973.

21

430

17

75

23

. .

12

399

430

174

150

391

798

430

174

150

391

Unsuccessful. Unsuccessful. Unsuccessful.

Indefinite.

Contd.

LABOUR GAZETTE—MAY 1973

Brake and

Engineering.

Aerated water

Handloom

Service.

Dhoti

liquid.

56

57

58

59

60

Bombay-

Poona-

Nagpur-

Ltd. (Pvt.).

Sholanur-

(Pvt.)

Swastic Petrochem and

Auto Industries and 3

other companies (Pvt.).

Universal Drinks Pvt.

The Gentya l Handloom

Ichalkaranji (Kolhapur)

Laxmi Weaving factory,

Factory (Pvt.).

Mahindra Owen Ltd.



INDUSTRIAL DISPUTES IN PROGRESS IN MAHARASHTRA STATE IN THE STATE SPHERE FOR THE MONTH OF JANUARY 1973 -coald.

Seria)	Industry	Name of the Concern	Motton in diameter	Date when wo	ork stoppage	Maximus workers i	n No. of nvolved	No. of r	nan days	
No.		and Locality	Matter in disputes	Began	Ended	Directly	In- directly	During the month	Till the closs of the	Result
1	2	3	4	5	6	7	8	9	10 month	11
61	Flash Doors	Poona - Ashok Flash Doors, (Pvt.)	Bonus - Demand for immediate payment of bonus.					65	65	Unsuccessful.
62	Tiles .	Ambernath (dist. Thana M. L. Shah & Co., (Pyt	Wages - Demand for increase in wages, etc.	20th January 1973.	21st January 1973,	53		106	106	Unsuccessful.
63	Irons Bars	Poona—- Jolly Steel Industries. (Pvt.)	Wages Demand for overtime allowance.	19th January 1973.	19th January 1973.	97		97	97	Successful.
64	Chromium Plating and moulding.	Bhosari (Dist. Poona).— Subodh Chrome Plast, (Pvt.).	Dist. Poona) Retrenchment Protest againstretrenchment of 15 workers.			12		132	132	Contd.
	Agricultural Equipment.	Sholapur Messrs Laxmi Metal Works, (Pvt.)	Wages - Demand for increase in wages.	3rd January 1973,	9th January 1973,	16		96	96	Unsuccessful.
66	Carbon Paper	Thana— Kores (India) Ltd., (Pvt.)	Wages— Demand for wages cales D. A. etc.	23rd January 1973.	23rd January 1973.	736		736	736	Unsuccessful.
	Soot Girni	Garkhed (Aarangabad) Aurangabad dist Kapus Utpadak Sahakarisoot Girni (Pvt.).	Wages— Demand for compensation for the period of lay-off and for paying minimum Rs. 110.	20th January 1973.	22nd January 1973.	40		120	120	Indefinite.

1395

71	Construction	Kor dl (Nagpur)— Messrs V. M. Jog and Co. (Pvt.).	Personnel— Protest against terminution of some workers.	4th January 1973	12th Junuary 1973	40		320	320	Compromise
72	Do	Do.	Retrenchment— Protest against termi- nation of 11 workers	20th January 1973	••••	75		750	750	Contd.
73	Commerce	Bombay SM. Gas Servce, (Pvt.).	Personnel—- Demand for rein- statement of termi- nated workers.	1st January 1973	7th January 1973	20	1	147	147	Compromise
74	Hote.	Bombay Caesars Palace (Pvt.).	Wages— Demand for revision of wages, Dearness Allowances etc.	9th December 1972		76	••	2,025	3,496	Contd.
75	Do	Bombay— Hotel Palace Ajanta (Pvt.).	Wages— Demand for Dear- ness Allowances.	23rd Decem- ber 1972		95	• •	2,565	3,325	Contd.
76	Commerce	Bombay— Mayur Barrels Supplying Co. and its sister concern (Pvt.).	ment of terminated	9th January 1973		15		300	300	Contd.
77	Tailor · ·	Bombay— Sequiera Tailoring Shop (Pvt.).	Bonus— Demand for 8:33 per cent bonus.	25th October 1972	• • • • • • • • • • • • • • • • • • • •	60		1,620	5,100	Contd.
78	Do.	Bombay— Keshavrao Tailors (Pvt.).	Do.	3rd Novem- 1972		22		594	1,694	Contd.
79	Do. ··	<i>Bombay</i> — Kank Tailors, (Pvt.).	Do.	1st November 1972		35		945	2,765	Contd.
80	Do.	Bombay— Siddharth Tailors (Pvt.).	Do.	3rd November 1972		25	••	675	1,925	Contd.

CONSUMER PRICE INDEX NUMBERS FOR LOW-PAID EMPLO DIFFERENT MOFUSSIL CENTRES IN THE ANDHRA AND M STATES FOR THE MONTHS OF FEBRUARY 1973 AND MARCH

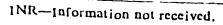
(Base: Year ended June 1936=100).

	Visakha	patnam	El	uru	Cudo	Tr	
Groups	Feb. 1972	Mar. 1972	Feb 1972	Mar. 1972	Feb. 1972	Mar. 1972	Fe 19
	INR	INR	INR	INR	INR	INR	INE
Food	•		!		1		
Fuel and Lighting .							1
Clothing .	.}				1		ļ
House-rent .	.}]]					
Miscellaneous .		! !					!
Consumer Price Index Number.	c						

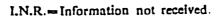
Groups			Mad	urai	Coir	nbatore	Ko
Groups		1	Feb. 1972	Mar. 1972	Fcb. 1972	Mar. 1972	Feb. 1972
Food			INR	INR	INR	INR	INR
Fuel and Lighting .				! !			
Clothing		}					
House-rent	•			:			
Miscellancous .				i			
Consumer Price Index N	Number						

DEARNESS ALLOWANCE FOR BOMBAY, SHOLAPUR, JALGAON, NAND NANDED PAYABLE AS PER CONSUMER PRICE INDEX NUMBER FOR WORKING CLASS

Centre		Februar	ry 1972	March 197				
		Number of working days	Dearness allowance	Number of working days	Dearn			
Bombay Sholapur	• •	24	210.30	26	2			
	• •	• • • • •	• • • •		ł			
Jalgaon Nagpur	• •	24	184 · 45	26	2			
Nanded	• •		••••	••••	1			
			• • • •	••••	l			



Division				1	вомвач							POC)NA 		
District	Tha	ına	Kola	aba	Ratnagiri	Nas	ik	Dhulia	Jal- gaon	Ahmed	inagar ————	Poona	Sangli	Sholapur	Kolhapur
VIllage	alyan .	Palghar	AJibag	Mahad	Ratnagiri	Nasik	Male- gaon	Nan- durbar	Jalaon	Shev- gaon	Shriram- pur	Poona	Miraj	Shola- pur	Ichal- karnaji
Normal Working Hours.		(8)	(8)				(8)		(8)	(8)					
Type of Labour Skilled Labour—	1.N.R.	Rs.P.	Rs. P.	I.N.R.	I.N.R.	I.N.R.	Rs. P.	I.N.R.	Rs. P.	Rg. P	LN.R.	I.N.R.	I.N.R.	I.N.R.	I.N.R.
(a) Carpenters		8.00	9.00				6.00		5 · 00	6.00					
(b) Blacksmiths		8.00	10.00				6.00		4.00	6.00					
(c) Mochies Coblers.		3.00					6.00		3.00	6.00					
Field Labour-	1														
(a) Men		2.75	4.00			l	2.50		4.00	3.00				}	
(b) Women .		2.50	3.00			}	2.00		3.00	1.75					
(c) Children .		1.50	3.00			j	1.00		3.00	1 - 50	(į
Other Agriculture	ıl														
(a) Men .		2.75	2.50			1			3.00	3.00					
(b) Women .		2.50	2.00						2.00	2.00					
(c) Children .		1.50	2.00			1			!	1.75					
IIcrdsmen—		}													
(a) Men			3.50				2.50		3.00	4.00	j			}	
(b) Women			2.25				2.00		2.00	3.00					
(c) Children			2.75				1.00		2.00	2.00					







STATEMENT OF AGRICULTURAL WAGES IN URBAN AREAS DURING FEBRUARY 1973—contd.

Division		A1	URANC	GABAD		NAGPUR										
District	Auran- gabad	Par- bhani	Bhir	Nan- ded	Osman- abad	Bul- dhana	Akoln	Amra- vati	Ycot- mal	Wardha	Nagpur	Bhan- dara	Chand	гариг		
Village	Auran- gabad	Hin- goli	Momi nabad	Nan- ded	Bembli	Shc- gaon	Man- grulpir	Amra- vatj	Dieras	Wardha	Narkhed	Gondia	Warora	Desai- gunj		
Normal Working Hours		(8)						(8)		(8)	(7)	(8)	(8)	(8)		
Type of Labour	I.N.R.	Rs. P,	I.N.R.	I.N.R.	I.N.R.	I.N.R.	J.N.R.	Rs. P.	I.N.R.	Rs. P.	Rs. P.	Rs. P.	Rs. P.	Rs. P.		
Skilled Labour—																
(a) Carpenters	-	5.00						6. 50		9.00	10.00	5.00	7.00	7.00		
(b) Blacksmiths		7.00				j		6. 50		8.00	7 · 00	5 · 00	7.00	5.00		
(c) Mochies(Cobblers)		3 · 50		į		i		6. 50		7.00	5 00	00	3 · 50	4.00		
Field Labour—								!		:	(7)					
(a) Men	:	2.50						2.75]	4.00	4.00	 1 · 75	3.00	3.00		
(b) Women	1	1 · 25		1		i		2.75		2.00	1.50	1 · 25	1 · 50	2.00		
(c) Children	1	.50			•			1.75		1 · 50		0.75	1 · 50	}		
Other Agricultural Labour—					,		,			. 50	(8)	0 73	1.30	1.00		
(a) Men	7	··00						2.75	ł	3 · 50	5 · 50	2.00	3.00			
(b) Women	1	.50	}				}	2.25	}	2.00	2.00	1.25				
(c) Children	1	.50						1.25	İ	1.50			1.50	• • •		
Herdsmen—	İ				1			1-2,		1.20	2.00	0 · 75	1 · 50	••		
(a) Men	3	.00			1			2.75	, :		2.50	1.50	2.00			
(b) Women		\				1		2.50)	1.50	1	3.00	3.00		
(c) Children					274 Y 1 1 1 1 1 1 1 1 1 1 1 1 1 1 1 1 1 1		İ	1.25		=	1.00		1 · 50 1 · 50	1·50 1·00		

I.N.R.-Information not received.

Division	BOMBAY											POONA								
District	Thana		Thana		Kola- ba	Ratna- giri	Na	ısik		Dhulia	·		Jalgaon		A	hmednag:	ır 	Poona	Sata	ıra
Village	Tana- shi	Dolk- hamb	Man- gaon	Masure	Lasal- gaon	Pim- pal- gaon	Taloda	Pim- pal ner	Kapadne	Wagholi	Rot-	China- wal	Rashin	Deolali	Kalsai khurd	Jun- nar	Kel- ghar	Budh		
Normal Working Hours.		 	ı		! !	:	(8)		(8)			(8)			<u> </u> 					
Type of Labour	I·N.R.	N.N.R.	I.N.R.	I.N.R.	I.N.R.	I.N.R.	Rs. P.	I.N.R.	Rs. P.	I.N.R.	I.N.R. -	Rs. P.	I.N.R.	I.N.R.	I.N.R.	I.N.R.	1.N.R.	I.N.K		
Skilled Labour-	\ \					 - -	1		ì		}	!	!							
(a) Carpenters					<u> </u>	!	6.00	<u> </u>	6.00			6.00								
(b) Blacksmiths	\cdot	1	1		1		6.00		5.00	:		6.00	! :							
(c) Mochies (Cobl	Ь						6.00	† †	5.00		!	6.00	. !							
Field Labour—	1					1	• •	•			ļ	!		İ						
(a) Men						;	2.50	1	3.00		1	3.00	1	ł						
(b) Women			:			1	2.00		2.50	i '	j	1 · 50)			Ì				
(c) Children	\cdot		1			1	1 · 50		2.00			1.00					}			
Other Agricultural Labour—		. Is		-			,			 										
(a) Men		١,					2.50		3.00		1	3.00					ŀ			
(b) Women				1			2.00		2.50			2.00								
(c) Children		·					1.50		2.00			1.00		1	1					
Herdsmen-					1			1	!	İ					į					
(a) Men	•	1	!				2.50			}				j]				
(b) Women							2.00										!	j i		
(c) Children	.	j	i				1.50													
		 		<u></u>	1		1	1				<u> </u>	ļ	<u></u>			<u> </u>			

STATEMENT OF AGRICULTURAL WAGES IN RURAL AREAS DURING FEBRUARY 1973-contd.

Division	POONA						AUR	ANG	ABAD		NAGPUR								
District	s	angli	Sholapur	Koll	hapur	Auran	Par- bhani	Bhir		Os ma- nabad		Akola	Yeot- mal	War- dha	Nag- pur	Bhan- dara	Amra- vat i	Chan	drapur
Village	Jath	Atpadi	Hajapur	Gar- goti	Kadoli	Phul-	Pingali	Amal- neir	Loha	Latur	Mera Bk.	Akoli	Babul-	Seloo	Fetri	Sakoli	Khala- pur	Mul	Brat- ma- puri
Normal Working Hours.		(8)	(8)			!						(8)		(8)	(8)	(8)	(8)	i	(8)
	I.N.R.	Rs. P.	Rs. P.	LN.R.	I.N.R.	z Z	1.N.R.	Z. 7.	I.N.R.	LN.R.	LN.R.	Rs. P.	1.N.R.	Rs. P.	Rs. P.	Rs. P.	Rs. P.	I. N.R.	Rs. P
Skilled Labour -	1	:				-	!	-	!								!		1
(a) Carpenters		6.00	6.00	!	i	1		:				1.00		7 · 00	6.00	5.00	6.00	ı	5.00
(b) Blacksmiths !	!	5.00	5.00	! !		-	,		4			3 · 00		5.00	6 · 00	4 - 00	6.00	1	
(c) Mochies (Cobblers.)	i		1 · 00		1				,			3.00		3 · 00	6 · 00	4.00	6.00	}	
Field Lanour —							1	!		,		1			(10)	:	i I	i) }
(a) Men			2.50	1	! !		i I			•	1	2.00	,	3.00	3 · 00	2 · 50	2.75	, ,	3.00
(b) Women			1 · 00							1	1	1 - 00	1	,	2.00	1 · 50	2.00		2.00
(c) Children	1	!	0.75				t	-	i	ţ			i	1.00	1 - 25	 1·00	1.50	i	1.50
ther Agricult ral Labour—						į	į		į	į			l į	1	(8)				. 30
(a) Men		2 · 50	2.50	Ì						Ì			İ	3.00	2.50	2.50	2.50		1 2.50
(b) Women	2	2.00	1.25			Ì			1					1.00	1 · 50	1.50	2.00		2.50
c) Children			0 · 75	}	Ì			Ì				••		1.00	1.00				2.00
Herdsmen—	Ì				ļ]	}	1.00	1.00	1.00	1 · 25		1.00
(a) Men	2	2 · 50	2.50									2.00		2.00	3.00	2.00	2.50		
(b) Women	. \:	2.00	2.00		'		ļ	'		ļ					1.50	1.50	2.00	1	••
(c) Children		\	1.00								1			. 1	1.25	1.00	1.25	Ì	

INR = Information not receive

LABOUR GAZETTE—MAY 1973 ERRATA TO LABOUR GAZETTE—MARCH 1973

Page No.	Line/Entry/Item	Column/ Paragraph	Incorrect	Correct
1050	Table 3rd Item	• • • •	14.83	14.38
1051	Table 2nd Item	• • • •	13.58	10.58
1051	Table 2nd Item	• • • •	15.73	12.73
1090	Table 4th Item	• • • •	3.50	3.00
1090	Table Women 4th Item	• • • •	2.75	2·25
1091	Table 1st Line, 12th Item	•••	7	8
1081	Table Item 4	•••	duly	duty
1081	Table Item 3		Kank Tailors	Kant Tailors
1083	Table Item 5	••••	31st	1st
1086	Table Item 4		L & W	L. & H. W.
1087	Table Item 4		disbusement	disbursement

LABOUR GAZETTE- MAY 1973 ERRATA TO LABOUR GAZETTE—APRIL 1973

1							
Page No.	Line/Entry/Item		Column/Para- graph		Incorrect		Ċ
1	2		3		4		· ·· ·
1182	Last footnote		line 2		buffelows	<i>:</i> .	bum
1183	Other Spices		column 8		289		288
1183	(g) Vegetables and fruits cabbage.		column 8		295	• •	185
1183	Bhendi		Do.		• • • •		295
1195	Sub-group I-A (g) index		column 7	••	• • • •		130
1240	Table (b)		column 7 1st	linc	44	-	440
1243	5th Line		2nd paragraph		78 · 98		78•4
1243	6th Line		Do.		November 1972	<u>.</u>	Janu
1243	7th Line		2nd Paragraph		January 1973 Absenteeism	••	Abse
1243	Table Item 7		• • • •		January 1972		Dece
1243	Table Item 8		• • • •		December 1972		Janu
1243	Heading		••••		January 1972	• •	Janu
1271	Table Item 10 Serial No. 40	• •	••••		8,391	••	8,331

